

Ríck Hogaboam

Canyon County Clerk of the District Court Ex-Officio Auditor and Recorder



"Serving all of Canyon County in an efficient, accurate and friendly manner"

April 25, 2024

RE: Quarterly Budget Report: 2nd Quarter (Jan-Mar)

Board of County Commissioners:

Per Idaho Code 31-1611, enclosed is the Second Quarter Fiscal Year 2024 Budget Status Report. The statute reads:

31-1611. QUARTERLY STATEMENTS. On or before the last day of January, April, July and October in each fiscal year, the county budget officer shall submit to the board of county commissioners a statement showing the expenditures and liabilities against each separate budget appropriation incurred during the time elapsed of the budget period as nearly as practicable, together with the unexpended and unencumbered balance of each appropriation for each office, department, service, agency and institution. He shall set forth the receipts from taxation and from sources other than taxation for the same period and call to the attention of the board of county commissioners any and all facts indicating any possible deficit or excessive expenditure by any officer or employee that the board may take such action as may be deemed necessary and expedient to prevent such possible deficit or excessive expenditure from any appropriation provided for in the county budget.

This quarterly budget report is distinct from and complementary to the county treasurer's reports (Idaho Code 31-2112, 31-2113), which are monthly, quarterly, and annually, highlighting the collection and disbursement of moneys. The treasurer reports also highlight fund balances for the respective funds within the county. This quarterly budget report is a distinct statutorily required statement from the "county budget office" (clerk as ex-officio auditor) instead focused specifically on the moneys collected and spent relative to the respective budget appropriation for offices, departments, etc. The statutory intent is clear that this this "shall" be submitted by the deadlines specified: "On or before the last day of January, April, July, and October..." Idaho Statute allows for up to a month following the respective quarter to provide a report "as nearly as practicable" for the prior period. The intent of the statute is also clear in that this report shall inform you at quarterly intervals throughout the fiscal year so that you may take any action that you deem necessary.



Ríck Hogaboam

Canyon County Clerk of the District Court Ex-Officio Auditor and Recorder



"Serving all of Canyon County in an efficient, accurate and friendly manner"

Included is an unaudited report for the second quarter of the 2004 fiscal year, covering January to March. I would like to thank Sarah Winslow and Steve Onofrei for their hard work in helping prepare and refine this report. We will post these reports on the Canyon County website under the clerk/auditor page as quarterly reports.

I wish to highlight some significant items within the budget for your consideration:

- Revenues, overall, are trending slightly below 50%, but this is mostly due to the seasonality of how revenues will be collected within various funds.
- Salary and Benefits are reporting at 42.52%, as would be normally expected due to vacancies and the delay in hiring newly approved positions. These are realized savings from the first two quarters.
- The operational "B" budget is reporting a total usage of 26.93%. This should not be understood as realized savings as the budgeted items within the "B" budgets can hit sporadically throughout the year and could very well be expended disproportionately in the final half of the year or even the final quarter.
- Please keep in mind at that the total revenue budget does not cover the total expense budget, as approved, as the FY24 budget was balanced with the use of cash reserves from fund balances. Unspent budgeted expenses will reduce the use of cash reserves instead of add to fund balances.
- The sales tax inventory phase-out is state shared revenue apportioned out quarterly. The timing of the collection will give the appearance we will not collect revenues as budgeted, but our first quarter receipts exceeded the prior year slightly, and you approved in your budget a total collection of \$18.325M in state-shared sales tax revenues, to be apportioned out respectively as approved. We collected \$18,629,212 for FY2023. The budget was modestly less than the prior year's receipts, and we modestly exceeded the same period from the prior year. I'm cautiously optimistic that we will exceed the budgeted revenues by a modest amount, equaling or slightly exceeding last year's receipts.
- Development Services is trending more favorable year-to-date than their projections, in large part due to building permits.
- Fleet has already exceeded their budgeted revenues for the year.
- The County Fair has yet to realize much of their revenue due to the timing of the fair; however, their rental revenue on the building is trending favorably and already exceeds last year's total of \$65,978 and is on pace to exceed the current year's budget of \$125,004.



Ríck Hogaboam

Canyon County Clerk of the District Court Ex-Officio Auditor and Recorder



"Serving all of Canyon County in an efficient, accurate and friendly manner"

- The Recorder's Office revenue is below 50% but will catch up as the beer/wine licensing is seasonal.
- The Sheriff's Office generates significant revenue outside of property taxes, and they are trending favorably.

As for expenditures under the "A "budget of Salary and Benefits, the county is overall below, as is expected with vacancies.

As for the "B" budget of operational expenses, any trending below or above is likely due to seasonality and timing of procurement and operational peak seasons. Since this is my first quarterly report and first fiscal year, I would defer to respective EO's and DA's to provide you any needed additional explanation for expenditures that are cause for concern. The TORT fund may experience fluctuations based on expenditure needs. Budget amendments may be needed as we close the year, but I hope that the next third quarter report can help inform in anticipation of potential budget amendments, resolutions, or potential final quarter directives to ensure the county meets its obligations as prioritized by the BOCC.

In Humble Service,

Rick Hogaboam, MPA

Canyon County Clerk, Auditor, and Recorder

Attachments: 2024 CC Qrt 2 Report Summary

2024 CC Qrt 2 Report Detail





TOTAL BUDGETS	ACTUAL	BUDGET	BALANCE	% of BUDGET
REVENUES	\$63,529,287.30	\$153,363,430.82	\$89,834,143.52	41.42%
SALARY & BENEFITS ("A" BUDGET)	\$39,017,678.62	\$91,766,237.82	\$52,748,559.20	42.52%
EXPENSES ("B" BUDGET)	\$19,989,286.05	\$74,222,435.34	\$54,233,149.29	26.93%

REV	'ENUES			
BOARD OF COUNTY COMMISSIONERS	YTD RECEIVED	BUDGET	BALANCE	% RECEIVED
001 CURRENT EXPENSE	\$11,246,151.03	\$26,950,390.00	\$15,704,238.97	41.73%
001 DEVELOPMENT SERVICES	\$1,158,667.22	\$2,024,498.00	\$865,830.78	57.23%
001 INFORMATION TECHNOLOGY	\$7,557.61	\$10,600.00	\$3,042.39	71.30%
001 COUNTY FLEET	\$193,255.89	\$70,400.00	(\$122,855.89)	274.51%
102 WEED CONTROL	\$221,067.37	\$380,000.00	\$158,932.63	58.18%
105 HEALTH DISTRICT	\$1,464,979.30	\$2,370,000.00	\$905,020.70	61.81%
106 COUNTY FAIR	\$996,462.10	\$2,808,496.00	\$1,812,033.90	35.48%
108 PARKS AND RECREATION	\$1,003,083.20	\$2,011,640.00	\$1,008,556.80	49.86%
109 HISTORICAL SOCIETY	\$31,646.39	\$51,000.00	\$19,353.61	62.05%
111 TORT CLAIMS	\$939,567.81	\$1,520,000.00	\$580,432.19	61.81%
112 PEST CONTROL	\$204,517.01	\$341,555.00	\$137,037.99	59.88%
113 MELBA GOPHER	\$8,499.31	\$12,518.00	\$4,018.69	67.90%
114 COURT DEVICE	\$9,772.73	\$21,860.00	\$12,087.27	44.71%
117 COURT FACILITIES	\$42,490.64	\$80,000.00	\$37,509.36	53.11%
122 TREATMENT COURTS	\$197,919.31	\$444,169.60	\$246,250.29	44.56%
130 AMERICAN RESCUE PLAN ACT	\$5,213,355.17	\$38,106,840.00	\$32,893,484.83	13.68%
ENT ENTERPRISE FUNDS	\$3,731,338.52	\$8,492,840.00	\$4,761,501.48	43.94%
ASSESSOR	YTD RECEIVED	BUDGET	BALANCE	% RECEIVED
001 MOTOR VEHICLE	\$760,043.30	\$1,918,500.00	\$1,158,456.70	39.62%
103 REAPPRAISAL	\$2,270,309.20	\$3,660,996.00	\$1,390,686.80	62.01%
CLERK	YTD RECEIVED	BUDGET	BALANCE	% RECEIVED
001 AUDITOR	\$83,646.43	\$84,996.00	\$1,349.57	98.41%
001 RECORDER	\$510,433.10	\$1,126,100.00	\$615,666.90	45.33%
104 DISTRICT COURT	\$5,290,294.73	\$9,678,300.96	\$4,388,006.23	54.66%
124 CONSOLIDATED ELECTIONS	\$254,757.74	\$488,000.00	\$233,242.26	52.20%
CORONER	YTD RECEIVED	BUDGET	BALANCE	% RECEIVED
001 CORONER	\$4,150.00	\$15,000.00	\$10,850.00	27.67%
PROSECUTING ATTORNEY	YTD RECEIVED	BUDGET	BALANCE	% RECEIVED
001 PROSECUTING ATTORNEY	\$145,177.99	\$686,210.00	\$541,032.01	21.16%
001 NAMPA PROSECUTOR	\$232,140.00	\$711,969.99	\$479,829.99	32.61%
001 CALDWELL PROSECUTOR	\$139,277.00	\$340,218.27	\$200,941.27	40.94%





FISCAL YEAR 2024 | 2nd QUARTER

SHERIFF	YTD RECEIVED	BUDGET	BALANCE	% RECEIVED
001 EMERGENCY MANAGEMENT	\$25,000.00	\$150,000.00	\$125,000.00	16.67%
001 JUVENILE CENTER	\$308,314.17	\$490,100.00	\$181,785.83	62.91%
115 MOTOR BOAT LICENSE	\$27,368.89	\$260,000.00	\$232,631.11	10.53%
116 JUSTICE	\$24,842,427.58	\$42,701,107.00	\$17,858,679.42	58.18%
118 EMERGENCY COMMUNICATIONS	\$790,881.87	\$1,643,900.00	\$853,018.13	48.11%
125 CANYON COUNTY DISPATCH	\$742,714.44	\$2,671,230.00	\$1,928,515.56	27.80%
TREASURER	YTD RECEIVED	BUDGET	BALANCE	% RECEIVED
001 TREASURER	\$432,020.25	\$1,039,996.00	\$607,975.75	41.54%





	· · · · · · · · · · · · · · · · · · ·			
	SALARIES & BENEFITS			
BOARD OF COUNTY COMMISSIONERS	YTD EXPENDED	BUDGET	BALANCE	% EXPENDED
001 COMMISSIONERS	\$401,361.53	\$909,887.03	\$508,525.50	44.11%
001 SAUSA	\$51,298.43	\$110,952.25	\$59,653.82	46.23%
001 COURTHOUSE	\$1,389,612.78	\$3,190,313.37	\$1,800,700.59	43.56%
001 DEVELOPMENT SERVICES	\$1,132,710.63	\$3,053,633.84	\$1,920,923.21	37.09%
001 INFORMATION TECHNOLOGY	\$1,715,209.29	\$3,939,109.60	\$2,223,900.31	43.54%
001 HUMAN RESOURCES	\$430,360.45	\$1,014,890.31	\$584,529.86	42.40%
001 COUNTY FLEET	\$317,236.74	\$723,550.82	\$406,314.08	43.84%
001 CONSTITUENT SERVICES	\$50,156.89	\$161,948.40	\$111,791.51	30.97%
102 WEED CONTROL	\$104,438.87	\$261,409.50	\$156,970.63	39.95%
106 COUNTY FAIR	\$308,866.39	\$743,503.05	\$434,636.66	41.54%
108 PARKS AND RECREATION	\$325,790.67	\$935,740.88	\$609,950.21	34.82%
112 PEST CONTROL	\$88,150.96	\$232,121.84	\$143,970.88	37.98%
122 TREATMENT COURTS	\$152,903.47	\$367,331.17	\$214,427.70	41.63%
ENT ENTERPRISE FUNDS	\$995,708.85	\$2,459,351.31	\$1,463,642.46	40.49%
ASSESSOR	YTD EXPENDED	BUDGET	BALANCE	% EXPENDED
001 MOTOR VEHICLE	\$739,699.90	\$1,718,945.06	\$979,245.16	43.03%
103 REAPPRAISAL	\$1,615,047.17	\$3,850,115.50	\$2,235,068.33	41.95%
CLERK	YTD EXPENDED	BUDGET	BALANCE	% EXPENDED
001 AUDITOR	\$421,895.05	\$1,075,932.63	\$654,037.58	39.21%
001 RECORDER	\$273,860.02	\$598,700.34	\$324,840.32	45.74%
001 ELECTIONS	\$114,869.67	\$461,145.94	\$346,276.27	24.91%
104 DISTRICT COURT	\$4,740,078.16	\$11,769,773.95	\$7,029,695.79	40.27%
124 CONSOLIDATED ELECTIONS	\$160,217.40	\$331,355.49	\$171,138.09	48.35%
CORONER	YTD EXPENDED	BUDGET	BALANCE	% EXPENDED
001 CORONER	\$345,100.28	\$784,375.64	\$439,275.36	44.00%
PROSECUTING ATTORNEY	YTD EXPENDED	BUDGET	BALANCE	% EXPENDED
001 PROSECUTING ATTORNEY	\$4,327,270.08	\$9,876,816.31	\$5,549,546.23	43.81%
SHERIFF	YTD EXPENDED	BUDGET	BALANCE	% EXPENDED
001 EMERGENCY MANAGEMENT	\$91,390.74	\$206,099.44	\$114,708.70	44.34%
001 JUVENILE CENTER	\$1,429,158.68	\$3,349,546.70	\$1,920,388.02	42.67%
115 MOTOR BOAT LICENSE	\$95,785.60	\$173,569.01	\$77,783.41	55.19%
116 JUSTICE	\$15,600,842.64	\$35,656,632.15	\$20,055,789.51	43.75%
118 EMERGENCY COMMUNICATIONS	\$153,128.47	\$330,830.09	\$177,701.62	46.29%
125 CANYON COUNTY DISPATCH	\$1,133,808.44	\$2,732,724.07	\$1,598,915.63	41.49%
TREASURER	YTD EXPENDED	BUDGET	BALANCE	% EXPENDED
001 TREASURER	\$311,720.37	\$745,932.13	\$434,211.76	41.79%

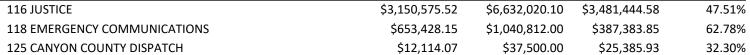




	EXPENSES			
BOARD OF COUNTY COMMISSIONERS	YTD EXPENDED	BUDGET	BALANCE	% EXPENDED
001 COMMISSIONERS	\$13,393.53	\$59,054.00	\$45,660.47	22.68%
001 GENERAL	\$322,243.77	\$499,911.00	\$177,667.23	64.46%
001 COURTHOUSE	\$1,163,969.60	\$3,628,681.25	\$2,464,711.65	32.08%
001 DEVELOPMENT SERVICES	\$124,093.64	\$431,554.00	\$307,460.36	28.76%
001 INFORMATION TECHNOLOGY	\$471,705.56	\$1,879,526.00	\$1,407,820.44	25.10%
001 HUMAN RESOURCES	\$66,655.60	\$145,788.00	\$79,132.40	45.72%
001 ANIMAL SHELTER	\$94,320.89	\$300,004.00	\$205,683.11	31.44%
001 COUNTY FLEET	\$1,554,468.02	\$2,829,034.00	\$1,274,565.98	54.95%
001 CONSTITUENT SERVICES	\$2,780.72	\$12,300.00	\$9,519.28	22.61%
102 WEED CONTROL	\$46,796.11	\$137,350.00	\$90,553.89	34.07%
105 HEALTH DISTRICT	\$1,169,078.00	\$2,337,527.00	\$1,168,449.00	50.01%
106 COUNTY FAIR	\$300,057.09	\$1,732,093.00	\$1,432,035.91	17.32%
108 PARKS AND RECREATION	\$53,468.47	\$1,108,516.00	\$1,055,047.53	4.82%
109 HISTORICAL SOCIETY	\$25,228.00	\$50,456.00	\$25,228.00	50.00%
111 TORT CLAIMS	\$1,382,677.89	\$1,449,996.00	\$67,318.11	95.36%
112 PEST CONTROL	\$33,468.96	\$88,000.00	\$54,531.04	38.03%
113 MELBA GOPHER	\$10,000.00	\$12,000.00	\$2,000.00	83.33%
114 COURT DEVICE	\$7,964.44	\$74,996.00	\$67,031.56	10.62%
117 COURT FACILITIES	\$27,978.70	\$70,000.00	\$42,021.30	39.97%
122 TREATMENT COURTS	\$52,539.37	\$159,530.00	\$106,990.63	32.93%
130 AMERICAN RESCUE PLAN ACT	\$5,213,355.17	\$38,106,840.00	\$32,893,484.83	13.68%
ENT ENTERPRISE FUNDS	\$2,561,449.79	\$6,082,702.00	\$3,521,252.21	42.11%
ASSESSOR	YTD EXPENDED	BUDGET	BALANCE	% EXPENDED
001 MOTOR VEHICLE	\$10,421.14	\$65,500.00	\$55,078.86	15.91%
103 REAPPRAISAL	\$102,915.57	\$520,346.00	\$417,430.43	19.78%
CLERK	YTD EXPENDED	BUDGET	BALANCE	% EXPENDED
001 AUDITOR	\$128,190.26	\$283,092.00	\$154,901.74	45.28%
001 RECORDER	\$37,033.94	\$67,844.00	\$30,810.06	54.59%
001 ELECTIONS	\$213,360.90	\$861,624.00	\$648,263.10	24.76%
104 DISTRICT COURT	\$346,534.72	\$1,043,035.00	\$696,500.28	33.22%
124 CONSOLIDATED ELECTIONS	\$27,114.99	\$191,594.00	\$164,479.01	14.15%
CORONER	YTD EXPENDED	BUDGET	BALANCE	% EXPENDED
001 CORONER	\$19,791.39	\$58,490.99	\$38,699.60	33.84%
PROSECUTING ATTORNEY	YTD EXPENDED	BUDGET	BALANCE	% EXPENDED
PROSECUTING ATTORNEY 001 PROSECUTING ATTORNEY	YTD EXPENDED \$225,544.91	BUDGET \$1,333,304.00	BALANCE \$1,107,759.09	
				16.92%
001 PROSECUTING ATTORNEY	\$225,544.91	\$1,333,304.00	\$1,107,759.09 (\$1,475.00)	% EXPENDED 16.92% 0.00% % EXPENDED
001 PROSECUTING ATTORNEY 001 NAMPA PROSECUTOR	\$225,544.91 \$1,475.00	\$1,333,304.00 \$0.00	\$1,107,759.09 (\$1,475.00)	16.92% 0.00% % EXPENDED
001 PROSECUTING ATTORNEY 001 NAMPA PROSECUTOR SHERIFF	\$225,544.91 \$1,475.00 YTD EXPENDED	\$1,333,304.00 \$0.00 BUDGET	\$1,107,759.09 (\$1,475.00) BALANCE	16.92% 0.00%



FISCAL YEAR 2024 | 2nd QUARTER



TREASURER	YTD EXPENDED	BUDGET	BALANCE	% EXPENDED
001 TREASURER	\$100,525.02	\$259,412.00	\$158,886.98	38.75%



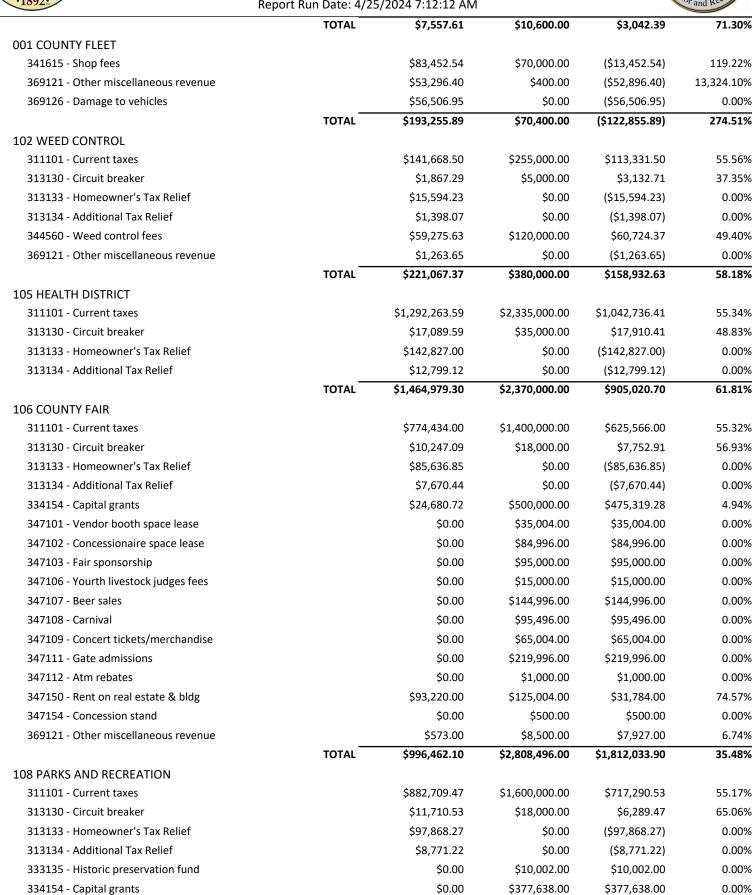


TOTAL BUDGETS	ACTUAL	BUDGET	BALANCE	% of BUDGET
REVENUES	\$63,529,287.30	\$153,363,430.82	\$89,834,143.52	41.42%
SALARY & BENEFITS ("A" BUDGET)	\$39,017,678.62	\$91,766,237.82	\$52,748,559.20	42.52%
EXPENSES ("B" BUDGET)	\$19,989,286.05	\$74,222,435.34	\$54,233,149.29	26.93%

	REVE	NUES			
OARD OF COUNTY COMMISSIONERS		YTD RECEIVED	BUDGET	BALANCE	% RECEIVED
001 CURRENT EXPENSE					
311101 - Current taxes		\$7,430,077.96	\$13,224,660.00	\$5,794,582.04	56.18%
313130 - Circuit breaker		\$96,784.35	\$400,000.00	\$303,215.65	24.20%
313131 - Ag equip replacement		\$203,035.00	\$406,070.00	\$203,035.00	50.00%
313132 - Pers property replacement		\$251,079.63	\$502,160.00	\$251,080.37	50.00%
313133 - Homeowner's Tax Relief		\$808,914.02	\$0.00	(\$808,914.02)	0.009
313134 - Additional Tax Relief		\$72,455.00	\$0.00	(\$72,455.00)	0.009
321133 - CATV franchise fee		\$17,483.49	\$40,000.00	\$22,516.51	43.719
335172 - Sales tax inventory phase-out		\$2,349,845.41	\$9,150,000.00	\$6,800,154.59	25.689
335175 - Liquor apportionment		\$0.00	\$1,625,000.00	\$1,625,000.00	0.009
336181 - Federal PILT		\$0.00	\$60,000.00	\$60,000.00	0.009
336182 - State PILT-fish and game		\$0.00	\$4,500.00	\$4,500.00	0.009
341620 - Other misc charges and fees		\$12,670.10	\$1,533,000.00	\$1,520,329.90	0.839
362201 - Rent on real estate & bldg		\$1,400.00	\$0.00	(\$1,400.00)	0.009
369154 - Misc maintenance		\$2,406.07	\$5,000.00	\$2,593.93	48.12
	TOTAL	\$11,246,151.03	\$26,950,390.00	\$15,704,238.97	41.73
001 DEVELOPMENT SERVICES					
322201 - Building permits		\$849,577.38	\$1,200,000.00	\$350,422.62	70.80
322202 - Conditional use permits		\$13,900.00	\$17,000.00	\$3,100.00	81.76
322203 - Administrative decisions		\$18,184.50	\$35,000.00	\$16,815.50	51.96
322205 - Parcel inquiry		\$6,640.00	\$15,000.00	\$8,360.00	44.27
322206 - Flood development permit		\$2,000.00	\$3,000.00	\$1,000.00	66.67
322207 - Mechanical permit		\$3,535.24	\$275,000.00	\$271,464.76	1.29
322208 - Plan review fees		\$195,593.65	\$225,000.00	\$29,406.35	86.93
322215 - Variance		\$0.00	\$2,000.00	\$2,000.00	0.00
322216 - Road names		\$82.50	\$1,000.00	\$917.50	8.25
322217 - Sign permit		(\$600.00)	\$0.00	\$600.00	0.00
341603 - Subdivision plat ck fees		\$5,970.00	\$64,998.00	\$59,028.00	9.18
341606 - Zoning appeals fees		\$3,600.00	\$4,000.00	\$400.00	90.00
341607 - Administrative splits		\$11,400.00	\$25,000.00	\$13,600.00	45.60
341608 - Zoning compliance		\$35,220.00	\$80,000.00	\$44,780.00	44.03
341610 - Engineering Fees		\$0.00	\$7,500.00	\$7,500.00	0.00
341613 - Rezone fee		\$13,450.00	\$60,000.00	\$46,550.00	22.42
369121 - Other miscellaneous revenue		\$113.95	\$10,000.00	\$9,886.05	1.14
	TOTAL —	\$1,158,667.22	\$2,024,498.00	\$865,830.78	57.239
001 INFORMATION TECHNOLOGY		, -,,	+-, ·, ·20.30	+ = = 3,0000	2.120
369103 - Copy machines		\$0.00	\$3,000.00	\$3,000.00	0.009
369121 - Other miscellaneous revenue		\$5,702.74	\$6,600.00	\$897.26	86.419
111		Ţ3,, 0 2 ., Ŧ	+0,000.00	Ç037.20	00.41/



FISCAL YEAR 2024 | 2nd QUARTER





FISCAL YEAR 2024 | 2nd QUARTER

		.,			
341616 - Park user fees		\$1,860.00	\$6,000.00	\$4,140.00	31.00%
369121 - Other miscellaneous revenue		\$163.71	\$0.00	(\$163.71)	0.00%
	TOTAL	\$1,003,083.20	\$2,011,640.00	\$1,008,556.80	49.86%
109 HISTORICAL SOCIETY					
311101 - Current taxes		\$28,001.18	\$50,000.00	\$21,998.82	56.00%
313130 - Circuit breaker		\$369.34	\$1,000.00	\$630.66	36.93%
313133 - Homeowner's Tax Relief		\$3,054.92	\$0.00	(\$3,054.92)	0.00%
313134 - Additional Tax Relief		\$220.95	\$0.00	(\$220.95)	0.00%
	TOTAL	\$31,646.39	\$51,000.00	\$19,353.61	62.05%
111 TORT CLAIMS					
311101 - Current taxes		\$828,619.03	\$1,500,000.00	\$671,380.97	55.24%
313130 - Circuit breaker		\$10,978.50	\$20,000.00	\$9,021.50	54.89%
313133 - Homeowner's Tax Relief		\$91,749.03	\$0.00	(\$91,749.03)	0.00%
313134 - Additional Tax Relief		\$8,221.25	\$0.00	(\$8,221.25)	0.00%
	TOTAL	\$939,567.81	\$1,520,000.00	\$580,432.19	61.81%
112 PEST CONTROL		,,,,,,,,,,,	, -, -, -, -, -, -, -, -, -, -, -, -, -,	,,,,,,,,,,,,,,,,,,,,,,,,,,,,,,,,,,,,,,,	
311101 - Current taxes		\$161,042.57	\$289,309.00	\$128,266.43	55.66%
313130 - Circuit breaker		\$1,911.77	\$4,000.00	\$2,088.23	47.79%
313131 - Ag equip replacement		\$2,062.00	\$4,124.00	\$2,062.00	50.00%
313132 - Pers property replacement		\$1,061.15	\$2,122.00	\$1,060.85	50.01%
313133 - Homeowner's Tax Relief		\$20,088.73	\$0.00	(\$20,088.73)	0.00%
313134 - Additional Tax Relief		\$1,584.62	\$0.00	(\$1,584.62)	0.00%
335172 - Sales tax inventory phase-out		\$6,914.42	\$25,000.00	\$18,085.58	27.66%
344575 - Gopher fees				• •	57.95%
544575 - Gopfier Tees	TOTAL	\$9,851.75 \$204,517.01	\$17,000.00 \$341,555.00	\$7,148.25 \$137,037.99	59.88%
113 MELBA GOPHER	TOTAL	320 4 ,317.01	7341,333.00	\$137,037.55	33.867
311101 - Current taxes		\$6,997.61	\$12,000.00	\$5,002.39	58.31%
313130 - Circuit breaker		\$103.61	\$0.00		0.00%
313131 - Ag equip replacement		\$240.00	\$480.00	(\$103.61)	
0 1 1 1		·		\$240.00	50.00%
313132 - Pers property replacement		\$19.10 \$809.93	\$38.00	\$18.90	50.26%
313133 - Homeowner's Tax Relief		,	\$0.00	(\$809.93)	0.00%
313134 - Additional Tax Relief		\$65.79	\$0.00	(\$65.79)	0.00%
335172 - Sales tax inventory phase-out		\$263.27	\$0.00	(\$263.27)	0.00%
	TOTAL	\$8,499.31	\$12,518.00	\$4,018.69	67.90%
114 COURT DEVICE					
341411 - Dui/dwp surcharge		\$9,772.73	\$20,860.00	\$11,087.27	46.85%
341419 - Drug/alcohol		\$0.00	\$1,000.00	\$1,000.00	0.00%
	TOTAL	\$9,772.73	\$21,860.00	\$12,087.27	44.71%
117 COURT FACILITIES					
341410 - Admin surcharge		\$42,490.64	\$80,000.00	\$37,509.36	53.11%
	TOTAL	\$42,490.64	\$80,000.00	\$37,509.36	53.11%
122 TREATMENT COURTS					
334153 - Operating		\$94,054.74	\$189,165.60	\$95,110.86	49.72%
334171 - State testing funds		\$61,409.54	\$121,000.00	\$59,590.46	50.75%
335176 - Cigarette tax		\$0.00	\$5,004.00	\$5,004.00	0.00%
341420 - Drug court fees		\$19,908.08	\$65,500.00	\$45,591.92	30.39%





FISCAL YEAR 2024 | 2nd QUARTER

	Report Run Date. 4/	23/2024 /.12.12 AIVI			
341421 - Drug court fees/TRI		\$13.46	\$0.00	(\$13.46)	0.00%
341430 - Mental health court fees		\$8,104.49	\$20,000.00	\$11,895.51	40.52%
341434 - Misdemeanor DUI fees		\$9,285.50	\$23,500.00	\$14,214.50	39.51%
341438 - Veterans court		\$5,143.50	\$20,000.00	\$14,856.50	25.72%
	TOTAL	\$197,919.31	\$444,169.60	\$246,250.29	44.56%
130 AMERICAN RESCUE PLAN ACT					
333175 - ARPA - SLFRF		\$5,213,355.17	\$38,106,840.00	\$32,893,484.83	13.68%
	TOTAL	\$5,213,355.17	\$38,106,840.00	\$32,893,484.83	13.68%
ENT ENTERPRISE FUNDS					
344501 - Landfill fees		\$3,390,870.08	\$7,665,000.00	\$4,274,129.92	44.24%
344506 - Recycling capital		\$45,575.87	\$75,000.00	\$29,424.13	60.77%
361101 - Interest on savings		\$294,245.30	\$500,004.00	\$205,758.70	58.85%
362203 - Tower site lease		\$0.00	\$2,840.00	\$2,840.00	0.00%
369121 - Other miscellaneous revenue		\$647.27	\$0.00	(\$647.27)	0.00%
382752 - Equipment		\$0.00	\$249,996.00	\$249,996.00	0.00%
	TOTAL	\$3,731,338.52	\$8,492,840.00	\$4,761,501.48	43.94%
ASSESSOR		YTD RECEIVED	BUDGET	BALANCE	% RECEIVED
001 MOTOR VEHICLE					
322535 - Recreational vehicle license		\$7,181.50	\$15,000.00	\$7,818.50	47.88%
341303 - Title fees		\$232,322.00	\$643,500.00	\$411,178.00	36.10%
341305 - Sales tax		\$9,496.00	\$30,000.00	\$20,504.00	31.65%
341306 - Postage		\$224.30	\$5,000.00	\$4,775.70	4.49%
341307 - Administration fees		\$510,819.50	\$1,225,000.00	\$714,180.50	41.70%
	TOTAL	\$760,043.30	\$1,918,500.00	\$1,158,456.70	39.62%
103 REAPPRAISAL					
311101 - Current taxes		\$2,001,904.04	\$3,600,000.00	\$1,598,095.96	55.61%
313130 - Circuit breaker		\$26,348.54	\$60,000.00	\$33,651.46	43.91%
313133 - Homeowner's Tax Relief		\$220,204.11	\$0.00	(\$220,204.11)	0.00%
313134 - Additional Tax Relief		\$19,740.78	\$0.00	(\$19,740.78)	0.00%
341111 - Assessor's GIS fees		\$2,090.14	\$996.00	(\$1,094.14)	209.85%
369121 - Other miscellaneous revenue		\$21.59	\$0.00	(\$21.59)	0.00%
	TOTAL	\$2,270,309.20	\$3,660,996.00	\$1,390,686.80	62.01%
CLERK		YTD RECEIVED	BUDGET	BALANCE	% RECEIVED
001 AUDITOR					
346703 - County repayment		\$83,646.43	\$84,996.00	\$1,349.57	98.41%
	TOTAL	\$83,646.43	\$84,996.00	\$1,349.57	98.41%
001 RECORDER					
321101 - Beer		\$1,330.00	\$21,000.00	\$19,670.00	6.33%
321102 - Wine		\$705.00	\$21,000.00	\$20,295.00	3.36%
321103 - Liquor		\$1,312.50	\$20,004.00	\$18,691.50	6.56%
321132 - Catering		\$1,280.00	\$3,996.00	\$2,716.00	32.03%
			4	4457.660.00	46.13%
341101 - Recorder's fees		\$391,932.00	\$849,600.00	\$457,668.00	40.13%
341101 - Recorder's fees 341105 - Recorder imaging fees		\$391,932.00 \$11,188.55	\$849,600.00 \$40,500.00	\$457,668.00	27.63%





FISCAL YEAR 2024 | 2nd QUARTER

Nep	ort Run Date. 4/	23/2024 /.12.12 AIVI			
341620 - Other misc charges and fees		\$8,520.10	\$20,000.00	\$11,479.90	42.60%
	TOTAL	\$510,433.10	\$1,126,100.00	\$615,666.90	45.33%
104 DISTRICT COURT					
311101 - Current taxes		\$3,126,567.84	\$5,650,000.00	\$2,523,432.16	55.34%
313130 - Circuit breaker		\$41,352.43	\$60,000.00	\$18,647.57	68.92%
313131 - Ag equip replacement		\$0.00	\$0.00	\$0.00	0.00%
313133 - Homeowner's Tax Relief		\$345,601.26	\$0.00	(\$345,601.26)	0.00%
313134 - Additional Tax Relief		\$30,977.67	\$0.00	(\$30,977.67)	0.00%
334140 - Community incentive, re-entry & mental h	nealth prog	\$60,748.42	\$225,000.00	\$164,251.58	27.00%
334152 - Parole block grant		\$202,118.00	\$404,236.00	\$202,118.00	50.00%
334169 - SUDS-Substance use delivery system		\$3,395.00	\$24,996.00	\$21,601.00	13.58%
335175 - Liquor apportionment		\$344,754.00	\$0.00	(\$344,754.00)	0.00%
335176 - Cigarette tax		\$116,780.00	\$467,120.00	\$350,340.00	25.00%
335178 - Lottery tax		\$12,672.02	\$50,000.00	\$37,327.98	25.34%
335180 - Court assistance officer		\$30,000.00	\$60,000.00	\$30,000.00	50.00%
335182 - Court interpreter		\$71,400.00	\$142,800.00	\$71,400.00	50.00%
335189 - Liquor apportionment courts		\$246,005.00	\$1,175,000.00	\$928,995.00	20.94%
341401 - Court costs		\$41,746.05	\$90,000.00	\$48,253.95	46.38%
341402 - Clerks filing fees		\$78,064.67	\$152,000.00	\$73,935.33	51.36%
341403 - Trial court administrator fees		\$3,200.00	\$1,250.00	(\$1,950.00)	256.00%
341407 - Certified copies & misc		\$66,471.28	\$114,583.00	\$48,111.72	58.01%
341415 - State insurance (workers comp)		\$720.40	\$0.00	(\$720.40)	0.00%
341426 - Focus on children class		\$24,010.00	\$50,000.00	\$25,990.00	48.02%
341433 - Juvenile prob supervision fee		\$10,557.00	\$25,000.00	\$14,443.00	42.23%
341439 - Magistrate facility and operations		\$64,477.15	\$127,008.00	\$62,530.85	50.77%
342210 - Other agency reimbursement		\$0.00	\$103,307.96	\$103,307.96	0.00%
342233 - Juvenile probation fees		\$10,984.45	\$50,000.00	\$39,015.55	21.97%
342237 - OPTUM		\$0.00	\$3,000.00	\$3,000.00	0.00%
351410 - District court fines		\$284,567.83	\$550,000.00	\$265,432.17	51.74%
361101 - Interest on savings		\$68,728.85	\$150,000.00	\$81,271.15	45.82%
369121 - Other miscellaneous revenue		\$4,395.41	\$3,000.00	(\$1,395.41)	146.51%
000 00000000000 .000000	TOTAL _	\$5,290,294.73	\$9,678,300.96	\$4,388,006.23	54.66%
124 CONSOLIDATED ELECTIONS		40,200,20 0	45,515,555.55	ψ 1,000,000. <u>_</u> 0	2
335185 - Consolidated elections		\$254,757.74	\$488,000.00	\$233,242.26	52.20%
333233 Consonauted elections	TOTAL	\$254,757.74	\$488,000.00	\$233,242.26	52.20%
CORONER		YTD RECEIVED	BUDGET	BALANCE	% RECEIVED
001 CORONER		44.450.00	415.000.00	410.050.00	27.670/
341620 - Other misc charges and fees		\$4,150.00	\$15,000.00	\$10,850.00	27.67%
	TOTAL	\$4,150.00	\$15,000.00	\$10,850.00	27.67%
PROSECUTING ATTORNEY		YTD RECEIVED	BUDGET	BALANCE	% RECEIVED
001 PROSECUTING ATTORNEY					
334164 - Special assistant US Attorney		\$115,000.00	\$115,000.00	\$0.00	100.00%
334201 - STOP Grant		\$4,604.81	\$545,460.00	\$540,855.19	0.84%
341432 - Attorney's fees-other cities		\$20,600.00	\$25,750.00	\$5,150.00	80.00%



369121 - Other miscellaneous revenue


Canyon County

FISCAL YEAR 2024 | 2nd QUARTER

Report Run Date: 4/25/2024 7:12:12 AM

\$3,366.68

\$0.00




309121 - Other miscellaneous revenue		\$5,500.00	ŞU.UU	(33,300.00)	0.00%
369502 - PA's asset forfeiture account		\$1,606.50	\$0.00	(\$1,606.50)	0.00%
	TOTAL	\$145,177.99	\$686,210.00	\$541,032.01	21.16%
001 NAMPA PROSECUTOR					
341431 - Attorney's fees-city of nampa		\$232,140.00	\$711,969.99	\$479,829.99	32.61%
	TOTAL	\$232,140.00	\$711,969.99	\$479,829.99	32.61%
001 CALDWELL PROSECUTOR					
341445 - Attorney's fees city of Caldwell		\$139,277.00	\$340,218.27	\$200,941.27	40.94%
	TOTAL	\$139,277.00	\$340,218.27	\$200,941.27	40.94%
IERIFF		YTD RECEIVED	BUDGET	BALANCE	% RECEIVED
001 EMERGENCY MANAGEMENT					
333121 - EMPG		\$0.00	\$150,000.00	\$150,000.00	0.00%
333139 - SHSP administration of grant		\$25,000.00	\$0.00	(\$25,000.00)	0.00%
	TOTAL	\$25,000.00	\$150,000.00	\$125,000.00	16.67%
001 JUVENILE CENTER					
333131 - School breakfast program		\$12,123.93	\$17,000.00	\$4,876.07	71.32%
333132 - National school lunch program		\$19,031.25	\$30,000.00	\$10,968.75	63.44%
334153 - Operating		\$26,664.61	\$103,000.00	\$76,335.39	25.89%
335176 - Cigarette tax		\$0.00	\$15,000.00	\$15,000.00	0.00%
342202 - Board and room of juveniles		\$250,394.50	\$325,000.00	\$74,605.50	77.04%
369106 - Pay phones		\$99.88	\$100.00	\$0.12	99.88%
	TOTAL	\$308,314.17	\$490,100.00	\$181,785.83	62.91%
.15 MOTOR BOAT LICENSE					
322530 - Motor boat licenses		\$27,368.89	\$125,000.00	\$97,631.11	21.90%
333122 - Federal boat safety grant		\$0.00	\$42,000.00	\$42,000.00	0.00%
334155 - Waterways improvement		\$0.00	\$93,000.00	\$93,000.00	0.00%
369121 - Other miscellaneous revenue		\$0.00	\$0.00	\$0.00	0.00%
	TOTAL	\$27,368.89	\$260,000.00	\$232,631.11	10.53%
116 JUSTICE					
311101 - Current taxes		\$14,775,983.12	\$26,750,000.00	\$11,974,016.88	55.24%
313130 - Circuit breaker		\$195,780.42	\$400,000.00	\$204,219.58	48.95%
313133 - Homeowner's Tax Relief		\$1,636,245.94	\$0.00	(\$1,636,245.94)	0.00%
313134 - Additional Tax Relief		\$146,649.41	\$0.00	(\$146,649.41)	0.00%
322301 - Driver's license		\$267,170.00	\$550,000.00	\$282,830.00	48.58%
322310 - Concealed weapons		\$25,737.55	\$50,000.00	\$24,262.45	51.48%
322544 - Youth plates		\$1,670.00	\$2,500.00	\$830.00	66.80%
333123 - St & commun hwy safety		\$0.00	\$10,000.00	\$10,000.00	0.00%
333126 - Scaap grant		\$68,079.00	\$10,000.00	(\$58,079.00)	680.79%
333120 3644P Brant			4	\$7,336.64	56.84%
333142 - Dept of justice overtime grant		\$9,663.36	\$17,000.00	\$7,330.04	
,		\$9,663.36 \$23,476.00	\$17,000.00 \$16,000.00	(\$7,476.00)	146.73%
333142 - Dept of justice overtime grant					
333142 - Dept of justice overtime grant 333151 - Byrne jag equipment grant		\$23,476.00	\$16,000.00	(\$7,476.00)	0.00%
333142 - Dept of justice overtime grant 333151 - Byrne jag equipment grant 333168 - HIDTA-High Intensity Drug Trafficking Area		\$23,476.00 \$602.10	\$16,000.00 \$0.00	(\$7,476.00) (\$602.10)	0.00% 100.00%
333142 - Dept of justice overtime grant 333151 - Byrne jag equipment grant 333168 - HIDTA-High Intensity Drug Trafficking Area 334400 - Indigent defense grant		\$23,476.00 \$602.10 \$1,369,702.00	\$16,000.00 \$0.00 \$1,369,704.00	(\$7,476.00) (\$602.10) \$2.00	146.73% 0.00% 100.00% 25.66% 70.59%



341408 - Court surcharge

314141 - Cost of collections

Canyon County



FISCAL YEAR 2024 | 2nd QUARTER

Report Run Date: 4/25/2024 7:12:12 AM	
\$54,009.66	

\$110,000.00

24444 0 1 5 11 11		420 420 04	440,000,00	440 570 00	a-a/
REASURER 001 TREASURER		YTD RECEIVED	BUDGET	BALANCE	% RECEIVED
245101 - 211CHH 2 1CC2	TOTAL —	\$742,714.44	\$2,671,230.00	\$1,928,515.56	27.80%
342101 - Sheriff's fees		\$202,250.00	\$571,230.00	\$368,980.00	35.41%
125 CANYON COUNTY DISPATCH 335172 - Sales tax inventory phase-out		\$540,464.44	\$2,100,000.00	\$1,559,535.56	25.74%
12E CANYON COUNTY DISPATCH	IUIAL	\$790,881.87	\$1,643,900.00	\$853,018.13	48.11%
361101 - Interest on savings	TOTAL —	\$57,989.96	\$0.00	(\$57,989.96) \$853.018.13	0.00% 48.11%
342301 - 911 surcharge		. ,		\$893,234.37	42.37%
• •		\$656,765.63	\$1,550,000.00	\$17,773.72	
118 EMERGENCY COMMUNICATIONS 342210 - Other agency reimbursement		\$76,126.28	\$93,900.00	¢17 772 72	81.07%
110 ENAFRCENCY CONMANDALISM CATIONS	TOTAL	324,042,421.38	342,701,107.00	\$17,858,679.42	58.18%
369501 - CCNU expense reimbursement	TOTAL -	\$17,891.59 \$24,842,427.58	\$25,000.00 \$42,701,107.00	\$7,108.41	71.57%
369150 - Fingerprints					
		\$0.00 \$610.00	\$2,000.00	\$1,390.00	30.50%
369131 - I.D. cards for other agencies		\$3,032.31	\$100.00	\$100.00	0.00%
369121 - Other miscellaneous revenue 369124 - CCSO training reimbursement		\$3,032.31	\$3,500.00	(\$4,777.27) \$467.69	195.55% 86.64%
369121 - Other miscellaneous revenue		\$1,738.37 \$9,777.27	\$10,000.00 \$5,000.00	. ,	17.38%
369115 - Commissary receipts 369119 - Payment of judgment		\$71,847.86 \$1,738.37	\$100,000.00	\$28,152.14 \$8,261.63	71.85% 17.38%
369106 - Pay phones				(\$11,813.40)	
363301 - Unclaimed property		\$2,147.34 \$151,813.40	\$500.00		108.44%
362204 - TV METRO RENT		\$4,500.00 \$2,147.34	\$18,000.00 \$500.00	\$13,500.00 (\$1,647.34)	25.00% 429.47%
361101 - Interest on savings		\$165,378.74	\$300,000.00	\$134,621.26	55.13% 25.00%
351453 - Justice BUI		\$1,658.79 \$165.278.74	\$4,000.00	\$2,341.21	41.47%
		• •	\$55,000.00	\$28,800.00	47.64%
344590 - Miscellaneous other fees 351435 - Driver's license reinstate		\$45.08 \$26,200.00	\$2,000.00	\$1,954.92	2.25%
342250 - Landfill work release program		\$0.00	\$150,000.00	\$150,000.00	0.00%
342231 - Lab fees		\$100.00	\$0.00	(\$100.00)	0.00%
342223 - Sex offender registration		\$16,575.00	\$30,000.00	\$13,425.00	55.25%
342222 - B&R-immigration		\$2,464.00	\$5,000.00	\$2,536.00	49.28%
342220 - B&R-work release		\$42.13	\$0.00	(\$42.13)	0.00%
342214 - Non-indigent inmate reimb		\$2,057.78	\$6,000.00	\$3,942.22	34.30%
342212 - SSA Inmate		\$6,800.00	\$15,000.00	\$8,200.00	45.33%
342208 - Inmate rx-reimbursement		\$2,025.58	\$15,000.00	\$12,974.42	13.50%
342207 - Inmate medical fees		\$606.45	\$5,000.00	\$4,393.55	12.13%
342206 - Inmate labor detail		\$22,840.00	\$50,000.00	\$27,160.00	45.68%
342205 - Jail bond fees		\$23,078.38	\$65,000.00	\$41,921.62	35.51%
342204 - Extradition reimbursement		\$1,754.93	\$1,500.00	(\$254.93)	117.00%
342201 - Board and room of prisoners		\$813,640.00	\$875,000.00	\$61,360.00	92.99%
342103 - Law enforcement services		\$93,078.39	\$118,035.00	\$24,956.61	78.86%
342101 - Sheriff's fees		\$186,810.06	\$200,000.00	\$13,189.94	93.41%
341415 - State insurance (workers comp)		\$5,924.19	\$13,000.00	\$7,075.81	45.57%
341412 - Probation supervisor fees		\$234,035.29	\$420,000.00	\$185,964.71	55.72%
341408 - Court surcharge		\$54,009.66	\$110,000.00	\$55,990.34	49.10%

\$20,429.01

\$40,000.00

\$19,570.99

51.07%



341605 - Non-sufficient fund fees

361101 - Interest on savings

Canyon County

FISCAL YEAR 2024 | 2nd QUARTER

Report Run Date: 4/25/2024 7:12:12 AM

TOTAL




\$1,039,996.00

\$432,020.25

41.54%

\$607,975.75





SALARIES & BENEFITS					
BOARD OF COUNTY COMMISSIONERS		X DEINEFITS YTD EXPENDED	BUDGET	BALANCE	% EXPENDED
001 COMMISSIONERS		TID EXPENDED	BUDGET	DALANCE	/0 EAPENDED
411010 - Elected officials		\$160,243.92	\$338,378.77	\$178,134.85	47.36%
412030 - Regular employees		\$147,608.72	\$326,538.77	\$178,930.05	45.20%
413075 - Compensation program		\$0.00	\$18,618.00	\$18,618.00	0.00%
421000 - Social security		\$22,537.57	\$52,290.47	\$29,752.90	43.10%
422000 - Retirement		\$34,418.08	\$78,792.77	\$44,374.69	43.68%
423101 - Health insurance		\$32,010.00	\$81,793.38	\$49,783.38	39.14%
423102 - Dental		\$2,739.00	\$6,998.82	\$4,259.82	39.14%
423104 - Disability		\$958.33	\$1,950.30	\$991.97	49.14%
423105 - Life		\$604.50	\$1,354.09	\$749.59	44.64%
424000 - Workers compensation		\$241.41	\$3,171.67	\$2,930.26	7.61%
424000 Workers compensation	TOTAL —	\$401,361.53	\$909,887.03	\$508,525.50	44.11%
001 SAUSA	TOTAL	7-01,301.33	7505,007.03	7300,323.30	44.1170
412030 - Regular employees		\$38,120.76	\$79,501.64	\$41,380.88	47.95%
413075 - Compensation program		\$0.00	\$2,376.00	\$2,376.00	0.00%
421000 - Social security		\$2,883.20	\$6,263.64	\$3,380.44	46.03%
422000 - Social Security		\$4,261.86	\$9,439.69		45.15%
423101 - Health insurance		\$5,335.00	\$9,439.69 \$11,684.77	\$5,177.83 \$6,349.77	45.13% 45.66%
423102 - Dental		\$456.50	\$999.83	\$543.33	45.66%
423104 - Disability		\$133.86	\$247.67	\$113.81	54.05%
423105 - Life		\$93.00	\$198.76	\$105.76	46.79%
424000 - Workers compensation		\$14.25	\$240.24	\$225.99	5.93%
224 224 224 224	TOTAL	\$51,298.43	\$110,952.25	\$59,653.82	46.23%
001 COURTHOUSE		*****	** *** ***	4004 474 70	
412030 - Regular employees		\$923,662.12	\$1,844,833.82	\$921,171.70	50.07%
412035 - Overtime		\$21,857.97	\$60,000.00	\$38,142.03	36.43%
413050 - Part-time		\$13,799.97	\$43,750.00	\$29,950.03	31.54%
413075 - Compensation program		\$0.00	\$59,936.00	\$59,936.00	0.00%
413080 - New/reclassified positions		\$0.00	\$219,936.00	\$219,936.00	0.00%
421000 - Social security		\$70,882.52	\$153,651.77	\$82,769.25	46.13%
422000 - Retirement		\$105,005.54	\$227,147.89	\$122,142.35	46.23%
423101 - Health insurance		\$206,125.00	\$432,336.46	\$226,211.46	47.68%
423102 - Dental		\$17,637.50	\$36,993.74	\$19,356.24	47.68%
423104 - Disability		\$3,768.73	\$6,602.01	\$2,833.28	57.08%
423105 - Life		\$3,319.80	\$6,627.57	\$3,307.77	50.09%
424000 - Workers compensation		\$23,553.63	\$98,498.12	\$74,944.49	23.91%
	TOTAL	\$1,389,612.78	\$3,190,313.37	\$1,800,700.59	43.56%
001 DEVELOPMENT SERVICES					
412030 - Regular employees		\$819,814.16	\$2,012,344.03	\$1,192,529.87	40.74%
412035 - Overtime		\$113.27	\$0.00	(\$113.27)	0.00%
413050 - Part-time		\$3,249.47	\$68,886.00	\$65,636.53	4.72%
413075 - Compensation program		\$0.00	\$49,308.00	\$49,308.00	0.00%
413080 - New/reclassified positions		\$0.00	\$56,652.00	\$56,652.00	0.00%
421000 - Social security		\$62,399.33	\$162,986.16	\$100,586.83	38.29%





FISCAL YEAR 2024 | 2nd QUARTER

422000 - Retirement	\$92,40)8.69	\$237,583.06	\$145,174.37	38.90%
423101 - Health insurance	\$132,89	90.00	\$385,597.38	\$252,707.38	34.46%
423102 - Dental	\$11,4	12.50	\$32,994.42	\$21,581.92	34.59%
423104 - Disability	\$2,93	30.98	\$6,762.67	\$3,831.69	43.34%
423105 - Life	\$2,3	50.95	\$6,471.58	\$4,120.63	36.33%
424000 - Workers compensation	\$5,1	41.28	\$34,048.53	\$28,907.25	15.10%
	TOTAL \$1,132,7	10.63	\$3,053,633.84	\$1,920,923.21	37.09%
001 INFORMATION TECHNOLOGY					
412030 - Regular employees	\$1,253,9	75.13	\$2,656,701.67	\$1,402,726.54	47.20%
412035 - Overtime	;	\$0.00	\$21,504.00	\$21,504.00	0.00%
413050 - Part-time	\$28,88	32.51	\$39,996.00	\$11,113.49	72.21%
413075 - Compensation program	;	\$0.00	\$77,465.00	\$77,465.00	0.00%
413080 - New/reclassified positions	;	\$0.00	\$125,424.00	\$125,424.00	0.00%
421000 - Social security	\$95,0	10.05	\$213,868.50	\$118,858.45	44.42%
422000 - Retirement	\$139,9	15.71	\$317,891.82	\$177,976.11	44.01%
423101 - Health insurance	\$174,1	15.00	\$420,651.69	\$246,536.69	41.39%
423102 - Dental	\$14,8	98.50	\$35,993.91	\$21,095.41	41.39%
423104 - Disability	\$4,1	37.18	\$8,378.06	\$4,240.88	49.38%
423105 - Life	\$3,0	59.10	\$6,923.13	\$3,864.03	44.19%
424000 - Workers compensation	\$1,2	16.11	\$14,311.82	\$13,095.71	8.50%
	TOTAL \$1,715,20)9.29	\$3,939,109.60	\$2,223,900.31	43.54%
001 HUMAN RESOURCES					
412030 - Regular employees	\$319,8	53.67	\$545,258.02	\$225,404.35	58.66%
413050 - Part-time	\$11,2	93.96	\$24,523.33	\$13,229.37	46.05%
413075 - Compensation program	!	\$0.00	\$30,211.00	\$30,211.00	0.00%
413080 - New/reclassified positions	:	\$0.00	\$206,940.00	\$206,940.00	0.00%
421000 - Social security	\$24,40	07.10	\$45,899.42	\$21,492.32	53.18%
422000 - Retirement	\$35,34	41.27	\$66,481.05	\$31,139.78	53.16%
423101 - Health insurance	\$33,99	50.00	\$81,793.38	\$47,843.38	41.51%
423102 - Dental	\$3,30	61.50	\$6,998.82	\$3,637.32	48.03%
423104 - Disability	\$1,0	75.34	\$1,707.73	\$632.39	62.97%
423105 - Life	\$7	75.00	\$1,391.33	\$616.33	55.70%
424000 - Workers compensation	\$30	02.61	\$3,686.23	\$3,383.62	8.21%
	TOTAL \$430,30	50.45	\$1,014,890.31	\$584,529.86	42.40%
001 COUNTY FLEET					
412030 - Regular employees	\$222,3	76.73	\$469,613.33	\$247,236.60	47.35%
412035 - Overtime	!	\$0.00	\$1,000.00	\$1,000.00	0.00%
413050 - Part-time	\$3,04	40.00	\$20,000.00	\$16,960.00	15.20%
413075 - Compensation program	!	\$0.00	\$13,960.00	\$13,960.00	0.00%
421000 - Social security	\$16,69	57.45	\$38,599.86	\$21,942.41	43.15%
422000 - Retirement	\$24,80	51.72	\$55,875.53	\$31,013.81	44.49%
423101 - Health insurance	\$42,68	30.00	\$93,478.15	\$50,798.15	45.66%
423102 - Dental	\$3,6	52.00	\$7,998.65	\$4,346.65	45.66%
423104 - Disability	\$8.	54.96	\$1,597.37	\$742.41	53.52%
423105 - Life	\$74	41.30	\$1,571.19	\$829.89	47.18%
424000 - Workers compensation	\$2,3	72.58	\$19,856.73	\$17,484.15	11.95%
·					



Clerk

FISCAL YEAR 2024 | 2nd QUARTER

	TOTAL	\$317,236.74	\$723,550.82	\$406,314.08	43.84%
001 CONSTITUENT SERVICES					
412030 - Regular employees		\$38,787.30	\$82,362.00	\$43,574.70	47.09%
413050 - Part-time		\$0.00	\$20,000.00	\$20,000.00	0.00%
413075 - Compensation program		\$0.00	\$23,000.00	\$23,000.00	0.00%
421000 - Social security		\$2,851.49	\$9,590.19	\$6,738.70	29.73%
422000 - Retirement		\$4,099.59	\$12,346.63	\$8,247.04	33.20%
423101 - Health insurance		\$3,880.00	\$11,684.77	\$7,804.77	33.21%
423102 - Dental		\$332.00	\$999.83	\$667.83	33.21%
423104 - Disability		\$104.04	\$254.27	\$150.23	40.92%
423105 - Life		\$62.00	\$198.76	\$136.76	31.19%
424000 - Workers compensation		\$40.47	\$1,511.95	\$1,471.48	2.68%
	TOTAL	\$50,156.89	\$161,948.40	\$111,791.51	30.97%
102 WEED CONTROL					
412030 - Regular employees		\$71,689.83	\$156,636.12	\$84,946.29	45.77%
412035 - Overtime		\$0.00	\$2,500.00	\$2,500.00	0.00%
413050 - Part-time		\$0.00	\$18,500.00	\$18,500.00	0.00%
413060 - Temporary		\$0.00	\$0.00	\$0.00	0.00%
413075 - Compensation program		\$0.00	\$3,210.00	\$3,210.00	0.00%
421000 - Social security		\$5,338.31	\$13,834.73	\$8,496.42	38.59%
422000 - Retirement		\$8,014.93	\$18,726.90	\$10,711.97	42.80%
423101 - Health insurance		\$16,005.00	\$35,054.31	\$19,049.31	45.66%
423102 - Dental		\$1,369.50	\$2,999.49	\$1,629.99	45.66%
423104 - Disability		\$294.44	\$554.09	\$259.65	53.14%
423105 - Life		\$245.20	\$583.01	\$337.81	42.06%
424000 - Workers compensation		\$1,481.66	\$8,810.85	\$7,329.19	16.82%
	TOTAL	\$104,438.87	\$261,409.50	\$156,970.63	39.95%
106 COUNTY FAIR					
412030 - Regular employees		\$218,440.39	\$442,649.74	\$224,209.35	49.35%
412035 - Overtime		\$0.00	\$7,000.00	\$7,000.00	0.00%
413060 - Temporary		\$0.00	\$12,500.00	\$12,500.00	0.00%
413075 - Compensation program		\$0.00	\$34,407.00	\$34,407.00	0.00%
413080 - New/reclassified positions		\$0.00	\$26,004.00	\$26,004.00	0.00%
421000 - Social security		\$16,277.13	\$37,986.59	\$21,709.46	42.85%
422000 - Retirement		\$24,144.10	\$56,080.59	\$31,936.49	43.05%
423101 - Health insurance		\$42,195.00	\$93,478.15	\$51,283.15	45.14%
423102 - Dental		\$3,610.50	\$7,998.65	\$4,388.15	45.14%
423104 - Disability		\$830.72	\$1,535.15	\$704.43	54.11%
		7000.7 L	φ±,000.±0	φ, ο 1. 15	
423105 - Life		\$712.15	\$1,538.68	\$826.53	46.28%
423105 - Life 424000 - Workers compensation		·		•	
	TOTAL	\$712.15	\$1,538.68	\$826.53	46.28%
	TOTAL	\$712.15 \$2,656.40	\$1,538.68 \$22,324.51	\$826.53 \$19,668.11	46.28% 11.90%
424000 - Workers compensation	TOTAL	\$712.15 \$2,656.40	\$1,538.68 \$22,324.51	\$826.53 \$19,668.11	46.28% 11.90%
424000 - Workers compensation 108 PARKS AND RECREATION	TOTAL	\$712.15 \$2,656.40 \$308,866.39	\$1,538.68 \$22,324.51 \$743,503.05	\$826.53 \$19,668.11 \$434,636.66	46.28% 11.90% 41.54%
424000 - Workers compensation 108 PARKS AND RECREATION 412030 - Regular employees	TOTAL	\$712.15 \$2,656.40 \$308,866.39 \$170,576.23	\$1,538.68 \$22,324.51 \$743,503.05 \$368,392.52	\$826.53 \$19,668.11 \$434,636.66 \$197,816.29	46.28% 11.90% 41.54% 46.30%





·		•			
413080 - New/reclassified positions		\$0.00	\$99,072.00	\$99,072.00	0.00%
421000 - Social security		\$18,591.37	\$48,694.51	\$30,103.14	38.18%
422000 - Retirement		\$19,064.93	\$45,682.26	\$26,617.33	41.73%
423101 - Health insurance		\$30,070.00	\$70,108.62	\$40,038.62	42.89%
423102 - Dental		\$2,407.00	\$5,998.98	\$3,591.98	40.12%
423104 - Disability		\$632.02	\$1,235.37	\$603.35	51.16%
423105 - Life		\$513.50	\$1,152.65	\$639.15	44.55%
424000 - Workers compensation		\$5,786.46	\$27,266.96	\$21,480.50	21.22%
	TOTAL	\$325,790.67	\$935,740.88	\$609,950.21	34.82%
112 PEST CONTROL					
412030 - Regular employees		\$60,369.13	\$131,544.00	\$71,174.87	45.89%
412035 - Overtime		\$0.00	\$2,500.00	\$2,500.00	0.00%
413050 - Part-time		\$0.00	\$18,500.00	\$18,500.00	0.00%
413075 - Compensation program		\$0.00	\$6,576.00	\$6,576.00	0.00%
421000 - Social security		\$4,497.10	\$12,172.68	\$7,675.58	36.94%
422000 - Retirement		\$6,731.62	\$16,262.06	\$9,530.44	41.39%
423101 - Health insurance		\$14,065.00	\$35,054.31	\$20,989.31	40.12%
423102 - Dental		\$1,203.50	\$2,999.49	\$1,795.99	40.12%
423104 - Disability		\$240.56	\$496.18	\$255.62	48.48%
423105 - Life		\$223.10	\$523.20	\$300.10	42.64%
424000 - Workers compensation		\$820.95	\$5,493.92	\$4,672.97	14.94%
	TOTAL	\$88,150.96	\$232,121.84	\$143,970.88	37.98%
122 TREATMENT COURTS					
412030 - Regular employees		\$97,594.32	\$206,929.78	\$109,335.46	47.16%
413050 - Part-time		\$17,297.46	\$66,316.60	\$49,019.14	26.08%
413075 - Compensation program		\$0.00	\$6,137.00	\$6,137.00	0.00%
421000 - Social security		\$8,715.39	\$21,372.83	\$12,657.44	40.78%
422000 - Retirement		\$10,911.15	\$24,564.05	\$13,652.90	44.42%
423101 - Health insurance		\$16,005.00	\$35,054.31	\$19,049.31	45.66%
423102 - Dental		\$1,369.50	\$2,999.49	\$1,629.99	45.66%
423104 - Disability		\$353.92	\$670.15	\$316.23	52.81%
423105 - Life		\$279.00	\$596.28	\$317.28	46.79%
424000 - Workers compensation		\$377.73	\$2,690.68	\$2,312.95	14.04%
	TOTAL	\$152,903.47	\$367,331.17	\$214,427.70	41.63%
ENT ENTERPRISE FUNDS					
412030 - Regular employees		\$689,275.23	\$1,598,213.87	\$908,938.64	43.13%
412035 - Overtime		\$7,433.54	\$25,000.00	\$17,566.46	29.73%
413050 - Part-time		\$0.00	\$5,000.00	\$5,000.00	0.00%
413075 - Compensation program		\$0.00	\$48,641.00	\$48,641.00	0.00%
421000 - Social security		\$50,881.92	\$128,279.40	\$77,397.48	39.66%
422000 - Retirement		\$77,892.03	\$192,999.72	\$115,107.69	40.36%
423101 - Health insurance		\$136,770.00	\$350,543.08	\$213,773.08	39.02%
423102 - Dental		\$11,993.50	\$29,994.92	\$18,001.42	39.99%
423104 - Disability		\$2,704.35	\$5,593.36	\$2,889.01	48.35%
423105 - Life		\$2,340.65	\$5,460.22	\$3,119.57	42.87%
424000 - Workers compensation		\$16,417.63	\$69,625.74	\$53,208.11	23.58%
•			,	•	




FISCAL YEAR 2024 | 2nd QUARTER

Report Run Date: 4/25/2024 7:12:12 AM

\$995,708.85

\$2,459,351.31

TOTAL



SSESSOR		YTD EXPENDED	BUDGET	BALANCE	% EXPENDED
001 MOTOR VEHICLE					
411010 - Elected officials		\$0.00	\$16,904.88	\$16,904.88	0.00%
412030 - Regular employees		\$488,430.15	\$1,055,978.43	\$567,548.28	46.25%
412035 - Overtime		\$234.49	\$5,000.00	\$4,765.51	4.69%
413050 - Part-time		\$7,490.16	\$73,000.00	\$65,509.84	10.26%
413060 - Temporary		\$8,113.50	\$0.00	(\$8,113.50)	0.00%
413075 - Compensation program		\$0.00	\$26,627.00	\$26,627.00	0.009
421000 - Social security		\$37,257.16	\$90,079.54	\$52,822.38	41.36%
422000 - Retirement		\$54,632.84	\$127,334.95	\$72,702.11	42.90%
423101 - Health insurance		\$128,040.00	\$283,939.89	\$155,899.89	45.09%
423102 - Dental		\$10,956.00	\$24,295.89	\$13,339.89	45.09%
423104 - Disability		\$2,128.80	\$3,979.21	\$1,850.41	53.50%
423105 - Life		\$1,933.20	\$4,099.53	\$2,166.33	47.169
424000 - Workers compensation		\$483.60	\$7,705.74	\$7,222.14	6.289
	TOTAL	\$739,699.90	\$1,718,945.06	\$979,245.16	43.039
103 REAPPRAISAL					
411010 - Elected officials		\$53,370.24	\$95,794.30	\$42,424.06	55.719
412030 - Regular employees		\$1,093,208.24	\$2,443,346.70	\$1,350,138.46	44.749
412035 - Overtime		\$794.52	\$10,000.00	\$9,205.48	7.959
413050 - Part-time		\$15,897.00	\$20,000.00	\$4,103.00	79.499
413060 - Temporary		\$4,608.00	\$10,000.00	\$5,392.00	46.089
413075 - Compensation program		\$0.00	\$83,789.00	\$83,789.00	0.00%
413080 - New/reclassified positions		\$0.00	\$105,132.00	\$105,132.00	0.009
421000 - Social security		\$86,664.78	\$203,714.14	\$117,049.36	42.549
422000 - Retirement		\$127,943.90	\$303,724.84	\$175,780.94	42.129
423101 - Health insurance		\$199,820.00	\$475,570.11	\$275,750.11	42.029
423102 - Dental		\$17,596.00	\$40,693.11	\$23,097.11	43.249
423104 - Disability		\$4,289.19	\$8,464.19	\$4,175.00	50.679
423105 - Life		\$3,479.90	\$7,825.86	\$4,345.96	44.479
424000 - Workers compensation		\$7,375.40	\$42,061.25	\$34,685.85	17.539
	TOTAL	\$1,615,047.17	\$3,850,115.50	\$2,235,068.33	41.959
LERK		YTD EXPENDED	BUDGET	BALANCE	% EXPENDED

CLERK	YTD EXPENDED	BUDGET	BALANCE	% EXPENDED
001 AUDITOR	'			_
411010 - Elected officials	\$14,075.91	\$79,658.60	\$65,582.69	17.67%
412030 - Regular employees	\$292,681.50	\$675,699.00	\$383,017.50	43.32%
412035 - Overtime	\$491.41	\$0.00	(\$491.41)	0.00%
413050 - Part-time	\$0.00	\$15,000.00	\$15,000.00	0.00%
413060 - Temporary	\$6,186.54	\$0.00	(\$6,186.54)	0.00%
413075 - Compensation program	\$0.00	\$20,345.00	\$20,345.00	0.00%
421000 - Social security	\$23,048.83	\$60,488.75	\$37,439.92	38.10%
422000 - Retirement	\$32,736.68	\$89,409.25	\$56,672.57	36.61%
423101 - Health insurance	\$46,560.00	\$116,964.54	\$70,404.54	39.81%



The District Court

FISCAL YEAR 2024 | 2nd QUARTER

		, = = = : : : = = : : : : : : : : : : :			
423102 - Dental		\$3,984.00	\$10,008.31	\$6,024.31	39.81%
423104 - Disability		\$1,033.69	\$2,376.48	\$1,342.79	43.50%
423105 - Life		\$800.25	\$1,989.29	\$1,189.04	40.23%
424000 - Workers compensation		\$296.24	\$3,993.42	\$3,697.18	7.42%
	TOTAL	\$421,895.05	\$1,075,932.63	\$654,037.58	39.21%
001 RECORDER					
412030 - Regular employees		\$185,082.34	\$390,870.26	\$205,787.92	47.35%
412035 - Overtime		\$169.55	\$0.00	(\$169.55)	0.00%
413075 - Compensation program		\$0.00	\$11,621.00	\$11,621.00	0.00%
421000 - Social security		\$14,092.32	\$30,790.58	\$16,698.26	45.77%
422000 - Retirement		\$20,711.39	\$46,402.70	\$25,691.31	44.63%
423101 - Health insurance		\$48,015.00	\$105,162.92	\$57,147.92	45.66%
423102 - Dental		\$4,108.50	\$8,998.48	\$4,889.98	45.66%
423104 - Disability		\$803.36	\$1,461.11	\$657.75	54.98%
, 423105 - Life		\$702.40	\$1,510.22	\$807.82	46.51%
424000 - Workers compensation		\$175.16	\$1,883.06	\$1,707.90	9.30%
pe	TOTAL	\$273,860.02	\$598,700.34	\$324,840.32	45.74%
001 ELECTIONS		<i>4-10,000.01</i>	, , , , , , , , , , , , , , , , , , , 	401 1,0 10101	1017 170
412030 - Regular employees		\$45,977.88	\$117,419.10	\$71,441.22	39.16%
412035 - Overtime		\$6,473.04	\$10,000.00	\$3,526.96	64.73%
413060 - Temporary		\$39,453.17	\$100,000.00	\$60,546.83	39.45%
413075 - Compensation program		\$0.00	\$3,178.00	\$3,178.00	0.00%
413080 - New/reclassified positions		\$0.00	\$168,024.00	\$168,024.00	0.00%
421000 - Social security		\$7,164.99	\$17,640.68	\$108,024.00	40.62%
422000 - Social Security		\$5,279.48	\$15,150.45	\$9,870.97	34.85%
423101 - Health insurance		\$9,215.00		\$9,870.97	
423101 - Health insurance		\$9,213.00 \$788.50	\$23,369.54		39.43% 39.43%
			\$1,999.66	\$1,211.16	
423104 - Disability		\$164.62	\$399.38	\$234.76	41.22%
423105 - Life		\$151.40	\$383.06	\$231.66	39.52%
424000 - Workers compensation		\$201.59	\$3,582.07	\$3,380.48	5.63%
	TOTAL	\$114,869.67	\$461,145.94	\$346,276.27	24.91%
104 DISTRICT COURT			4	4	
412030 - Regular employees		\$3,236,079.35	\$7,493,442.17	\$4,257,362.82	43.19%
412035 - Overtime		\$4,877.82	\$30,000.00	\$25,122.18	16.26%
413050 - Part-time		\$108,609.36	\$349,861.98	\$241,252.62	31.04%
413060 - Temporary		\$32,361.01	\$8,640.00	(\$23,721.01)	374.55%
413075 - Compensation program		\$0.00	\$238,204.00	\$238,204.00	0.00%
413080 - New/reclassified positions		\$0.00	\$170,532.00	\$170,532.00	0.00%
421000 - Social security		\$251,407.95	\$621,191.33	\$369,783.38	40.47%
422000 - Retirement		\$372,054.69	\$926,343.75	\$554,289.06	40.16%
423101 - Health insurance		\$635,835.00	\$1,624,182.92	\$988,347.92	39.15%
423102 - Dental		\$55,900.50	\$138,976.48	\$83,075.98	40.22%
422104 Disability			62644507	612 467 06	40.400/
423104 - Disability		\$12,678.01	\$26,145.97	\$13,467.96	48.49%
423105 - Life		\$12,678.01 \$11,054.45	\$26,145.97 \$26,024.74	\$13,467.96 \$14,970.29	48.49% 42.48%
,		• •			





412030 - Regular employees \$72,165.06 \$153,819.83 \$81, 412035 - Overtime \$1,707.84 \$30,000.00 \$28,		
412035 - Overtime \$1,707.84 \$30,000.00 \$28,	,992.90)	107.63%
	,654.77	46.92%
440075 0 11	3,292.16	5.69%
413075 - Compensation program \$0.00 \$4,210.00 \$4,	,210.00	0.00%
413080 - New/reclassified positions \$0.00 \$15,000.00 \$15,	,000.00	0.00%
421000 - Social security \$8,709.26 \$17,385.75 \$8,	3,676.49	50.09%
422000 - Retirement \$12,980.04 \$26,477.54 \$13,	3,497.50	49.02%
423101 - Health insurance \$19,885.00 \$38,910.28 \$19,	,025.28	51.10%
423102 - Dental \$1,701.50 \$3,329.44 \$1,	L,627.94	51.10%
423104 - Disability \$405.42 \$657.05 \$	\$251.63	61.70%
423105 - Life \$311.50 \$617.79 \$	\$306.29	50.42%
424000 - Workers compensation \$124.05 \$1,712.99 \$1,	,588.94	7.24%
·	,138.09	48.35%
CORONER YTD EXPENDED BUDGET BAL	LANCE	% EXPENDED
001 CORONER		
411010 - Elected officials \$47,774.04 \$100,881.93 \$53,	3,107.89	47.36%
412030 - Regular employees \$207,928.98 \$445,473.76 \$237,	,544.78	46.68%
413050 - Part-time \$1,967.58 \$8,424.00 \$6,	5,456.42	23.36%
413075 - Compensation program \$0.00 \$17,149.00 \$17,	,149.00	0.00%
421000 - Social security \$18,172.42 \$42,306.38 \$24,	,133.96	42.95%
422000 - Retirement \$28,587.54 \$64,974.53 \$36,	5,386.99	44.00%
423101 - Health insurance \$31,040.00 \$70,108.62 \$39,	,068.62	44.27%
423102 - Dental \$2,656.00 \$5,998.98 \$3,	3,342.98	44.27%
423104 - Disability \$743.32 \$1,483.90 \$	\$740.58	50.09%
423105 - Life \$542.50 \$1,192.57 \$	\$650.07	45.49%
424000 - Workers compensation \$5,687.90 \$26,381.97 \$20,	,694.07	21.56%
TOTAL \$345,100.28 \$784,375.64 \$439,	,275.36	44.00%
PROSECUTING ATTORNEY YTD EXPENDED BUDGET BAL	LANCE	% EXPENDED
001 PROSECUTING ATTORNEY	5,724.62	
		47.36%
411010 - Elected officials \$78,014.40 \$164,739.02 \$86,	3,443.44	
411010 - Elected officials \$78,014.40 \$164,739.02 \$86, 412030 - Regular employees \$3,140,258.17 \$6,653,701.61 \$3,513,	3,443.44	47.20%
411010 - Elected officials \$78,014.40 \$164,739.02 \$86, 412030 - Regular employees \$3,140,258.17 \$6,653,701.61 \$3,513, 412035 - Overtime \$0.00 \$10,000.00 \$10,000.00		47.20% 0.00%
411010 - Elected officials \$78,014.40 \$164,739.02 \$86, 412030 - Regular employees \$3,140,258.17 \$6,653,701.61 \$3,513, 412035 - Overtime \$0.00 \$10,000.00 \$10, 413050 - Part-time \$6,446.02 \$35,004.00 \$28,	0,000.00	47.20% 0.00% 18.42%
411010 - Elected officials \$78,014.40 \$164,739.02 \$86,647,739.02 \$86,647,739.02 \$86,647,739.02 \$86,647,739.02 \$86,647,739.02 \$10,000.00 \$31,140,258.17 \$6,653,701.61 \$3,513,000.00 \$10,000.00 \$10,000.00 \$10,000.00 \$10,000.00 \$10,000.00 \$28,000.00 \$28,000.00 \$35,000.00 \$29,000.00 \$29,000.00 \$29,000.00 \$29,000.00 \$29,000.00 \$29,000.00 \$29,000.00 \$29,000.00 \$29,000.00 \$29,000.00 \$29,000.00 \$29,000.00 \$20,000.00),000.00 3,557.98	47.20% 0.00% 18.42% 14.50%
411010 - Elected officials \$78,014.40 \$164,739.02 \$86, 412030 - Regular employees \$3,140,258.17 \$6,653,701.61 \$3,513, 412035 - Overtime \$0.00 \$10,000.00 \$10, 413050 - Part-time \$6,446.02 \$35,004.00 \$28, 413060 - Temporary \$5,075.96 \$35,004.00 \$29, 413075 - Compensation program \$0.00 \$184,409.00 \$184,	0,000.00 8,557.98 9,928.04	47.20% 0.00% 18.42% 14.50% 0.00%
411010 - Elected officials \$78,014.40 \$164,739.02 \$86, 412030 - Regular employees \$3,140,258.17 \$6,653,701.61 \$3,513, 412035 - Overtime \$0.00 \$10,000.00 \$10, 413050 - Part-time \$6,446.02 \$35,004.00 \$28, 413060 - Temporary \$5,075.96 \$35,004.00 \$29, 413075 - Compensation program \$0.00 \$184,409.00 \$184, 413080 - New/reclassified positions \$0.00 \$249,096.00 \$249,	0,000.00 8,557.98 9,928.04 1,409.00	47.20% 0.00% 18.42% 14.50% 0.00%
411010 - Elected officials \$78,014.40 \$164,739.02 \$86, 412030 - Regular employees \$3,140,258.17 \$6,653,701.61 \$3,513, 412035 - Overtime \$0.00 \$10,000.00 \$10, 413050 - Part-time \$6,446.02 \$35,004.00 \$28, 413060 - Temporary \$5,075.96 \$35,004.00 \$29, 413075 - Compensation program \$0.00 \$184,409.00 \$184, 413080 - New/reclassified positions \$0.00 \$249,096.00 \$249, 421000 - Social security \$240,768.90 \$541,838.61 \$301,	0,000.00 3,557.98 0,928.04 1,409.00 0,096.00	47.20% 0.00% 18.42% 14.50% 0.00% 44.44%
411010 - Elected officials \$78,014.40 \$164,739.02 \$86, 412030 - Regular employees \$3,140,258.17 \$6,653,701.61 \$3,513, 412035 - Overtime \$0.00 \$10,000.00 \$10, 413050 - Part-time \$6,446.02 \$35,004.00 \$28, 413060 - Temporary \$5,075.96 \$35,004.00 \$29, 413075 - Compensation program \$0.00 \$184,409.00 \$184, 413080 - New/reclassified positions \$0.00 \$249,096.00 \$249, 421000 - Social security \$240,768.90 \$541,838.61 \$301, 422000 - Retirement \$355,799.93 \$812,963.19 \$457,	0,000.00 8,557.98 9,928.04 1,409.00 9,096.00 1,069.71	47.20% 0.00% 18.42% 14.50% 0.00% 44.44% 43.77%
411010 - Elected officials \$78,014.40 \$164,739.02 \$86,641,2030 \$86,641,2030 \$164,739.02 \$86,641,2030 \$10,000.00 \$13,513,203 \$10,000.00 \$10,000.00 \$10,000.00 \$10,000.00 \$10,000.00 \$10,000.00 \$10,000.00 \$10,000.00 \$10,000.00 \$10,000.00 \$10,000.00 \$10,000.00 \$10,000.00 \$10,000.00 \$10,000.00 \$28,000.00 \$28,000.00 \$28,000.00 \$29,000.00 \$29,000.00 \$29,000.00 \$29,000.00 \$184,409.00 \$184,000.00 \$184,000.00 \$184,000.00 \$184,000.00 \$184,000.00 \$10,000.00 \$249,000.00 <	0,000.00 8,557.98 9,928.04 1,409.00 9,096.00 1,069.71 7,163.26	47.20% 0.00% 18.42% 14.50% 0.00% 44.44% 43.77% 42.73%
411010 - Elected officials \$78,014.40 \$164,739.02 \$86,6420 412030 - Regular employees \$3,140,258.17 \$6,653,701.61 \$3,513,410,258.17 412035 - Overtime \$0.00 \$10,000.00 \$10,000.00 413050 - Part-time \$6,446.02 \$35,004.00 \$28,413060 - Temporary 413075 - Compensation program \$0.00 \$184,409.00 \$184,409.00 413080 - New/reclassified positions \$0.00 \$249,096.00 \$249,410.00 421000 - Social security \$240,768.90 \$541,838.61 \$301,422.000 422000 - Retirement \$355,799.93 \$812,963.19 \$457,423.01 423101 - Health insurance \$439,410.00 \$1,028,259.69 \$588,423.02 423102 - Dental \$38,678.00 \$87,985.11 \$49,423.02	0,000.00 8,557.98 9,928.04 1,409.00 9,096.00 1,069.71 7,163.26 3,849.69	47.20%
411010 - Elected officials \$78,014.40 \$164,739.02 \$86, 412030 - Regular employees \$3,140,258.17 \$6,653,701.61 \$3,513, 412035 - Overtime \$0.00 \$10,000.00 \$10, 413050 - Part-time \$6,446.02 \$35,004.00 \$28, 413060 - Temporary \$5,075.96 \$35,004.00 \$29, 413075 - Compensation program \$0.00 \$184,409.00 \$184, 413080 - New/reclassified positions \$0.00 \$249,096.00 \$249, 421000 - Social security \$240,768.90 \$541,838.61 \$301, 422000 - Retirement \$355,799.93 \$812,963.19 \$457, 423101 - Health insurance \$439,410.00 \$1,028,259.69 \$588, 423102 - Dental \$38,678.00 \$87,985.11 \$49, 423104 - Disability \$10,679.64 \$21,174.03 \$10,	0,000.00 8,557.98 9,928.04 1,409.00 0,096.00 1,069.71 7,163.26 8,849.69	47.20% 0.00% 18.42% 14.50% 0.00% 0.00% 44.44% 43.77% 42.73% 43.96%







107211	Report Run Date: 4/	25/2024 /:12:12 AIV			and Re
	TOTAL	\$4,327,270.08	\$9,876,816.31	\$5,549,546.23	43.81%
SHERIFF		YTD EXPENDED	BUDGET	BALANCE	% EXPENDED
001 EMERGENCY MANAGEMENT					
412030 - Regular employees		\$66,592.52	\$142,894.37	\$76,301.85	46.60%
413075 - Compensation program		\$0.00	\$2,710.00	\$2,710.00	0.00%
421000 - Social security		\$4,782.46	\$11,138.73	\$6,356.27	42.94%
422000 - Retirement		\$7,445.06	\$18,585.49	\$11,140.43	40.06%
423101 - Health insurance		\$11,155.00	\$23,369.54	\$12,214.54	47.73%
423102 - Dental		\$954.50	\$1,999.66	\$1,045.16	47.73%
423104 - Disability		\$227.77	\$458.17	\$230.40	49.719
423105 - Life		\$170.50	\$397.52	\$227.02	42.89%
424000 - Workers compensation		\$62.93	\$4,545.96	\$4,483.03	1.389
	TOTAL	\$91,390.74	\$206,099.44	\$114,708.70	44.349
001 JUVENILE CENTER					
412030 - Regular employees		\$975,559.64	\$1,966,610.57	\$991,050.93	49.619
412032 - Extended shift		\$0.00	\$86,532.00	\$86,532.00	0.009
412035 - Overtime		\$6,909.67	\$54,132.00	\$47,222.33	12.76
412040 - Holiday pay		\$0.00	\$80,076.00	\$80,076.00	0.00
413050 - Part-time		\$23,222.06	\$60,000.00	\$36,777.94	38.70
413075 - Compensation program		\$0.00	\$61,234.00	\$61,234.00	0.00
421000 - Social security		\$74,040.81	\$176,606.72	\$102,565.91	41.92
422000 - Retirement		\$121,599.96	\$298,002.79	\$176,402.83	40.80
423101 - Health insurance		\$184,785.00	\$420,651.69	\$235,866.69	43.93
423102 - Dental		\$15,811.50	\$35,993.91	\$20,182.41	43.93
423104 - Disability		\$3,569.31	\$6,849.75	\$3,280.44	52.11
423105 - Life		\$3,199.55	\$6,973.08	\$3,773.53	45.88
424000 - Workers compensation		\$20,461.18	\$95,884.19	\$75,423.01	21.34
	TOTAL	\$1,429,158.68	\$3,349,546.70	\$1,920,388.02	42.679
115 MOTOR BOAT LICENSE					
412030 - Regular employees		\$69,119.98	\$97,418.35	\$28,298.37	70.95
412035 - Overtime		\$222.45	\$0.00	(\$222.45)	0.009
413065 - Seasonal		\$0.00	\$36,000.00	\$36,000.00	0.00
421000 - Social security		\$5,308.39	\$10,206.50	\$4,898.11	52.01
422000 - Retirement		\$9,194.80	\$11,203.11	\$2,008.31	82.07
423101 - Health insurance		\$9,215.00	\$11,684.77	\$2,469.77	78.86
423102 - Dental		\$747.00	\$999.83	\$252.83	74.71
423104 - Disability		\$214.80	\$289.02	\$74.22	74.32
423105 - Life		\$155.00	\$198.76	\$43.76	77.989
424000 - Workers compensation		\$1,608.18	\$5,568.66	\$3,960.48	28.889
	TOTAL	\$95,785.60	\$173,569.01	\$77,783.41	55.19%
116 JUSTICE					
411010 - Elected officials		\$71,307.84	\$150,576.96	\$79,269.12	47.369
412030 - Regular employees		\$10,952,542.80	\$22,815,337.76	\$11,862,794.96	48.019
412032 - Extended shift		\$0.00	\$210,000.00	\$210,000.00	0.00%
412035 - Overtime		\$213,559.38	\$570,000.00	\$356,440.62	37.47%





FISCAL YEAR 2024 | 2nd QUARTER

Report Run Date: 4	4/25/2024 7:12:12 AM
--------------------	----------------------

412040 - Holiday pay		\$0.00	\$200,000.00	\$200,000.00	0.00%
413050 - Part-time		\$151,668.52	\$678,250.00	\$526,581.48	22.36%
413060 - Temporary		\$0.00	\$40,000.00	\$40,000.00	0.00%
413075 - Compensation program		\$0.00	\$260,901.00	\$260,901.00	0.00%
413080 - New/reclassified positions		\$0.00	\$758,620.00	\$758,620.00	0.00%
421000 - Social security		\$845,336.60	\$1,906,767.53	\$1,061,430.93	44.33%
422000 - Retirement		\$1,406,802.32	\$3,108,458.71	\$1,701,656.39	45.26%
423101 - Health insurance		\$1,584,010.00	\$3,669,017.54	\$2,085,007.54	43.17%
423102 - Dental		\$137,572.50	\$313,946.86	\$176,374.36	43.82%
423104 - Disability		\$36,358.44	\$72,748.05	\$36,389.61	49.98%
423105 - Life		\$27,681.65	\$61,139.56	\$33,457.91	45.28%
424000 - Workers compensation		\$174,002.59	\$840,868.20	\$666,865.61	20.69%
	TOTAL	\$15,600,842.64	\$35,656,632.15	\$20,055,789.51	43.75%
118 EMERGENCY COMMUNICATIONS					
412030 - Regular employees		\$113,173.45	\$236,516.11	\$123,342.66	47.85%
412035 - Overtime		\$561.30	\$0.00	(\$561.30)	0.00%
413075 - Compensation program		\$0.00	\$7,068.00	\$7,068.00	0.00%
421000 - Social security		\$8,530.81	\$18,634.18	\$10,103.37	45.78%
422000 - Retirement		\$12,715.48	\$28,082.85	\$15,367.37	45.28%
423101 - Health insurance		\$16,005.00	\$35,054.31	\$19,049.31	45.66%
423102 - Dental		\$1,369.50	\$2,999.49	\$1,629.99	45.66%
423104 - Disability		\$387.34	\$738.42	\$351.08	52.45%
423105 - Life		\$279.00	\$596.28	\$317.28	46.79%
424000 - Workers compensation		\$106.59	\$1,140.43	\$1,033.84	9.35%
	TOTAL	\$153,128.47	\$330,830.09	\$177,701.62	46.29%
125 CANYON COUNTY DISPATCH					
412030 - Regular employees		\$773,582.06	\$1,715,315.18	\$941,733.12	45.10%
412035 - Overtime		\$44,318.97	\$125,000.00	\$80,681.03	35.46%
413050 - Part-time		\$0.00	\$12,500.00	\$12,500.00	0.00%
413075 - Compensation program		\$0.00	\$74,211.00	\$74,211.00	0.00%
421000 - Social security		\$61,082.62	\$147,417.50	\$86,334.88	41.44%
422000 - Retirement		\$105,394.70	\$253,269.27	\$147,874.57	41.61%
423101 - Health insurance		\$132,405.00	\$338,858.31	\$206,453.31	39.07%
423102 - Dental		\$11,329.50	\$28,995.09	\$17,665.59	39.07%
423104 - Disability		\$2,684.13	\$5,809.46	\$3,125.33	46.20%
423105 - Life		\$2,242.30	\$5,514.59	\$3,272.29	40.66%
424000 - Workers compensation		\$769.16	\$25,833.66	\$25,064.50	2.98%
	TOTAL	\$1,133,808.44	\$2,732,724.07	\$1,598,915.63	41.49%

TREASURER	YTD EXPENDED	BUDGET	BALANCE	% EXPENDED
001 TREASURER	'			
411010 - Elected officials	\$53,977.68	\$113,981.83	\$60,004.15	47.36%
412030 - Regular employees	\$172,600.09	\$394,725.90	\$222,125.81	43.73%
413060 - Temporary	\$0.00	\$5,004.00	\$5,004.00	0.00%
413075 - Compensation program	\$0.00	\$12,208.00	\$12,208.00	0.00%
413080 - New/reclassified positions	\$0.00	\$16,920.00	\$16,920.00	0.00%








TOTAL	\$311,720.37	\$745,932.13	\$434,211.76	41.79%
424000 - Workers compensation	\$200.36	\$2,508.16	\$2,307.80	7.99%
423105 - Life	\$655.70	\$1,494.19	\$838.49	43.88%
423104 - Disability	\$843.85	\$1,665.76	\$821.91	50.66%
423102 - Dental	\$3,237.00	\$7,658.70	\$4,421.70	42.27%
423101 - Health insurance	\$38,315.00	\$89,505.33	\$51,190.33	42.81%
422000 - Retirement	\$25,331.21	\$60,027.39	\$34,696.18	42.20%
421000 - Social security	\$16,559.48	\$40,232.86	\$23,673.38	41.16%
101000 0 11 1	4.0==0.10	4.0.000.00	400 0-0 00	






EXPENSES							
BOARD OF COUNTY COMMISSIONERS	YTD EX	PENDED	BUDGET	BALANCE	% EXPENDED		
001 COMMISSIONERS							
522301 - Document shredding		\$35.00	\$100.00	\$65.00	35.00%		
533310 - Copiers contract		\$362.48	\$1,400.00	\$1,037.52	25.89%		
542203 - Cellular phone		\$1,256.56	\$3,800.00	\$2,543.44	33.07%		
543301 - Advertising		\$3,750.94	\$18,000.00	\$14,249.06	20.84%		
543305 - Postage		\$99.24	\$250.00	\$150.76	39.70%		
545501 - Meals		\$1,258.23	\$2,000.00	\$741.77	62.91%		
545503 - Taxi		\$0.00	\$504.00	\$504.00	0.00%		
545504 - Parking		\$27.00	\$250.00	\$223.00	10.80%		
545505 - Hotel		\$2,008.92	\$3,996.00	\$1,987.08	50.27%		
545507 - Air fare		\$0.00	\$3,500.00	\$3,500.00	0.00%		
545508 - Car rental		\$0.00	\$800.00	\$800.00	0.00%		
546610 - Education and training		\$2,450.00	\$9,504.00	\$7,054.00	25.78%		
546620 - Association dues		\$225.00	\$400.00	\$175.00	56.25%		
546635 - Subscriptions		\$307.19	\$1,500.00	\$1,192.81	20.48%		
548400 - Miscellaneous		\$193.50	\$500.00	\$306.50	38.70%		
548401 - Employee appreciation		\$75.25	\$2,000.00	\$1,924.75	3.76%		
551010 - Office supplies		\$579.22	\$1,400.00	\$820.78	41.37%		
577100 - Computer equipment		\$0.00	\$7,250.00	\$7,250.00	0.00%		
577120 - Small office equipment		\$765.00	\$700.00	(\$65.00)	109.29%		
577121 - Office furniture		\$0.00	\$1,200.00	\$1,200.00	0.00%		
	TOTAL \$	13,393.53	\$59,054.00	\$45,660.47	22.68%		
001 GENERAL							
521115 - Outside auditor	\$	60,000.00	\$155,004.00	\$95,004.00	38.71%		
521120 - Misc professional services		\$859.27	\$0.00	(\$859.27)	0.00%		
546621 - Treasure valley par-dues		\$5,580.00	\$5,580.00	\$0.00	100.00%		
546625 - lac dues	\$	21,775.00	\$23,000.00	\$1,225.00	94.67%		
546626 - COMPASS	\$	62,555.00	\$125,112.00	\$62,557.00	50.00%		
546628 - Valley Regional Transit	\$	50,000.00	\$50,004.00	\$4.00	99.99%		
546631 - Naco dues		\$2,703.00	\$2,750.00	\$47.00	98.29%		
546632 - Water assessment and drain		\$5,000.00	\$5,000.00	\$0.00	100.00%		
547355 - Advocates against family violence	\$	76,953.00	\$76,953.00	\$0.00	100.00%		
548013 - Transcript fees		\$318.50	\$0.00	(\$318.50)	0.00%		
548305 - Veterans service officer	\$	36,500.00	\$36,504.00	\$4.00	99.99%		
548320 - Soil conservation		\$0.00	\$20,004.00	\$20,004.00	0.00%		
	TOTAL \$3	22,243.77	\$499,911.00	\$177,667.23	64.46%		
001 COURTHOUSE							
521101 - Professional consultants		\$0.00	\$20,000.00	\$20,000.00	0.00%		
521106 - Architects		\$0.00	\$25,000.00	\$25,000.00	0.00%		
521120 - Misc professional services		\$8,476.34	\$18,000.00	\$9,523.66	47.09%		
531101 - Water/sewer		64,106.28	\$187,090.00	\$122,983.72	34.26%		
531102 - Irrigation		\$8,295.49	\$22,050.00	\$13,754.51	37.62%		
531103 - Idaho power	\$2	29,293.02	\$627,120.00	\$397,826.98	36.56%		
531104 - Intermountain gas	\$	50,291.37	\$100,500.00	\$50,208.63	50.04%		



FISCAL YEAR 2024 | 2nd QUARTER



	Report Run Date: 4/23/2024 7.12.12 At	VI		
531105 - Propane	\$25.13	\$300.00	\$274.87	8.38%
531108 - Bottled oxygen	\$88.86	\$350.00	\$261.14	25.39%
532203 - Snow plowing	\$0.00	\$2,000.00	\$2,000.00	0.00%
533301 - Service contracts	\$24,029.37	\$62,515.00	\$38,485.63	38.44%
533302 - Elevator maintenance	\$18,405.72	\$52,600.00	\$34,194.28	34.99%
533307 - Misc maintenance services	\$7,258.82	\$65,000.00	\$57,741.18	11.17%
533309 - Fire alarm services	\$24,538.42	\$40,000.00	\$15,461.58	61.35%
533310 - Copiers contract	\$349.06	\$0.00	(\$349.06)	0.00%
534402 - Property rental	\$110.00	\$3,500.00	\$3,390.00	3.14%
534405 - Storage rental	\$55,330.44	\$52,736.25	(\$2,594.19)	104.92%
535501 - Construction contracts	\$4,670.00	\$0.00	(\$4,670.00)	0.00%
542203 - Cellular phone	\$9,981.91	\$28,000.00	\$18,018.09	35.65%
542215 - Satellite equipment	\$3,027.03	\$7,500.00	\$4,472.97	40.36%
543301 - Advertising	\$95.76	\$300.00	\$204.24	31.92%
543305 - Postage	\$29.13	\$250.00	\$220.87	11.65%
543308 - Freight charges	\$91.30	\$1,200.00	\$1,108.70	7.61%
545501 - Meals	\$1,350.37	\$2,004.00	\$653.63	67.38%
545503 - Taxi	\$0.00	\$250.00	\$250.00	0.00%
545504 - Parking	\$35.00	\$96.00	\$61.00	36.46%
545505 - Hotel	\$169.10	\$2,004.00	\$1,834.90	8.44%
545507 - Air fare	\$0.00	\$2,000.00	\$2,000.00	0.00%
546610 - Education and training	\$11,098.45	\$11,600.00	\$501.55	95.68%
546635 - Subscriptions	\$44.95	\$500.00	\$455.05	8.99%
548400 - Miscellaneous	\$41.13	\$996.00	\$954.87	4.13%
548401 - Employee appreciation	\$0.00	\$504.00	\$504.00	0.00%
548411 - Risk assessments	\$237.00	\$0.00	(\$237.00)	0.00%
551010 - Office supplies	\$328.26	\$1,600.00	\$1,271.74	20.52%
554400 - Hvac systems	\$30,514.07	\$70,000.00	\$39,485.93	43.59%
554401 - Building supplies and materials	\$33,043.24	\$95,004.00	\$61,960.76	34.78%
554402 - Ground maintenance supplies	\$54,229.48	\$111,000.00	\$56,770.52	48.86%
554403 - Repair and maint supplies	\$1,657.88	\$30,000.00	\$28,342.12	5.53%
554404 - Keys and locks	\$7,759.28	\$7,500.00	(\$259.28)	103.46%
554405 - Security systems	\$5,154.88	\$28,500.00	\$23,345.12	18.09%
554410 - Janitorial supplies	\$34,374.63	\$63,000.00	\$28,625.37	54.56%
554418 - Jail repair & maint supplies	\$55,382.88	\$80,000.00	\$24,617.12	69.23%
554420 - Shop supplies	\$25,621.44	\$42,000.00	\$16,378.56	61.00%
554438 - Batteries	\$5,557.32	\$3,500.00	(\$2,057.32)	158.78%
554440 - Small tools	\$2,838.12	\$13,000.00	\$10,161.88	21.83%
554445 - Uniforms	\$7,901.70	\$9,000.00	\$1,098.30	87.80%
554455 - Pest supplies	\$7,561.56	\$20,000.00	\$12,438.44	37.81%
554460 - Training supplies	\$24.71	\$0.00	(\$24.71)	0.00%
554491 - SWIJDC repair & maint supplies	\$42,717.92	\$45,000.00	\$2,282.08	94.93%
577100 - Computer equipment	\$387.99	\$8,650.00	\$8,262.01	4.49%
577110 - Computer equipment	\$4,134.00	\$7,500.00	\$3,366.00	55.12%
577121 - Office furniture	\$74,13	\$0.00	(\$74.19)	0.00%
680220 - Office buildings	\$14,501.50	\$0.00	(\$14,501.50)	0.00%
555220 Since buildings	Ç17,501.50	50.00	(717,501.50)	3.0076
	D 20 - (42			





FISCAL YEAR 2024 | 2nd QUARTER

	Report Ruil Date. 4/23	7/2024 7.12.12 AIVI			
680340 - Other improvements		\$37,795.29	\$8,670.00	(\$29,125.29)	435.93%
680410 - Machinery		\$7,500.00	\$31,500.00	\$24,000.00	23.81%
682260 - Jail buildings		\$18,925.00	\$0.00	(\$18,925.00)	0.00%
683270 - Capital improvements contracts		\$116,039.31	\$1,592,292.00	\$1,476,252.69	7.29%
683340 - Other improvements		\$0.00	\$25,000.00	\$25,000.00	0.00%
684110 - Machinery		\$41,373.00	\$0.00	(\$41,373.00)	0.00%
684375 - Jail equipment		\$87,102.50	\$0.00	(\$87,102.50)	0.00%
	TOTAL	\$1,163,969.60	\$3,628,681.25	\$2,464,711.65	32.08%
001 DEVELOPMENT SERVICES					
521101 - Professional consultants		\$0.00	\$105,000.00	\$105,000.00	0.00%
521109 - Engineers		\$13,175.00	\$40,000.00	\$26,825.00	32.94%
521120 - Misc professional services		\$1,367.10	\$15,996.00	\$14,628.90	8.55%
521154 - Marketing		\$0.00	\$3,500.00	\$3,500.00	0.00%
521212 - Abatement		\$9,800.00	\$25,000.00	\$15,200.00	39.20%
522301 - Document shredding		\$120.00	\$625.00	\$505.00	19.20%
533301 - Service contracts		\$58,123.37	\$91,896.00	\$33,772.63	63.25%
533307 - Misc maintenance services		\$96.77	\$0.00	(\$96.77)	0.00%
533310 - Copiers contract		\$4,147.86	\$9,500.00	\$5,352.14	43.66%
534407 - Misc rental		\$289.43	\$500.00	\$210.57	57.89%
542203 - Cellular phone		\$2,562.54	\$8,600.00	\$6,037.46	29.80%
543301 - Advertising		\$2,209.97	\$9,000.00	\$6,790.03	24.56%
543302 - Personnel advertising		\$150.00	\$0.00	(\$150.00)	0.00%
543305 - Postage		\$5,133.84	\$9,996.00	\$4,862.16	51.36%
544401 - Printing		\$0.00	\$504.00	\$504.00	0.00%
545501 - Meals		\$1,585.01	\$4,500.00	\$2,914.99	35.22%
545504 - Parking		\$229.00	\$250.00	\$21.00	91.60%
545505 - Hotel		\$107.00	\$7,000.00	\$6,893.00	1.53%
545507 - Air fare		\$30.00	\$5,500.00	\$5,470.00	0.55%
546610 - Education and training		\$6,850.18	\$28,500.00	\$21,649.82	24.04%
546620 - Association dues		\$2,532.81	\$8,000.00	\$5,467.19	31.66%
546635 - Subscriptions		\$307.19	\$0.00	(\$307.19)	0.00%
548250 - P&Z comm fees		\$4,050.00	\$13,000.00	\$8,950.00	31.15%
548251 - P&Z comm mileage		\$1,136.12	\$2,500.00	\$1,363.88	45.44%
548401 - Employee appreciation		\$0.00	\$1,650.00	\$1,650.00	0.00%
548411 - Risk assessments		\$95.00	\$0.00	(\$95.00)	0.00%
551010 - Office supplies		\$4,772.47	\$8,004.00	\$3,231.53	59.63%
552220 - Other law books		\$701.81	\$1,500.00	\$798.19	46.79%
554440 - Small tools		\$87.96	\$1,504.00	\$1,416.04	5.85%
554445 - Uniforms		\$0.00	\$3,504.00	\$3,504.00	0.00%
554490 - Misc supplies		\$143.95	\$1,500.00	\$1,356.05	9.60%
577100 - Computer equipment		\$2,768.60	\$17,225.00	\$14,456.40	16.07%
577120 - Small office equipment		\$442.56	\$3,800.00	\$3,357.44	11.65%
577121 - Office furniture		\$1,078.10	\$3,500.00	\$2,421.90	30.80%
	TOTAL	\$124,093.64	\$431,554.00	\$307,460.36	28.76%
001 INFORMATION TECHNOLOGY					
521101 - Professional consultants		\$9,750.00	\$48,500.00	\$38,750.00	20.10%
	5 24	- (42			



The District Court

521120 - Misc professional services	\$3,214.95	\$21,000.00	\$17,785.05	15.31%
521122 - Voice and data wiring	\$0.00	\$2,500.00	\$2,500.00	0.00%
522301 - Document shredding	\$149.00	\$396.00	\$247.00	37.63%
533301 - Service contracts	\$261,937.52	\$891,000.00	\$629,062.48	29.40%
533310 - Copiers contract	\$16,886.28	\$50,004.00	\$33,117.72	33.77%
542201 - Telephone	\$15,493.33	\$36,000.00	\$20,506.67	43.04%
542203 - Cellular phone	\$10,104.28	\$19,000.00	\$8,895.72	53.18%
542205 - Internet	\$33,961.23	\$105,996.00	\$72,034.77	32.04%
543301 - Advertising	\$0.00	\$500.00	\$500.00	0.00%
543305 - Postage	\$105.78	\$504.00	\$398.22	20.99%
543308 - Freight charges	\$435.87	\$1,100.00	\$664.13	39.62%
545501 - Meals	\$1,374.08	\$2,496.00	\$1,121.92	55.05%
545503 - Taxi	\$0.00	\$250.00	\$250.00	0.00%
545504 - Parking	\$0.00	\$250.00	\$250.00	0.00%
545505 - Hotel	\$1,550.64	\$4,500.00	\$2,949.36	34.46%
545507 - Air fare	\$547.04	\$2,796.00	\$2,248.96	19.57%
545508 - Car rental	\$0.00	\$500.00	\$500.00	0.00%
546610 - Education and training	\$11,314.98	\$57,996.00	\$46,681.02	19.51%
548401 - Employee appreciation	\$139.50	\$756.00	\$616.50	18.45%
551010 - Office supplies	\$3,289.21	\$9,996.00	\$6,706.79	32.91%
551120 - Printing supplies	\$7,688.20	\$14,004.00	\$6,315.80	54.90%
551121 - Postage supplies	\$1,519.50	\$2,496.00	\$976.50	60.88%
551130 - Computer supplies	\$6,119.43	\$9,000.00	\$2,880.57	67.99%
551131 - Computer paper	\$56,654.75	\$63,000.00	\$6,345.25	89.93%
554403 - Repair and maint supplies	\$383.29	\$8,004.00	\$7,620.71	4.79%
554405 - Security systems	\$3,350.00	\$9,996.00	\$6,646.00	33.51%
554445 - Uniforms	\$243.92	\$1,000.00	\$756.08	24.39%
577100 - Computer equipment	\$9,721.38	\$45,000.00	\$35,278.62	21.60%
577110 - Software	\$1,823.25	\$120,000.00	\$118,176.75	1.52%
577120 - Small office equipment	\$6,045.33	\$8,496.00	\$2,450.67	71.16%
577121 - Office furniture	\$1,266.93	\$2,000.00	\$733.07	63.35%
577138 - Communications equipment	\$1,635.89	\$60,498.00	\$58,862.11	2.70%
680421 - Computer/networks/software	\$5,000.00	\$30,000.00	\$25,000.00	16.67%
684221 - Computer/networks/software	\$0.00	\$32,000.00	\$32,000.00	0.00%
684240 - Computer equipment	\$0.00	\$189,996.00	\$189,996.00	0.00%
684250 - Communications equipment	\$0.00	\$27,996.00	\$27,996.00	0.00%
TO'	TAL \$471,705.56	\$1,879,526.00	\$1,407,820.44	25.10%
001 HUMAN RESOURCES				
521101 - Professional consultants	\$0.00	\$10,000.00	\$10,000.00	0.00%
521120 - Misc professional services	\$53,469.20	\$95,004.00	\$41,534.80	56.28%
522301 - Document shredding	\$72.00	\$276.00	\$204.00	26.09%
533310 - Copiers contract	\$403.50	\$996.00	\$592.50	40.51%
542203 - Cellular phone	\$489.55	\$2,004.00	\$1,514.45	24.43%
543302 - Personnel advertising	\$0.00	\$500.00	\$500.00	0.00%
543305 - Postage	\$79.68	\$350.00	\$270.32	22.77%
545501 - Meals	\$135.75	\$1,000.00	\$864.25	13.58%



Clerk.

FISCAL YEAR 2024 | 2nd QUARTER

545503 - Taxi		\$0.00	\$100.00	\$100.00	0.00%
545504 - Parking		\$0.00	\$100.00	\$100.00	0.00%
545505 - Hotel		\$0.00	\$2,000.00	\$2,000.00	0.00%
545507 - Air fare		\$0.00	\$2,000.00	\$2,000.00	0.00%
545508 - Car rental		\$0.00	\$150.00	\$150.00	0.00%
546610 - Education and training		\$1,402.74	\$7,000.00	\$5,597.26	20.04%
546620 - Association dues		\$50.00	\$1,000.00	\$950.00	5.00%
548401 - Employee appreciation		\$944.66	\$1,000.00	\$55.34	94.47%
548410 - Employee Wellness		\$200.00	\$2,004.00	\$1,804.00	9.98%
548411 - Risk assessments		\$0.00	\$5,000.00	\$5,000.00	0.00%
551010 - Office supplies		\$463.64	\$2,500.00	\$2,036.36	18.55%
577100 - Computer equipment		\$8,097.24	\$8,796.00	\$698.76	92.06%
577110 - Software		\$169.95	\$0.00	(\$169.95)	0.00%
577120 - Small office equipment		\$266.98	\$2,004.00	\$1,737.02	13.32%
577121 - Office furniture		\$410.71	\$2,004.00	\$1,593.29	20.49%
	TOTAL	\$66,655.60	\$145,788.00	\$79,132.40	45.72%
001 ANIMAL SHELTER					
521120 - Misc professional services		\$83,338.35	\$200,004.00	\$116,665.65	41.67%
533314 - Animal shelter maintenance		\$9,497.96	\$100,000.00	\$90,502.04	9.50%
554402 - Ground maintenance supplies		\$1,460.59	\$0.00	(\$1,460.59)	0.00%
554403 - Repair and maint supplies		\$23.99	\$0.00	(\$23.99)	0.00%
	TOTAL	\$94,320.89	\$300,004.00	\$205,683.11	31.44%
001 COUNTY FLEET					
521156 - Auto maintenance services		\$660.50	\$4,500.00	\$3,839.50	14.68%
531106 - Oil		\$774.24	\$22,000.00	\$21,225.76	3.52%
531107 - Gasoline		\$54.44	\$1,800.00	\$1,745.56	3.02%
531108 - Bottled oxygen		\$253.84	\$750.00	\$496.16	33.85%
533301 - Service contracts		\$20,206.44	\$55,296.00	\$35,089.56	36.54%
533307 - Misc maintenance services		\$3,132.59	\$9,000.00	\$5,867.41	34.81%
533310 - Copiers contract		\$196.80	\$1,000.00	\$803.20	19.68%
533311 - Insurance reimb repairs		\$514.59	\$25,000.00	\$24,485.41	2.06%
533313 - Vehicle licenses		\$1,583.83	\$3,000.00	\$1,416.17	52.79%
534407 - Misc rental		\$0.00	\$2,000.00	\$2,000.00	0.00%
542203 - Cellular phone		\$1,502.21	\$4,900.00	\$3,397.79	30.66%
542220 - Radio equipment		\$0.00	\$1,000.00	\$1,000.00	0.00%
542225 - Radar equipment		\$342.99	\$2,000.00	\$1,657.01	17.15%
543305 - Postage		\$0.00	\$50.00	\$50.00	0.00%
543308 - Freight charges		\$0.00	\$800.00	\$800.00	0.00%
543310 - Ups		\$43.38	\$500.00	\$456.62	8.68%
545501 - Meals		\$0.00	\$1,600.00	\$1,600.00	0.00%
545502 - Mileage		\$2,005.02	\$41,700.00	\$39,694.98	4.81%
545503 - Taxi		\$0.00	\$300.00	\$300.00	0.00%
545504 - Parking		\$0.00	\$100.00	\$100.00	0.00%
545505 - Hotel		\$0.00	\$4,800.00	\$4,800.00	0.00%
545507 - Air fare		\$0.00	\$5,200.00	\$5,200.00	0.00%
545509 - County fuel		\$150,687.35	\$539,004.00	\$388,316.65	27.96%



The District Court

FISCAL YEAR 2024 | 2nd QUARTER

546610 - Education and training		\$534.00	\$4,000.00	\$3,466.00	13.35%
548400 - Miscellaneous		\$13.99	\$996.00	\$982.01	1.40%
548401 - Employee appreciation		\$0.00	\$1,000.00	\$1,000.00	0.00%
551010 - Office supplies		\$691.34	\$750.00	\$58.66	92.18%
551130 - Computer supplies		\$253.56	\$500.00	\$246.44	50.71%
554404 - Keys and locks		\$106.00	\$1,000.00	\$894.00	10.60%
554410 - Janitorial supplies		\$0.00	\$400.00	\$400.00	0.00%
554420 - Shop supplies		\$3,477.50	\$4,000.00	\$522.50	86.94%
554425 - Painting supplies		\$234.79	\$1,000.00	\$765.21	23.48%
554426 - Outside parts		\$3,193.69	\$8,000.00	\$4,806.31	39.92%
554430 - Auto repair supplies		\$31,856.83	\$84,996.00	\$53,139.17	37.48%
554435 - Tires		\$17,043.30	\$53,000.00	\$35,956.70	32.16%
554440 - Small tools		\$1,717.36	\$3,500.00	\$1,782.64	49.07%
554445 - Uniforms		\$3,272.60	\$13,000.00	\$9,727.40	25.17%
554450 - Chemical supplies		\$1,262.44	\$2,400.00	\$1,137.56	52.60%
577100 - Computer equipment		\$1,538.24	\$13,000.00	\$11,461.76	11.83%
577110 - Software		\$0.00	\$4,000.00	\$4,000.00	0.00%
577120 - Small office equipment		\$0.00	\$1,000.00	\$1,000.00	0.00%
577131 - Small equipment		\$4,543.62	\$8,000.00	\$3,456.38	56.80%
577137 - Upfitting vehicles		\$241,703.54	\$253,000.00	\$11,296.46	95.53%
684110 - Machinery		\$17,899.00	\$43,200.00	\$25,301.00	41.43%
684320 - Police vehicles		\$553,842.00	\$856,000.00	\$302,158.00	64.70%
684330 - General vehicles		\$257,960.00	\$525,996.00	\$268,036.00	49.04%
684340 - Trucks and pickups		\$231,366.00	\$219,996.00	(\$11,370.00)	105.17%
		, - ,	. ,	. , ,	
	TOTAL	\$1,554,468.02	\$2,829,034.00	\$1,274,565.98	54.95%
001 CONSTITUENT SERVICES	TOTAL				
001 CONSTITUENT SERVICES 542203 - Cellular phone	TOTAL				
	TOTAL	\$1,554,468.02	\$2,829,034.00	\$1,274,565.98	54.95%
542203 - Cellular phone	TOTAL	\$1,554,468.02 \$336.75	\$2,829,034.00 \$1,596.00	\$1,274,565.98 \$1,259.25	54.95% 21.10%
542203 - Cellular phone 543301 - Advertising	TOTAL	\$1,554,468.02 \$336.75 \$0.00	\$2,829,034.00 \$1,596.00 \$500.00	\$1,274,565.98 \$1,259.25 \$500.00	54.95% 21.10% 0.00%
542203 - Cellular phone 543301 - Advertising 544401 - Printing	TOTAL	\$1,554,468.02 \$336.75 \$0.00 \$0.00	\$2,829,034.00 \$1,596.00 \$500.00 \$200.00	\$1,274,565.98 \$1,259.25 \$500.00 \$200.00	54.95% 21.10% 0.00% 0.00%
542203 - Cellular phone 543301 - Advertising 544401 - Printing 545602 - Local mileage	TOTAL	\$1,554,468.02 \$336.75 \$0.00 \$0.00 \$0.00	\$2,829,034.00 \$1,596.00 \$500.00 \$200.00 \$500.00	\$1,274,565.98 \$1,259.25 \$500.00 \$200.00 \$500.00	54.95% 21.10% 0.00% 0.00% 0.00%
542203 - Cellular phone 543301 - Advertising 544401 - Printing 545602 - Local mileage 546610 - Education and training	TOTAL	\$1,554,468.02 \$336.75 \$0.00 \$0.00 \$0.00 \$0.00	\$2,829,034.00 \$1,596.00 \$500.00 \$200.00 \$500.00 \$1,500.00	\$1,274,565.98 \$1,259.25 \$500.00 \$200.00 \$500.00 \$1,500.00	54.95% 21.10% 0.00% 0.00% 0.00% 0.00%
542203 - Cellular phone 543301 - Advertising 544401 - Printing 545602 - Local mileage 546610 - Education and training 546620 - Association dues	TOTAL	\$1,554,468.02 \$336.75 \$0.00 \$0.00 \$0.00 \$0.00 \$0.00	\$2,829,034.00 \$1,596.00 \$500.00 \$200.00 \$500.00 \$1,500.00 \$252.00	\$1,274,565.98 \$1,259.25 \$500.00 \$200.00 \$500.00 \$1,500.00 \$252.00	54.95% 21.10% 0.00% 0.00% 0.00% 0.00% 0.00%
542203 - Cellular phone 543301 - Advertising 544401 - Printing 545602 - Local mileage 546610 - Education and training 546620 - Association dues 548400 - Miscellaneous	TOTAL	\$1,554,468.02 \$336.75 \$0.00 \$0.00 \$0.00 \$0.00 \$0.00 \$58.54	\$2,829,034.00 \$1,596.00 \$500.00 \$200.00 \$500.00 \$1,500.00 \$252.00 \$2,000.00	\$1,274,565.98 \$1,259.25 \$500.00 \$200.00 \$500.00 \$1,500.00 \$252.00 \$1,941.46	54.95% 21.10% 0.00% 0.00% 0.00% 0.00% 2.93%
542203 - Cellular phone 543301 - Advertising 544401 - Printing 545602 - Local mileage 546610 - Education and training 546620 - Association dues 548400 - Miscellaneous 577100 - Computer equipment	TOTAL	\$1,554,468.02 \$336.75 \$0.00 \$0.00 \$0.00 \$0.00 \$0.00 \$58.54 \$2,385.43	\$2,829,034.00 \$1,596.00 \$500.00 \$200.00 \$500.00 \$1,500.00 \$252.00 \$2,000.00 \$2,500.00	\$1,274,565.98 \$1,259.25 \$500.00 \$200.00 \$500.00 \$1,500.00 \$252.00 \$1,941.46 \$114.57	54.95% 21.10% 0.00% 0.00% 0.00% 0.00% 2.93% 95.42%
542203 - Cellular phone 543301 - Advertising 544401 - Printing 545602 - Local mileage 546610 - Education and training 546620 - Association dues 548400 - Miscellaneous 577100 - Computer equipment 577110 - Software	TOTAL	\$1,554,468.02 \$336.75 \$0.00 \$0.00 \$0.00 \$0.00 \$0.00 \$58.54 \$2,385.43 \$0.00	\$2,829,034.00 \$1,596.00 \$500.00 \$200.00 \$500.00 \$1,500.00 \$252.00 \$2,000.00 \$2,500.00 \$504.00	\$1,274,565.98 \$1,259.25 \$500.00 \$200.00 \$500.00 \$1,500.00 \$252.00 \$1,941.46 \$114.57 \$504.00	54.95% 21.10% 0.00% 0.00% 0.00% 0.00% 2.93% 95.42% 0.00%
542203 - Cellular phone 543301 - Advertising 544401 - Printing 545602 - Local mileage 546610 - Education and training 546620 - Association dues 548400 - Miscellaneous 577100 - Computer equipment 577110 - Software		\$1,554,468.02 \$336.75 \$0.00 \$0.00 \$0.00 \$0.00 \$0.00 \$58.54 \$2,385.43 \$0.00 \$0.00	\$2,829,034.00 \$1,596.00 \$500.00 \$200.00 \$500.00 \$1,500.00 \$252.00 \$2,000.00 \$2,500.00 \$504.00 \$2,748.00	\$1,274,565.98 \$1,259.25 \$500.00 \$200.00 \$500.00 \$1,500.00 \$252.00 \$1,941.46 \$114.57 \$504.00 \$2,748.00	54.95% 21.10% 0.00% 0.00% 0.00% 0.00% 2.93% 95.42% 0.00% 0.00%
542203 - Cellular phone 543301 - Advertising 544401 - Printing 545602 - Local mileage 546610 - Education and training 546620 - Association dues 548400 - Miscellaneous 577100 - Computer equipment 577110 - Software 577131 - Small equipment		\$1,554,468.02 \$336.75 \$0.00 \$0.00 \$0.00 \$0.00 \$0.00 \$58.54 \$2,385.43 \$0.00 \$0.00	\$2,829,034.00 \$1,596.00 \$500.00 \$200.00 \$500.00 \$1,500.00 \$252.00 \$2,000.00 \$2,500.00 \$504.00 \$2,748.00	\$1,274,565.98 \$1,259.25 \$500.00 \$200.00 \$500.00 \$1,500.00 \$252.00 \$1,941.46 \$114.57 \$504.00 \$2,748.00	54.95% 21.10% 0.00% 0.00% 0.00% 0.00% 2.93% 95.42% 0.00% 0.00%
542203 - Cellular phone 543301 - Advertising 544401 - Printing 545602 - Local mileage 546610 - Education and training 546620 - Association dues 548400 - Miscellaneous 577100 - Computer equipment 577110 - Software 577131 - Small equipment		\$1,554,468.02 \$336.75 \$0.00 \$0.00 \$0.00 \$0.00 \$58.54 \$2,385.43 \$0.00 \$0.00 \$2,780.72	\$2,829,034.00 \$1,596.00 \$500.00 \$200.00 \$500.00 \$1,500.00 \$252.00 \$2,000.00 \$2,500.00 \$504.00 \$2,748.00	\$1,274,565.98 \$1,259.25 \$500.00 \$200.00 \$500.00 \$1,500.00 \$252.00 \$1,941.46 \$114.57 \$504.00 \$2,748.00 \$9,519.28	54.95% 21.10% 0.00% 0.00% 0.00% 0.00% 2.93% 95.42% 0.00% 0.00%
542203 - Cellular phone 543301 - Advertising 544401 - Printing 545602 - Local mileage 546610 - Education and training 546620 - Association dues 548400 - Miscellaneous 577100 - Computer equipment 577110 - Software 577131 - Small equipment		\$1,554,468.02 \$336.75 \$0.00 \$0.00 \$0.00 \$0.00 \$58.54 \$2,385.43 \$0.00 \$0.00 \$1,202.08 \$1,047.47 \$128.24	\$2,829,034.00 \$1,596.00 \$500.00 \$200.00 \$500.00 \$1,500.00 \$2,500.00 \$2,500.00 \$2,500.00 \$2,748.00 \$12,300.00	\$1,274,565.98 \$1,259.25 \$500.00 \$200.00 \$500.00 \$1,500.00 \$252.00 \$1,941.46 \$114.57 \$504.00 \$2,748.00 \$9,519.28	54.95% 21.10% 0.00% 0.00% 0.00% 0.00% 2.93% 95.42% 0.00% 0.00% 22.61%
542203 - Cellular phone 543301 - Advertising 544401 - Printing 545602 - Local mileage 546610 - Education and training 546620 - Association dues 548400 - Miscellaneous 577100 - Computer equipment 577110 - Software 577131 - Small equipment		\$1,554,468.02 \$336.75 \$0.00 \$0.00 \$0.00 \$0.00 \$58.54 \$2,385.43 \$0.00 \$0.00 \$1,202.08 \$1,047.47	\$2,829,034.00 \$1,596.00 \$500.00 \$200.00 \$500.00 \$1,500.00 \$252.00 \$2,000.00 \$2,500.00 \$2,748.00 \$12,300.00 \$2,750.00 \$650.00	\$1,274,565.98 \$1,259.25 \$500.00 \$200.00 \$500.00 \$1,500.00 \$252.00 \$1,941.46 \$114.57 \$504.00 \$2,748.00 \$9,519.28 \$1,547.92 (\$397.47)	54.95% 21.10% 0.00% 0.00% 0.00% 0.00% 2.93% 95.42% 0.00% 0.00% 22.61% 43.71% 161.15%
542203 - Cellular phone 543301 - Advertising 544401 - Printing 545602 - Local mileage 546610 - Education and training 546620 - Association dues 548400 - Miscellaneous 577100 - Computer equipment 577110 - Software 577131 - Small equipment		\$1,554,468.02 \$336.75 \$0.00 \$0.00 \$0.00 \$0.00 \$58.54 \$2,385.43 \$0.00 \$0.00 \$1,202.08 \$1,047.47 \$128.24	\$2,829,034.00 \$1,596.00 \$500.00 \$200.00 \$500.00 \$1,500.00 \$252.00 \$2,000.00 \$2,500.00 \$504.00 \$2,748.00 \$12,300.00 \$650.00 \$250.00	\$1,274,565.98 \$1,259.25 \$500.00 \$200.00 \$500.00 \$1,500.00 \$252.00 \$1,941.46 \$114.57 \$504.00 \$2,748.00 \$9,519.28 \$1,547.92 (\$397.47) \$121.76	54.95% 21.10% 0.00% 0.00% 0.00% 0.00% 2.93% 95.42% 0.00% 22.61% 43.71% 161.15% 51.30%
542203 - Cellular phone 543301 - Advertising 544401 - Printing 545602 - Local mileage 546610 - Education and training 546620 - Association dues 548400 - Miscellaneous 577100 - Computer equipment 577110 - Software 577131 - Small equipment 102 WEED CONTROL 531103 - Idaho power 533301 - Service contracts 533310 - Copiers contract 542203 - Cellular phone		\$1,554,468.02 \$336.75 \$0.00 \$0.00 \$0.00 \$0.00 \$0.00 \$58.54 \$2,385.43 \$0.00 \$0.00 \$1,202.08 \$1,202.08 \$1,047.47 \$128.24 \$1,020.30	\$2,829,034.00 \$1,596.00 \$500.00 \$200.00 \$500.00 \$1,500.00 \$252.00 \$2,000.00 \$2,500.00 \$504.00 \$2,748.00 \$12,300.00 \$2,750.00 \$650.00 \$250.00 \$3,300.00	\$1,274,565.98 \$1,259.25 \$500.00 \$200.00 \$500.00 \$1,500.00 \$252.00 \$1,941.46 \$114.57 \$504.00 \$2,748.00 \$9,519.28 \$1,547.92 (\$397.47) \$121.76 \$2,279.70	21.10% 0.00% 0.00% 0.00% 0.00% 0.00% 2.93% 95.42% 0.00% 22.61% 43.71% 161.15% 51.30% 30.92%
542203 - Cellular phone 543301 - Advertising 544401 - Printing 545602 - Local mileage 546610 - Education and training 546620 - Association dues 548400 - Miscellaneous 577100 - Computer equipment 577110 - Software 577131 - Small equipment 102 WEED CONTROL 531103 - Idaho power 533301 - Service contracts 533310 - Copiers contract 542203 - Cellular phone 543301 - Advertising		\$1,554,468.02 \$336.75 \$0.00 \$0.00 \$0.00 \$0.00 \$58.54 \$2,385.43 \$0.00 \$0.00 \$1,202.08 \$1,202.08 \$1,047.47 \$128.24 \$1,020.30 \$161.94	\$2,829,034.00 \$1,596.00 \$500.00 \$200.00 \$500.00 \$1,500.00 \$252.00 \$2,000.00 \$2,500.00 \$504.00 \$2,748.00 \$12,300.00 \$2,750.00 \$650.00 \$250.00 \$3,300.00 \$250.00	\$1,274,565.98 \$1,259.25 \$500.00 \$200.00 \$500.00 \$1,500.00 \$252.00 \$1,941.46 \$114.57 \$504.00 \$2,748.00 \$9,519.28 \$1,547.92 (\$397.47) \$121.76 \$2,279.70 \$88.06	54.95% 21.10% 0.00% 0.00% 0.00% 0.00% 2.93% 95.42% 0.00% 22.61% 43.71% 161.15% 51.30% 30.92% 64.78%
542203 - Cellular phone 543301 - Advertising 544401 - Printing 545602 - Local mileage 546610 - Education and training 546620 - Association dues 548400 - Miscellaneous 577100 - Computer equipment 577110 - Software 577131 - Small equipment 102 WEED CONTROL 531103 - Idaho power 533301 - Service contracts 533310 - Copiers contract 542203 - Cellular phone 543301 - Advertising 543305 - Postage		\$1,554,468.02 \$336.75 \$0.00 \$0.00 \$0.00 \$0.00 \$58.54 \$2,385.43 \$0.00 \$0.00 \$1,202.08 \$1,047.47 \$128.24 \$1,020.30 \$161.94 \$131.25	\$2,829,034.00 \$1,596.00 \$500.00 \$200.00 \$500.00 \$1,500.00 \$252.00 \$2,000.00 \$2,500.00 \$504.00 \$2,748.00 \$12,300.00 \$650.00 \$250.00 \$3,300.00 \$250.00 \$400.00	\$1,274,565.98 \$1,259.25 \$500.00 \$200.00 \$500.00 \$1,500.00 \$252.00 \$1,941.46 \$114.57 \$504.00 \$2,748.00 \$9,519.28 \$1,547.92 (\$397.47) \$121.76 \$2,279.70 \$88.06 \$268.75	54.95% 21.10% 0.00% 0.00% 0.00% 0.00% 2.93% 95.42% 0.00% 22.61% 43.71% 161.15% 51.30% 30.92% 64.78% 32.81%





FISCAL YEAR 2024 | 2nd QUARTER

545504 - Parking		\$0.00	\$100.00	\$100.00	0.00%
545505 - Hotel		\$0.00	\$1,200.00	\$1,200.00	0.00%
546610 - Education and training		\$1,285.44	\$3,500.00	\$2,214.56	36.73%
546620 - Association dues		\$150.00	\$300.00	\$150.00	50.00%
548400 - Miscellaneous		\$287.20	\$1,200.00	\$912.80	23.93%
551010 - Office supplies		\$76.67	\$1,000.00	\$923.33	7.67%
554403 - Repair and maint supplies		\$1,186.92	\$5,000.00	\$3,813.08	23.74%
554420 - Shop supplies		\$831.09	\$2,000.00	\$1,168.91	41.55%
554430 - Auto repair supplies		\$64.83	\$0.00	(\$64.83)	0.00%
554440 - Small tools		\$8.77	\$200.00	\$191.23	4.39%
554445 - Uniforms		\$1,857.32	\$5,500.00	\$3,642.68	33.77%
554450 - Chemical supplies		\$30,039.80	\$85,000.00	\$54,960.20	35.34%
554490 - Misc supplies		\$11.09	\$450.00	\$438.91	2.46%
577100 - Computer equipment		\$7,152.20	\$13,800.00	\$6,647.80	51.83%
680410 - Machinery		\$0.00	\$10,000.00	\$10,000.00	0.00%
	TOTAL	\$46,796.11	\$137,350.00	\$90,553.89	34.07%
105 HEALTH DISTRICT					
548413 - Southwest health district contribution		\$1,169,078.00	\$2,337,527.00	\$1,168,449.00	50.01%
	TOTAL	\$1,169,078.00	\$2,337,527.00	\$1,168,449.00	50.01%
106 COUNTY FAIR					
521112 - County agents contract		\$90,936.00	\$99,636.00	\$8,700.00	91.27%
521119 - Event production		\$4,376.46	\$3,996.00	(\$380.46)	109.52%
521142 - 4-H/FCS superintendents		\$0.00	\$1,525.00	\$1,525.00	0.00%
521144 - Open class superintendents		\$0.00	\$6,504.00	\$6,504.00	0.00%
521146 - Youth superintendents/judges		\$0.00	\$20,000.00	\$20,000.00	0.00%
521149 - Open class judges		\$0.00	\$1,656.00	\$1,656.00	0.00%
521151 - Main stage entertainment		\$0.00	\$250,000.00	\$250,000.00	0.00%
521152 - Grounds entertainment		\$0.00	\$76,000.00	\$76,000.00	0.00%
521162 - Fair event staff		\$0.00	\$20,004.00	\$20,004.00	0.00%
521163 - Grounds crew		\$0.00	\$6,000.00	\$6,000.00	0.00%
521164 - Main stage production		\$0.00	\$65,004.00	\$65,004.00	0.00%
521165 - Gate attendants		\$0.00	\$18,000.00	\$18,000.00	0.00%
521166 - Security/parking		\$0.00	\$45,000.00	\$45,000.00	0.00%
521301 - Contract workers comp		\$0.00	\$3,000.00	\$3,000.00	0.00%
522301 - Document shredding		\$35.00	\$610.00	\$575.00	5.74%
531101 - Water/sewer		\$1,050.64	\$3,000.00	\$1,949.36	35.02%
531102 - Irrigation		\$726.02	\$4,000.00	\$3,273.98	18.15%
531103 - Idaho power		\$8,584.49	\$29,998.00	\$21,413.51	28.62%
531104 - Intermountain gas		\$6,102.05	\$24,996.00	\$18,893.95	24.41%
532201 - Garbage pickup		\$2,183.01	\$12,000.00	\$9,816.99	18.19%
532202 - Custodial services		\$0.00	\$18,000.00	\$18,000.00	0.00%
533310 - Copiers contract		\$204.91	\$2,004.00	\$1,799.09	10.23%
533319 - Sign/decorations		\$0.00	\$8,000.00	\$8,000.00	0.00%
534408 - Copy machine lease		\$1,315.09	\$3,500.00	\$2,184.91	37.57%
534410 - Fair equipment rentals		\$0.00	\$150,000.00	\$150,000.00	0.00%
542201 - Telephone		\$341.53	\$2,004.00	\$1,662.47	17.04%



The District Court of State of

FISCAL YEAR 2024 | 2nd QUARTER

542203 - Cellular phone		\$3,043.84	\$7,996.00	\$4,952.16	38.07%
543301 - Advertising		\$1,554.88	\$50,000.00	\$48,445.12	3.11%
543305 - Postage		\$2.79	\$1,600.00	\$1,597.21	0.17%
544401 - Printing		\$83.00	\$475.00	\$392.00	17.47%
545501 - Meals		\$2,896.00	\$4,380.00	\$1,484.00	66.12%
545502 - Mileage		\$2,172.81	\$11,400.00	\$9,227.19	19.06%
545503 - Taxi		\$74.64	\$730.00	\$655.36	10.22%
545504 - Parking		\$258.00	\$670.00	\$412.00	38.51%
545505 - Hotel		\$5,708.59	\$9,204.00	\$3,495.41	62.02%
545507 - Air fare		\$750.10	\$6,320.00	\$5,569.90	11.87%
546610 - Education and training		\$2,330.59	\$6,800.00	\$4,469.41	34.27%
546620 - Association dues		\$1,222.00	\$2,475.00	\$1,253.00	49.37%
546635 - Subscriptions		\$1,344.90	\$1,500.00	\$155.10	89.66%
546640 - Registration		\$2,126.00	\$2,500.00	\$374.00	85.04%
548122 - Fair sponsorship expense		\$0.00	\$12,000.00	\$12,000.00	0.00%
548341 - Ticketing/merchant fees		\$684.81	\$13,000.00	\$12,315.19	5.27%
548400 - Miscellaneous		\$0.00	\$1,000.00	\$1,000.00	0.00%
551010 - Office supplies		\$5,316.91	\$13,000.00	\$7,683.09	40.90%
551130 - Computer supplies		\$349.00	\$360.00	\$11.00	96.94%
554401 - Building supplies and materials		\$0.00	\$0.00	\$0.00	0.00%
554408 - Open class set up supplies		\$8,079.16	\$8,000.00	(\$79.16)	100.99%
554411 - Open class premiums		\$0.00	\$7,000.00	\$7,000.00	0.00%
554412 - Awards/ribbons		\$5,308.16	\$18,000.00	\$12,691.84	29.49%
554413 - Beer booth supplies		\$0.00	\$42,000.00	\$42,000.00	0.00%
554414 - Vendor booth set up supplies		\$0.00	\$3,000.00	\$3,000.00	0.00%
554415 - Grounds/fair set up supplies		\$1,518.18	\$20,000.00	\$18,481.82	7.59%
554416 - Contest supplies		\$0.00	\$3,000.00	\$3,000.00	0.00%
554445 - Uniforms		\$0.00	\$3,000.00	\$3,000.00	0.00%
577100 - Computer equipment		\$7,070.42	\$7,750.00	\$679.58	91.23%
577120 - Small office equipment		\$0.00	\$500.00	\$500.00	0.00%
683340 - Other improvements		\$132,307.11	\$500,000.00	\$367,692.89	26.46%
684376 - Misc equipment		\$0.00	\$99,996.00	\$99,996.00	0.00%
	TOTAL	\$300,057.09	\$1,732,093.00	\$1,432,035.91	17.32%
108 PARKS AND RECREATION					
521120 - Misc professional services		\$0.00	\$11,496.00	\$11,496.00	0.00%
531102 - Irrigation		\$0.00	\$1,000.00	\$1,000.00	0.00%
531103 - Idaho power		\$7,053.32	\$20,000.00	\$12,946.68	35.27%
532201 - Garbage pickup		\$2,897.84	\$8,000.00	\$5,102.16	36.22%
533301 - Service contracts		\$477.37	\$0.00	(\$477.37)	0.00%
533310 - Copiers contract		\$286.80	\$2,000.00	\$1,713.20	14.34%
542201 - Telephone		\$1,046.66	\$1,750.00	\$703.34	59.81%
542203 - Cellular phone		\$2,601.30	\$7,400.00	\$4,798.70	35.15%
543305 - Postage		\$541.05	\$2,500.00	\$1,958.95	21.64%
545505 - Hotel		\$594.05	\$1,000.00	\$405.95	59.41%
546610 - Education and training		\$1,269.00	\$3,500.00	\$2,231.00	36.26%
546620 - Association dues		\$255.00	\$1,500.00	\$1,245.00	17.00%



FISCAL YEAR 2024 | 2nd QUARTER

Report Run Date: 4/25/2024 7:12:12 AM

\$0.00

\$11,000.00



			, ,	, ,	
551010 - Office supplies		\$1,605.62	\$3,000.00	\$1,394.38	53.52%
552230 - Fieldtrip/programs materials		\$617.46	\$2,000.00	\$1,382.54	30.87%
554401 - Building supplies and materials		(\$121.27)	\$0.00	\$121.27	0.00%
554403 - Repair and maint supplies		\$1,084.08	\$23,004.00	\$21,919.92	4.71%
554405 - Security systems		\$7,611.00	\$8,000.00	\$389.00	95.14%
554440 - Small tools		\$536.27	\$1,000.00	\$463.73	53.63%
554445 - Uniforms		\$1,590.93	\$2,500.00	\$909.07	63.64%
577100 - Computer equipment		\$18,764.65	\$21,850.00	\$3,085.35	85.88%
680430 - Office furniture		\$4,757.34	\$0.00	(\$4,757.34)	0.00%
681110 - Purchase of land		\$0.00	\$400,000.00	\$400,000.00	0.00%
682270 - Capital construction contracts		\$0.00	\$6,996.00	\$6,996.00	0.00%
683270 - Capital improvements contracts		\$0.00	\$419,020.00	\$419,020.00	0.00%
683340 - Other improvements		\$0.00	\$150,000.00	\$150,000.00	0.00%
	TOTAL	\$53,468.47	\$1,108,516.00	\$1,055,047.53	4.82%
LO9 HISTORICAL SOCIETY					
548400 - Miscellaneous		\$25,228.00	\$50,456.00	\$25,228.00	50.00%
	TOTAL	\$25,228.00	\$50,456.00	\$25,228.00	50.00%
L11 TORT CLAIMS					
541101 - Liability insurance		\$1,230,701.90	\$1,350,000.00	\$119,298.10	91.16%
548014 - Litigation fees		\$151,975.99	\$99,996.00	(\$51,979.99)	151.98%
	TOTAL	\$1,382,677.89	\$1,449,996.00	\$67,318.11	95.36%
12 PEST CONTROL					
531103 - Idaho power		\$1,202.10	\$2,750.00	\$1,547.90	43.71%
533301 - Service contracts		\$895.07	\$650.00	(\$245.07)	137.70%
533307 - Misc maintenance services		\$0.00	\$300.00	\$300.00	0.00%
533310 - Copiers contract		\$0.00	\$250.00	\$250.00	0.00%
542203 - Cellular phone		\$1,005.33	\$3,300.00	\$2,294.67	30.46%
543305 - Postage		\$131.24	\$400.00	\$268.76	32.81%
543308 - Freight charges		\$20.00	\$100.00	\$80.00	20.00%
545501 - Meals		\$153.50	\$400.00	\$246.50	38.38%
545504 - Parking		\$0.00	\$100.00	\$100.00	0.00%
545506 - Gasoline and oil		\$2,574.39	\$7,000.00	\$4,425.61	36.78%
546610 - Education and training		\$250.00	\$400.00	\$150.00	62.50%
548370 - Gopher bounty		\$11,446.28	\$25,000.00	\$13,553.72	45.79%
548400 - Miscellaneous		\$287.20	\$1,200.00	\$912.80	23.93%
551010 - Office supplies		\$69.13	\$1,000.00	\$930.87	6.91%
554401 - Building supplies and materials		\$0.00	\$1,000.00	\$1,000.00	0.00%
554403 - Repair and maint supplies		\$0.00	\$1,000.00	\$1,000.00	0.00%
554420 - Shop supplies		\$487.76	\$2,200.00	\$1,712.24	22.179
554430 - Auto repair supplies		\$64.82	\$0.00	(\$64.82)	0.00%
554440 - Small tools		\$0.00	\$200.00	\$200.00	0.00%
554445 - Uniforms		\$1,857.48	\$5,500.00	\$3,642.52	33.77%
554455 - Pest supplies		\$1,336.24	\$1,000.00	(\$336.24)	133.62%
554490 - Misc supplies		\$0.00	\$450.00	\$450.00	0.00%



FISCAL YEAR 2024 | 2nd QUARTER

	report num bate. 4/2.	5/ 2024 7.12.12 AIVI			
577100 - Computer equipment		\$7,003.20	\$13,800.00	\$6,796.80	50.75%
577131 - Small equipment		\$0.00	\$3,500.00	\$3,500.00	0.00%
684110 - Machinery		\$0.00	\$1,500.00	\$1,500.00	0.00%
	TOTAL	\$33,468.96	\$88,000.00	\$54,531.04	38.03%
113 MELBA GOPHER					
548370 - Gopher bounty		\$10,000.00	\$12,000.00	\$2,000.00	83.33%
	TOTAL	\$10,000.00	\$12,000.00	\$2,000.00	83.33%
114 COURT DEVICE					
521117 - Evaluation services		\$0.00	\$24,996.00	\$24,996.00	0.00%
521120 - Misc professional services		\$737.50	\$0.00	(\$737.50)	0.00%
521130 - Misc personal services		\$7,226.94	\$50,000.00	\$42,773.06	14.45%
	TOTAL	\$7,964.44	\$74,996.00	\$67,031.56	10.62%
117 COURT FACILITIES					
535501 - Construction contracts		\$0.00	\$25,000.00	\$25,000.00	0.00%
577121 - Office furniture		\$547.68	\$5,000.00	\$4,452.32	10.95%
577140 - Other improvements		\$0.00	\$10,000.00	\$10,000.00	0.00%
682270 - Capital construction contracts		\$27,431.02	\$25,000.00	(\$2,431.02)	109.72%
684220 - Office equipment		\$0.00	\$5,000.00	\$5,000.00	0.00%
	TOTAL	\$27,978.70	\$70,000.00	\$42,021.30	39.97%
122 TREATMENT COURTS					
521102 - UA's		\$45,181.65	\$125,000.00	\$79,818.35	36.15%
521111 - Incentives		\$2,560.03	\$6,000.00	\$3,439.97	42.67%
522214 - UA's Canyon		\$1,406.63	\$0.00	(\$1,406.63)	0.00%
542203 - Cellular phone		\$662.36	\$1,680.00	\$1,017.64	39.43%
543305 - Postage		\$3.30	\$0.00	(\$3.30)	0.00%
545501 - Meals		\$60.37	\$5,500.00	\$5,439.63	1.10%
545502 - Mileage		\$2,261.78	\$6,150.00	\$3,888.22	36.78%
545505 - Hotel		\$0.00	\$3,000.00	\$3,000.00	0.00%
545507 - Air fare		\$0.00	\$5,000.00	\$5,000.00	0.00%
545602 - Local mileage		\$0.00	\$200.00	\$200.00	0.00%
546610 - Education and training		\$0.00	\$5,000.00	\$5,000.00	0.00%
548416 - Veterans support fund		\$29.00	\$1,000.00	\$971.00	2.90%
551010 - Office supplies		\$374.25	\$1,000.00	\$625.75	37.43%
	TOTAL	\$52,539.37	\$159,530.00	\$106,990.63	32.93%
130 AMERICAN RESCUE PLAN ACT					
534415 - Inmate housing lease		\$1,454,085.00	\$0.00	(\$1,454,085.00)	0.00%
599703 - Transfer to Other Units of Gov		\$90,352.33	\$0.00	(\$90,352.33)	0.00%
682270 - Capital construction contracts		\$3,668,917.84	\$38,106,840.00	\$34,437,922.16	9.63%
	TOTAL	\$5,213,355.17	\$38,106,840.00	\$32,893,484.83	13.68%
ENT ENTERPRISE FUNDS					
521101 - Professional consultants		\$54,850.42	\$100,000.00	\$45,149.58	54.85%
521120 - Misc professional services		\$0.00	\$1,683,000.00	\$1,683,000.00	0.00%
		\$0.00	\$10,000.00	\$10,000.00	0.00%
521130 - Misc personal services		٥٠.٥٥	710,000.00	710,000.00	
		\$6,711.40	\$39,996.00	\$33,284.60	
521130 - Misc personal services					16.78% 7.24%



Clerk

FISCAL YEAR 2024 | 2nd QUARTER

	• •			
531103 - Idaho power	\$8,027.89	\$20,000.00	\$11,972.11	40.14%
531105 - Propane	\$19,788.65	\$25,000.00	\$5,211.35	79.15%
531107 - Gasoline	\$14,597.21	\$45,000.00	\$30,402.79	32.44%
531109 - Diesel	\$187,058.70	\$350,000.00	\$162,941.30	53.45%
531110 - Diesel Exhaust Fluid (DEF)	\$3,276.35	\$7,000.00	\$3,723.65	46.81%
532204 - Lawn care	\$0.00	\$5,000.00	\$5,000.00	0.00%
532205 - Tire removal	\$20,834.10	\$45,000.00	\$24,165.90	46.30%
532206 - Refrigeration unit removal	\$1,318.94	\$5,000.00	\$3,681.06	26.38%
532207 - Wood waste removal	\$197,808.40	\$300,000.00	\$102,191.60	65.94%
532208 - Household hazardous waste coll	\$74,250.95	\$150,000.00	\$75,749.05	49.50%
532215 - Washed drain rock	\$6,072.40	\$25,000.00	\$18,927.60	24.29%
532216 - Geotextile	\$0.00	\$15,000.00	\$15,000.00	0.00%
532220 - Landfill expansion	\$0.00	\$150,000.00	\$150,000.00	0.00%
533301 - Service contracts	\$3,160.00	\$5,000.00	\$1,840.00	63.20%
533305 - Software	\$0.00	\$3,996.00	\$3,996.00	0.00%
533307 - Misc maintenance services	\$4,293.67	\$15,000.00	\$10,706.33	28.62%
533310 - Copiers contract	\$731.72	\$1,200.00	\$468.28	60.98%
533316 - Equipment repairs	\$70,701.64	\$75,000.00	\$4,298.36	94.27%
533318 - Signs	\$0.00	\$5,000.00	\$5,000.00	0.00%
533320 - Heavy equipment maintenance	\$6,924.14	\$35,000.00	\$28,075.86	19.78%
533322 - Landfill gas system maintenance	\$0.00	\$31,500.00	\$31,500.00	0.00%
534407 - Misc rental	\$15,190.78	\$25,000.00	\$9,809.22	60.76%
535503 - Well field construction	\$0.00	\$3,500.00	\$3,500.00	0.00%
542201 - Telephone	\$381.75	\$1,000.00	\$618.25	38.18%
542203 - Cellular phone	\$562.66	\$2,500.00	\$1,937.34	22.51%
542220 - Radio equipment	\$2,217.00	\$5,000.00	\$2,783.00	44.34%
543301 - Advertising	\$0.00	\$1,500.00	\$1,500.00	0.00%
543305 - Postage	\$72.06	\$1,000.00	\$927.94	7.21%
544401 - Printing	\$0.00	\$500.00	\$500.00	0.00%
545501 - Meals	\$1,032.01	\$1,500.00	\$467.99	68.80%
545502 - Mileage	\$0.00	\$1,500.00	\$1,500.00	0.00%
545505 - Hotel	\$0.00	\$3,500.00	\$3,500.00	0.00%
545507 - Air fare	\$785.88	\$0.00	(\$785.88)	0.00%
546610 - Education and training	\$11,685.50	\$29,004.00	\$17,318.50	40.29%
548400 - Miscellaneous	\$513.69	\$2,000.00	\$1,486.31	25.68%
548411 - Risk assessments	\$47.00	\$0.00	(\$47.00)	0.00%
548480 - Condensate transportation	\$0.00	\$10,000.00	\$10,000.00	0.00%
551010 - Office supplies	\$2,253.79	\$5,000.00	\$2,746.21	45.08%
554401 - Building supplies and materials	\$1,839.96	\$2,500.00	\$660.04	73.60%
554402 - Ground maintenance supplies	\$1,884.15	\$25,000.00	\$23,115.85	7.54%
554403 - Repair and maint supplies	\$7,153.76	\$30,000.00	\$22,846.24	23.85%
554404 - Keys and locks	\$0.00	\$500.00	\$500.00	0.00%
554410 - Janitorial supplies	\$2,036.42	\$6,000.00	\$3,963.58	33.94%
554422 - Safety supplies	\$5,845.00	\$15,000.00	\$9,155.00	38.97%
554435 - Tires	\$2,051.96	\$50,000.00	\$47,948.04	4.10%
554440 - Small tools	\$1,548.58	\$10,000.00	\$8,451.42	15.49%



FISCAL YEAR 2024 | 2nd QUARTER



	TOTAL	\$2,561,449.79	\$6,082,702.00	\$3,521,252.21	42.11%
684350 - Heavy equipment		\$0.00	\$519,996.00	\$519,996.00	0.00%
684340 - Trucks and pickups		\$47,071.00	\$53,004.00	\$5,933.00	88.81%
684110 - Machinery		\$0.00	\$15,000.00	\$15,000.00	0.00%
683340 - Other improvements		\$476,878.55	\$390,000.00	(\$86,878.55)	122.28%
682270 - Capital construction contracts		\$1,196,112.55	\$1,500,000.00	\$303,887.45	79.74%
680410 - Machinery		\$12,059.23	\$0.00	(\$12,059.23)	0.00%
680335 - Landfill gas pipe		\$5,885.91	\$50,000.00	\$44,114.09	11.77%
577140 - Other improvements		\$7,575.00	\$10,000.00	\$2,425.00	75.75%
577131 - Small equipment		\$0.00	\$8,004.00	\$8,004.00	0.00%
577120 - Small office equipment		\$900.00	\$1,000.00	\$100.00	90.00%
577100 - Computer equipment		\$0.00	\$7,502.00	\$7,502.00	0.00%
554490 - Misc supplies		\$6,120.49	\$15,000.00	\$8,879.51	40.80%
554462 - Landfill gas system supplies		\$1,070.69	\$2,000.00	\$929.31	53.53%
554450 - Chemical supplies		\$7,301.73	\$6,000.00	(\$1,301.73)	121.70%
554445 - Uniforms		\$229.98	\$7,000.00	\$6,770.02	3.29%

ASSESSOR	Y	TD EXPENDED	BUDGET	BALANCE	% EXPENDED
001 MOTOR VEHICLE					
521120 - Misc professional services		\$0.00	\$1,000.00	\$1,000.00	0.00%
522301 - Document shredding		\$396.00	\$2,000.00	\$1,604.00	19.80%
533301 - Service contracts		\$6,578.00	\$6,000.00	(\$578.00)	109.63%
533310 - Copiers contract		\$0.00	\$1,000.00	\$1,000.00	0.00%
542203 - Cellular phone		\$0.00	\$2,000.00	\$2,000.00	0.00%
543305 - Postage		\$1,874.17	\$10,000.00	\$8,125.83	18.74%
543308 - Freight charges		\$18.83	\$0.00	(\$18.83)	0.00%
545501 - Meals		\$0.00	\$1,000.00	\$1,000.00	0.00%
545505 - Hotel		\$0.00	\$1,000.00	\$1,000.00	0.00%
546610 - Education and training		\$0.00	\$3,000.00	\$3,000.00	0.00%
546635 - Subscriptions		\$0.00	\$500.00	\$500.00	0.00%
548012 - Interpreter fees		\$0.00	\$1,000.00	\$1,000.00	0.00%
551010 - Office supplies		\$888.67	\$5,000.00	\$4,111.33	17.77%
554403 - Repair and maint supplies		\$0.00	\$1,000.00	\$1,000.00	0.00%
577100 - Computer equipment		\$0.00	\$17,500.00	\$17,500.00	0.00%
577120 - Small office equipment		\$279.99	\$1,500.00	\$1,220.01	18.67%
577121 - Office furniture		\$385.48	\$2,000.00	\$1,614.52	19.27%
680410 - Machinery		\$0.00	\$10,000.00	\$10,000.00	0.00%
	TOTAL	\$10,421.14	\$65,500.00	\$55,078.86	15.91%
103 REAPPRAISAL					
521101 - Professional consultants		\$0.00	\$43,000.00	\$43,000.00	0.00%
521120 - Misc professional services		\$0.00	\$95,000.00	\$95,000.00	0.00%
522301 - Document shredding		\$72.00	\$500.00	\$428.00	14.40%
533301 - Service contracts		\$56,110.66	\$155,000.00	\$98,889.34	36.20%
533307 - Misc maintenance services		\$0.00	\$5,000.00	\$5,000.00	0.00%
533310 - Copiers contract		\$3,054.66	\$9,600.00	\$6,545.34	31.82%
533316 - Equipment repairs		\$0.00	\$500.00	\$500.00	0.00%



FISCAL YEAR 2024 | 2nd QUARTER



	- i				
542203 - Cellular phone		\$1,263.54	\$4,000.00	\$2,736.46	31.59%
543301 - Advertising		\$0.00	\$1,000.00	\$1,000.00	0.00%
543305 - Postage		\$17,562.82	\$42,000.00	\$24,437.18	41.82%
543308 - Freight charges		\$0.00	\$500.00	\$500.00	0.00%
545501 - Meals		\$379.92	\$7,500.00	\$7,120.08	5.07%
545503 - Taxi		\$0.00	\$1,000.00	\$1,000.00	0.00%
545504 - Parking		\$15.00	\$500.00	\$485.00	3.00%
545505 - Hotel		\$528.00	\$12,000.00	\$11,472.00	4.40%
545507 - Air fare		\$1,899.38	\$7,000.00	\$5,100.62	27.13%
545508 - Car rental		\$0.00	\$500.00	\$500.00	0.00%
545640 - Local registration		\$0.00	\$250.00	\$250.00	0.00%
546610 - Education and training		\$4,220.00	\$21,000.00	\$16,780.00	20.10%
546620 - Association dues		\$1,750.00	\$5,000.00	\$3,250.00	35.00%
546635 - Subscriptions		\$1,102.19	\$4,500.00	\$3,397.81	24.49%
546640 - Registration		\$2,500.00	\$6,500.00	\$4,000.00	38.46%
548012 - Interpreter fees		\$27.00	\$1,000.00	\$973.00	2.70%
548013 - Transcript fees		\$0.00	\$1,000.00	\$1,000.00	0.00%
548014 - Litigation fees		\$16.50	\$0.00	(\$16.50)	0.00%
548400 - Miscellaneous		\$318.48	\$0.00	(\$318.48)	0.00%
548401 - Employee appreciation		\$0.00	\$5,000.00	\$5,000.00	0.00%
551010 - Office supplies		\$1,690.63	\$6,000.00	\$4,309.37	28.18%
551120 - Printing supplies		\$179.00	\$500.00	\$321.00	35.80%
551165 - GIS supplies		\$0.00	\$1,000.00	\$1,000.00	0.00%
577100 - Computer equipment		\$0.00	\$55,000.00	\$55,000.00	0.00%
577110 - Software		\$0.00	\$1,000.00	\$1,000.00	0.00%
577120 - Small office equipment		\$518.33	\$12,996.00	\$12,477.67	3.99%
577121 - Office furniture		\$9,560.16	\$5,000.00	(\$4,560.16)	191.20%
680410 - Machinery		\$0.00	\$10,000.00	\$10,000.00	0.00%
682270 - Capital construction contracts		\$147.30	\$0.00	(\$147.30)	0.00%
	TOTAL	\$102,915.57	\$520,346.00	\$417,430.43	19.78%

CLERK	YTD EXPENDED	BUDGET	BALANCE 9	% EXPENDED
001 AUDITOR	,			
521120 - Misc professional services	\$63,497.73	\$140,000.00	\$76,502.27	45.36%
533301 - Service contracts	\$30,473.69	\$69,996.00	\$39,522.31	43.54%
533310 - Copiers contract	\$955.80	\$2,500.00	\$1,544.20	38.23%
542203 - Cellular phone	\$1,236.01	\$3,000.00	\$1,763.99	41.20%
543305 - Postage	\$2,857.16	\$5,000.00	\$2,142.84	57.14%
545505 - Hotel	\$0.00	\$1,500.00	\$1,500.00	0.00%
545507 - Air fare	\$0.00	\$996.00	\$996.00	0.00%
546610 - Education and training	\$0.00	\$2,004.00	\$2,004.00	0.00%
546620 - Association dues	\$6,205.46	\$7,500.00	\$1,294.54	82.74%
546635 - Subscriptions	\$1,304.24	\$3,000.00	\$1,695.76	43.47%
546640 - Registration	\$0.00	\$1,000.00	\$1,000.00	0.00%
547250 - Burial fees	\$13,970.00	\$20,004.00	\$6,034.00	69.84%
548400 - Miscellaneous	\$0.00	\$504.00	\$504.00	0.00%



FISCAL YEAR 2024 | 2nd QUARTER


*·1892: *	Report Run Date: 4/25	Mor and Reco			
551010 - Office supplies		\$1,706.32	\$3,996.00	\$2,289.68	42.70%
577100 - Computer equipment		\$5,072.94	\$18,096.00	\$13,023.06	28.03%
577110 - Software		\$910.91	\$2,496.00	\$1,585.09	36.49%
577120 - Small office equipment		\$0.00	\$996.00	\$996.00	0.00%
577121 - Office furniture		\$0.00	\$504.00	\$504.00	0.00%
	TOTAL	\$128,190.26	\$283,092.00	\$154,901.74	45.28%
001 RECORDER					
522301 - Document shredding		\$72.00	\$336.00	\$264.00	21.43%
533301 - Service contracts		\$22,844.25	\$27,000.00	\$4,155.75	84.61%
533310 - Copiers contract		\$602.13	\$1,404.00	\$801.87	42.89%
533316 - Equipment repairs		\$0.00	\$500.00	\$500.00	0.00%
542203 - Cellular phone		\$311.76	\$1,000.00	\$688.24	31.18%
543305 - Postage		\$8,199.13	\$14,304.00	\$6,104.87	57.32%
548012 - Interpreter fees		\$210.60	\$200.00	(\$10.60)	105.30%
548400 - Miscellaneous		\$0.00	\$500.00	\$500.00	0.00%
551010 - Office supplies		\$3,286.46	\$4,000.00	\$713.54	82.16%
551120 - Printing supplies		\$710.90	\$0.00	(\$710.90)	0.00%
577100 - Computer equipment		\$0.00	\$15,500.00	\$15,500.00	0.00%
577120 - Small office equipment		\$796.71	\$1,100.00	\$303.29	72.43%
577121 - Office furniture		\$0.00	\$2,000.00	\$2,000.00	0.00%
	TOTAL	\$37,033.94	\$67,844.00	\$30,810.06	54.59%
001 ELECTIONS					
521120 - Misc professional services		\$0.00	\$7,500.00	\$7,500.00	0.00%
522205 - Election worker		\$1,083.38	\$9,000.00	\$7,916.62	12.04%
522208 - Accessibility		\$0.00	\$5,000.00	\$5,000.00	0.00%
522301 - Document shredding		\$24.00	\$275.00	\$251.00	8.73%
533301 - Service contracts		\$114,640.37	\$146,448.00	\$31,807.63	78.28%
533307 - Misc maintenance services		\$0.00	\$400.00	\$400.00	0.00%
533310 - Copiers contract		\$760.28	\$2,000.00	\$1,239.72	38.01%
534403 - Polling place		\$3,262.50	\$2,500.00	(\$762.50)	130.50%
534409 - Delivery		\$4,041.95	\$23,500.00	\$19,458.05	17.20%
542203 - Cellular phone		\$2,406.79	\$3,000.00	\$593.21	80.23%
543301 - Advertising		\$990.70	\$5,000.00	\$4,009.30	19.81%
543305 - Postage		\$469.58	\$47,150.00	\$46,680.42	1.00%
545501 - Meals		\$692.98	\$2,000.00	\$1,307.02	34.65%
545502 - Mileage		\$318.05	\$2,000.00	\$1,681.95	15.90%
545505 - Hotel		\$0.00	\$500.00	\$500.00	0.00%
546610 - Education and training		\$625.00	\$2,000.00	\$1,375.00	31.25%
546635 - Subscriptions		\$307.19	\$228.00	(\$79.19)	134.73%
548211 - Poll workers		\$69,224.50	\$220,000.00	\$150,775.50	31.47%
548400 - Miscellaneous		\$0.00	\$504.00	\$504.00	0.00%
548401 - Employee appreciation		\$98.58	\$250.00	\$151.42	39.43%
551010 - Office supplies		\$91.17	\$1,000.00	\$908.83	9.12%
554403 - Repair and maint supplies		\$0.00	\$7,500.00	\$7,500.00	0.00%
554445 - Uniforms		\$0.00	\$500.00	\$500.00	0.00%
554475 - Election supplies		\$1,593.58	\$40,000.00	\$38,406.42	3.98%



FISCAL YEAR 2024 | 2nd QUARTER

\$0.00

\$500.00



554490 - Misc supplies	\$0.00	\$500.00	\$500.00	0.00%
554498 - Election ballots	\$300.00	\$15,000.00	\$14,700.00	2.00%
577100 - Computer equipment	\$11,700.30	\$14,269.00	\$2,568.70	82.00%
577121 - Office furniture	\$730.00	\$3,600.00	\$2,870.00	20.28%
684221 - Computer/networks/software	\$0.00	\$300,000.00	\$300,000.00	0.00%
TOTAL TOTAL	\$213,360.90	\$861,624.00	\$648,263.10	24.76%
104 DISTRICT COURT				
521102 - UA's	\$10,683.06	\$40,000.00	\$29,316.94	26.71%
521114 - Psycho/sexual evaluations	\$11,163.65	\$30,000.00	\$18,836.35	37.21%
521116 - Domestic battery evaluations	\$0.00	\$7,000.00	\$7,000.00	0.00%
521120 - Misc professional services	\$2,350.84	\$42,000.00	\$39,649.16	5.60%
521123 - Capital crimes expenses	\$0.00	\$10,000.00	\$10,000.00	0.00%
521157 - Mediation services	\$1,087.50	\$6,120.00	\$5,032.50	17.77%
521185 - DocuSign	\$0.00	\$3,500.00	\$3,500.00	0.00%
521190 - Guardian ad litem	\$5,106.37	\$8,500.00	\$3,393.63	60.07%
521201 - Family counseling	\$5,230.00	\$15,000.00	\$9,770.00	34.87%
521205 - Electronic monitoring	\$9,521.00	\$24,996.00	\$15,475.00	38.09%
521206 - Group counseling	\$1,320.00	\$18,000.00	\$16,680.00	7.33%
521209 - Sex offender group counseling	\$250.00	\$15,000.00	\$14,750.00	1.67%
521301 - Contract workers comp	\$134.19	\$500.00	\$365.81	26.84%
522220 - Mentors	\$1,878.75	\$12,000.00	\$10,121.25	15.66%
522225 - Community incentive, re-entry & mental health prog	\$74,606.10	\$225,000.00	\$150,393.90	33.16%
522301 - Document shredding	\$1,461.00	\$4,455.00	\$2,994.00	32.79%
533301 - Service contracts	\$11,900.00	\$15,004.00	\$3,104.00	79.31%
533310 - Copiers contract	\$7,192.02	\$18,000.00	\$10,807.98	39.96%
542203 - Cellular phone	\$11,413.42	\$33,504.00	\$22,090.58	34.07%
542220 - Radio equipment	\$0.00	\$3,000.00	\$3,000.00	0.00%
543305 - Postage	\$31,889.77	\$60,700.00	\$28,810.23	52.54%
544401 - Printing	\$162.27	\$504.00	\$341.73	32.20%
545501 - Meals	\$3,039.64	\$6,804.00	\$3,764.36	44.67%
545502 - Mileage	\$220.83	\$35.00	(\$185.83)	630.94%
545503 - Taxi	\$0.00	\$300.00	\$300.00	0.00%
545504 - Parking	\$319.35	\$226.00	(\$93.35)	141.31%
545505 - Hotel	\$1,107.87	\$9,125.00	\$8,017.13	12.14%
545507 - Air fare	\$4,437.00	\$7,200.00	\$2,763.00	61.63%
545508 - Car rental	\$308.10	\$0.00	(\$308.10)	0.00%
545511 - Jury Meals	\$3,263.34	\$7,500.00	\$4,236.66	43.51%
546609 - Court training	\$0.00	\$2,004.00	\$2,004.00	0.00%
546610 - Education and training	\$8,583.00	\$15,604.00	\$7,021.00	55.01%
546620 - Association dues	\$3,319.00	\$4,396.00	\$1,077.00	75.50%
546635 - Subscriptions	\$594.02	\$400.00	(\$194.02)	148.51%
546640 - Registration	\$495.00	\$850.00	\$355.00	58.24%
548010 - Jury fees	\$24,545.79	\$100,000.00	\$75,454.21	24.55%
548012 - Interpreter fees	\$39,199.11	\$90,000.00	\$50,800.89	43.55%
548013 - Transcript fees	\$5,879.15	\$0.00	(\$5,879.15)	0.00%
548030 - Interpreter Fees - Adams	\$266.00	\$2,000.00	\$1,734.00	13.30%



The District Court is

FISCAL YEAR 2024 | 2nd QUARTER

	Report Run Date: 4/23/2024 7.12	TZ MIVI			WALL STATE
548031 - Interpreter Fees - Gem	\$3,25	0.28	\$8,904.00	\$5,653.72	36.50%
548032 - Interpreter Fees - Owyhee	\$6,91	7.64	\$15,000.00	\$8,082.36	46.12%
548033 - Interpreter Fees - Payette	\$6,01	7.70	\$18,000.00	\$11,982.30	33.43%
548034 - Interpreter Fees - Washington	\$2,22	7.80	\$8,904.00	\$6,676.20	25.02%
548400 - Miscellaneous	\$12	7.29	\$1,000.00	\$872.71	12.73%
548401 - Employee appreciation	\$45	2.02	\$2,200.00	\$1,747.98	20.55%
548412 - Employee wellness	\$10	0.30	\$1,200.00	\$1,099.70	8.36%
548432 - Restorative justice	\$65	0.00	\$10,000.00	\$9,350.00	6.50%
548447 - OPTUM	\$4	9.87	\$3,000.00	\$2,950.13	1.66%
548460 - Juv-detention	Ş	0.00	\$15,000.00	\$15,000.00	0.00%
551010 - Office supplies	\$9,80	4.82	\$34,504.00	\$24,699.18	28.42%
552210 - Idaho code	\$2,59	1.27	\$5,000.00	\$2,408.73	51.83%
552220 - Other law books	Ş	0.00	\$4,200.00	\$4,200.00	0.00%
552221 - West law	\$16,46	6.48	\$15,800.00	(\$666.48)	104.22%
553325 - ARCON supplies	Ş	0.00	\$996.00	\$996.00	0.00%
554445 - Uniforms	\$1,68	7.99	\$8,000.00	\$6,312.01	21.10%
554446 - Protective gear	\$6,12	0.44	\$3,504.00	(\$2,616.44)	174.67%
554465 - Ammunition	\$4,13	5.43	\$5,004.00	\$868.57	82.64%
577100 - Computer equipment	Ş	0.00	\$22,504.00	\$22,504.00	0.00%
577110 - Software	\$48	4.84	\$1,000.00	\$515.16	48.48%
577120 - Small office equipment	\$1,53	8.24	\$1,375.00	(\$163.24)	111.87%
577121 - Office furniture	\$98	5.17	\$11,000.00	\$10,014.83	8.96%
680421 - Computer/networks/software	Ş	0.00	\$7,713.00	\$7,713.00	0.00%
					
	TOTAL \$346,53	4.72	\$1,043,035.00	\$696,500.28	33.22%
124 CONSOLIDATED ELECTIONS	TOTAL \$346,53	4.72	\$1,043,035.00	\$696,500.28	33.22%
124 CONSOLIDATED ELECTIONS 521120 - Misc professional services		4.72 0.00	\$1,043,035.00 \$7,500.00	\$696,500.28 \$7,500.00	33.22% 0.00%
		0.00			
521120 - Misc professional services	\$ \$1,08	0.00	\$7,500.00	\$7,500.00	0.00%
521120 - Misc professional services 522205 - Election worker	\$1,08 \$2,08 \$2,08	0.00 3.41	\$7,500.00 \$9,000.00	\$7,500.00 \$7,916.59	0.00% 12.04%
521120 - Misc professional services 522205 - Election worker 522208 - Accessibility	\$1,08 \$1,08 \$	0.00 3.41 0.00	\$7,500.00 \$9,000.00 \$5,000.00	\$7,500.00 \$7,916.59 \$5,000.00	0.00% 12.04% 0.00%
521120 - Misc professional services 522205 - Election worker 522208 - Accessibility 522301 - Document shredding	\$1,08 \$ \$ \$	0.00 3.41 0.00 0.00	\$7,500.00 \$9,000.00 \$5,000.00 \$275.00	\$7,500.00 \$7,916.59 \$5,000.00 \$275.00	0.00% 12.04% 0.00% 0.00%
521120 - Misc professional services 522205 - Election worker 522208 - Accessibility 522301 - Document shredding 533301 - Service contracts	\$1,08 \$1,08 \$ \$	0.00 3.41 0.00 0.00 0.00	\$7,500.00 \$9,000.00 \$5,000.00 \$275.00 \$0.00	\$7,500.00 \$7,916.59 \$5,000.00 \$275.00 \$0.00	0.00% 12.04% 0.00% 0.00% 0.00%
521120 - Misc professional services 522205 - Election worker 522208 - Accessibility 522301 - Document shredding 533301 - Service contracts 533307 - Misc maintenance services	\$1,08 \$1,08 \$ \$	0.00 3.41 0.00 0.00 0.00 0.00 0.00	\$7,500.00 \$9,000.00 \$5,000.00 \$275.00 \$0.00 \$400.00	\$7,500.00 \$7,916.59 \$5,000.00 \$275.00 \$0.00 \$400.00	0.00% 12.04% 0.00% 0.00% 0.00%
521120 - Misc professional services 522205 - Election worker 522208 - Accessibility 522301 - Document shredding 533301 - Service contracts 533307 - Misc maintenance services 533310 - Copiers contract	\$1,08 \$ \$ \$ \$ \$	0.00 3.41 0.00 0.00 0.00 0.00 0.00 0.28 2.50	\$7,500.00 \$9,000.00 \$5,000.00 \$275.00 \$0.00 \$400.00 \$2,000.00	\$7,500.00 \$7,916.59 \$5,000.00 \$275.00 \$0.00 \$400.00 \$1,239.72	0.00% 12.04% 0.00% 0.00% 0.00% 0.00% 38.01%
521120 - Misc professional services 522205 - Election worker 522208 - Accessibility 522301 - Document shredding 533301 - Service contracts 533307 - Misc maintenance services 533310 - Copiers contract 534403 - Polling place	\$1,08 \$1,08 \$ \$ \$ \$76 \$3,26	0.00 3.41 0.00 0.00 0.00 0.00 0.00 0.28 2.50	\$7,500.00 \$9,000.00 \$5,000.00 \$275.00 \$0.00 \$400.00 \$2,000.00 \$2,500.00	\$7,500.00 \$7,916.59 \$5,000.00 \$275.00 \$0.00 \$400.00 \$1,239.72 (\$762.50)	0.00% 12.04% 0.00% 0.00% 0.00% 0.00% 38.01% 130.50%
521120 - Misc professional services 522205 - Election worker 522208 - Accessibility 522301 - Document shredding 533301 - Service contracts 533307 - Misc maintenance services 533310 - Copiers contract 534403 - Polling place 534409 - Delivery	\$1,08 \$1,08 \$ \$ \$ \$76 \$3,26 \$4,04 \$2,40	0.00 3.41 0.00 0.00 0.00 0.00 0.00 0.28 2.50	\$7,500.00 \$9,000.00 \$5,000.00 \$275.00 \$0.00 \$400.00 \$2,000.00 \$2,500.00 \$23,500.00	\$7,500.00 \$7,916.59 \$5,000.00 \$275.00 \$0.00 \$400.00 \$1,239.72 (\$762.50) \$19,458.01	0.00% 12.04% 0.00% 0.00% 0.00% 0.00% 38.01% 130.50% 17.20%
521120 - Misc professional services 522205 - Election worker 522208 - Accessibility 522301 - Document shredding 533301 - Service contracts 533307 - Misc maintenance services 533310 - Copiers contract 534403 - Polling place 534409 - Delivery 542203 - Cellular phone	\$1,08 \$1,08 \$ \$ \$ \$76 \$3,26 \$4,04 \$2,40 \$99	0.00 3.41 0.00 0.00 0.00 0.00 0.28 2.50 1.99 6.80	\$7,500.00 \$9,000.00 \$5,000.00 \$275.00 \$0.00 \$400.00 \$2,000.00 \$2,500.00 \$3,500.00	\$7,500.00 \$7,916.59 \$5,000.00 \$275.00 \$0.00 \$400.00 \$1,239.72 (\$762.50) \$19,458.01 \$593.20	0.00% 12.04% 0.00% 0.00% 0.00% 0.00% 38.01% 130.50% 17.20% 80.23%
521120 - Misc professional services 522205 - Election worker 522208 - Accessibility 522301 - Document shredding 533301 - Service contracts 533307 - Misc maintenance services 533310 - Copiers contract 534403 - Polling place 534409 - Delivery 542203 - Cellular phone 543301 - Advertising	\$1,08 \$1,08 \$ \$ \$ \$76 \$3,26 \$4,04 \$2,40 \$99 \$46	0.00 3.41 0.00 0.00 0.00 0.00 0.28 2.50 1.99 6.80 0.70	\$7,500.00 \$9,000.00 \$5,000.00 \$275.00 \$0.00 \$400.00 \$2,000.00 \$2,500.00 \$3,000.00 \$5,000.00	\$7,500.00 \$7,916.59 \$5,000.00 \$275.00 \$0.00 \$400.00 \$1,239.72 (\$762.50) \$19,458.01 \$593.20 \$4,009.30	0.00% 12.04% 0.00% 0.00% 0.00% 38.01% 130.50% 17.20% 80.23% 19.81%
521120 - Misc professional services 522205 - Election worker 522208 - Accessibility 522301 - Document shredding 533301 - Service contracts 533307 - Misc maintenance services 533310 - Copiers contract 534403 - Polling place 534409 - Delivery 542203 - Cellular phone 543301 - Advertising 543305 - Postage	\$1,08 \$1,08 \$ \$ \$ \$76 \$3,26 \$4,02 \$2,40 \$99 \$46 \$69	0.00 3.41 0.00 0.00 0.00 0.00 0.28 2.50 1.99 6.80 0.70	\$7,500.00 \$9,000.00 \$5,000.00 \$275.00 \$0.00 \$400.00 \$2,000.00 \$2,500.00 \$3,000.00 \$5,000.00 \$47,150.00	\$7,500.00 \$7,916.59 \$5,000.00 \$275.00 \$0.00 \$400.00 \$1,239.72 (\$762.50) \$19,458.01 \$593.20 \$4,009.30 \$46,680.43	0.00% 12.04% 0.00% 0.00% 0.00% 38.01% 130.50% 17.20% 80.23% 19.81% 1.00%
521120 - Misc professional services 522205 - Election worker 522208 - Accessibility 522301 - Document shredding 533301 - Service contracts 533307 - Misc maintenance services 533310 - Copiers contract 534403 - Polling place 534409 - Delivery 542203 - Cellular phone 543301 - Advertising 543305 - Postage 545501 - Meals	\$1,08 \$1,08 \$ \$ \$ \$76 \$3,26 \$4,02 \$2,40 \$99 \$46 \$65 \$16	0.00 3.41 0.00 0.00 0.00 0.00 0.28 2.50 1.99 6.80 0.70 9.57 2.98	\$7,500.00 \$9,000.00 \$5,000.00 \$275.00 \$0.00 \$400.00 \$2,000.00 \$2,500.00 \$3,000.00 \$5,000.00 \$47,150.00 \$2,000.00	\$7,500.00 \$7,916.59 \$5,000.00 \$275.00 \$0.00 \$400.00 \$1,239.72 (\$762.50) \$19,458.01 \$593.20 \$4,009.30 \$46,680.43 \$1,307.02	0.00% 12.04% 0.00% 0.00% 0.00% 38.01% 130.50% 17.20% 80.23% 19.81% 1.00% 34.65%
521120 - Misc professional services 522205 - Election worker 522208 - Accessibility 522301 - Document shredding 533301 - Service contracts 533307 - Misc maintenance services 533310 - Copiers contract 534403 - Polling place 534409 - Delivery 542203 - Cellular phone 543301 - Advertising 543305 - Postage 545501 - Meals 545502 - Mileage	\$1,08 \$1,08 \$ \$ \$ \$76 \$3,26 \$4,04 \$2,40 \$99 \$46 \$69 \$16	0.00 3.41 0.00 0.00 0.00 0.00 0.28 2.50 1.99 6.80 0.70 9.57 2.98	\$7,500.00 \$9,000.00 \$5,000.00 \$275.00 \$0.00 \$400.00 \$2,000.00 \$2,500.00 \$3,000.00 \$5,000.00 \$47,150.00 \$2,000.00 \$2,000.00	\$7,500.00 \$7,916.59 \$5,000.00 \$275.00 \$0.00 \$400.00 \$1,239.72 (\$762.50) \$19,458.01 \$593.20 \$4,009.30 \$46,680.43 \$1,307.02 \$1,832.58	0.00% 12.04% 0.00% 0.00% 0.00% 38.01% 130.50% 17.20% 80.23% 19.81% 1.00% 34.65% 8.37%
521120 - Misc professional services 522205 - Election worker 522208 - Accessibility 522301 - Document shredding 533301 - Service contracts 533307 - Misc maintenance services 533310 - Copiers contract 534403 - Polling place 534409 - Delivery 542203 - Cellular phone 543301 - Advertising 543305 - Postage 545501 - Meals 545502 - Mileage	\$1,08 \$1,08 \$ \$ \$ \$76 \$3,26 \$4,02 \$2,40 \$99 \$46 \$69 \$16	0.00 3.41 0.00 0.00 0.00 0.00 0.28 2.50 1.99 6.80 0.70 9.57 2.98 7.42 0.00	\$7,500.00 \$9,000.00 \$5,000.00 \$275.00 \$0.00 \$400.00 \$2,000.00 \$2,500.00 \$3,000.00 \$5,000.00 \$2,000.00 \$2,000.00 \$2,000.00 \$2,000.00	\$7,500.00 \$7,916.59 \$5,000.00 \$275.00 \$0.00 \$400.00 \$1,239.72 (\$762.50) \$19,458.01 \$593.20 \$4,009.30 \$46,680.43 \$1,307.02 \$1,832.58 \$500.00	0.00% 12.04% 0.00% 0.00% 0.00% 38.01% 130.50% 17.20% 80.23% 19.81% 1.00% 34.65% 8.37% 0.00%
521120 - Misc professional services 522205 - Election worker 522208 - Accessibility 522301 - Document shredding 533301 - Service contracts 533307 - Misc maintenance services 533310 - Copiers contract 534403 - Polling place 534409 - Delivery 542203 - Cellular phone 543301 - Advertising 543305 - Postage 545501 - Meals 545502 - Mileage 545505 - Hotel 546610 - Education and training	\$1,08 \$1,08 \$ \$ \$76 \$3,26 \$4,04 \$2,40 \$99 \$46 \$65 \$16	0.00 3.41 0.00 0.00 0.00 0.00 0.28 2.50 1.99 6.80 0.70 9.57 2.98 7.42 0.00 5.00	\$7,500.00 \$9,000.00 \$5,000.00 \$275.00 \$0.00 \$400.00 \$2,000.00 \$2,500.00 \$3,000.00 \$5,000.00 \$2,000.00 \$2,000.00 \$2,000.00 \$2,000.00 \$2,000.00	\$7,500.00 \$7,916.59 \$5,000.00 \$275.00 \$0.00 \$400.00 \$1,239.72 (\$762.50) \$19,458.01 \$593.20 \$4,009.30 \$46,680.43 \$1,307.02 \$1,832.58 \$500.00 \$1,375.00	0.00% 12.04% 0.00% 0.00% 0.00% 38.01% 130.50% 17.20% 80.23% 19.81% 1.00% 34.65% 8.37% 0.00% 31.25%
521120 - Misc professional services 522205 - Election worker 522208 - Accessibility 522301 - Document shredding 533301 - Service contracts 533307 - Misc maintenance services 533310 - Copiers contract 534403 - Polling place 534409 - Delivery 542203 - Cellular phone 543301 - Advertising 543305 - Postage 545501 - Meals 545502 - Mileage 545505 - Hotel 546610 - Education and training	\$1,08 \$1,08 \$ \$ \$ \$76 \$3,26 \$4,04 \$2,40 \$99 \$46 \$65 \$16	0.00 3.41 0.00 0.00 0.00 0.00 0.28 2.50 1.99 6.80 0.70 9.57 2.98 7.42 0.00 5.00 0.00	\$7,500.00 \$9,000.00 \$5,000.00 \$275.00 \$0.00 \$400.00 \$2,000.00 \$2,500.00 \$3,000.00 \$5,000.00 \$2,000.00 \$2,000.00 \$2,000.00 \$2,000.00 \$2,000.00 \$2,000.00 \$2,000.00	\$7,500.00 \$7,916.59 \$5,000.00 \$275.00 \$0.00 \$400.00 \$1,239.72 (\$762.50) \$19,458.01 \$593.20 \$4,009.30 \$46,680.43 \$1,307.02 \$1,832.58 \$500.00 \$1,375.00 \$228.00	0.00% 12.04% 0.00% 0.00% 0.00% 38.01% 130.50% 17.20% 80.23% 19.81% 1.00% 34.65% 8.37% 0.00% 31.25% 0.00%
521120 - Misc professional services 522205 - Election worker 522208 - Accessibility 522301 - Document shredding 533301 - Service contracts 533307 - Misc maintenance services 533310 - Copiers contract 534403 - Polling place 534409 - Delivery 542203 - Cellular phone 543301 - Advertising 543305 - Postage 545501 - Meals 545502 - Mileage 545505 - Hotel 546610 - Education and training 546635 - Subscriptions 548400 - Miscellaneous	\$1,08 \$1,08 \$ \$ \$76 \$3,26 \$4,02 \$2,40 \$99 \$46 \$65 \$16 \$62	0.00 3.41 0.00 0.00 0.00 0.00 0.28 2.50 1.99 6.80 0.70 9.57 2.98 7.42 0.00 5.00 0.00	\$7,500.00 \$9,000.00 \$5,000.00 \$275.00 \$0.00 \$400.00 \$2,000.00 \$2,500.00 \$3,000.00 \$5,000.00 \$2,000.00 \$2,000.00 \$2,000.00 \$2,000.00 \$2,000.00 \$2,000.00 \$2,000.00 \$2,000.00	\$7,500.00 \$7,916.59 \$5,000.00 \$275.00 \$0.00 \$400.00 \$1,239.72 (\$762.50) \$19,458.01 \$593.20 \$4,009.30 \$46,680.43 \$1,307.02 \$1,832.58 \$500.00 \$1,375.00 \$228.00 \$1,000.00	0.00% 12.04% 0.00% 0.00% 0.00% 38.01% 130.50% 17.20% 80.23% 19.81% 1.00% 34.65% 8.37% 0.00% 31.25% 0.00% 0.00%
521120 - Misc professional services 522205 - Election worker 522208 - Accessibility 522301 - Document shredding 533301 - Service contracts 533307 - Misc maintenance services 533310 - Copiers contract 534403 - Polling place 534409 - Delivery 542203 - Cellular phone 543301 - Advertising 543305 - Postage 545501 - Meals 545502 - Mileage 545505 - Hotel 546610 - Education and training 546635 - Subscriptions 548400 - Miscellaneous 548401 - Employee appreciation	\$1,08 \$1,08 \$ \$ \$76 \$3,26 \$4,04 \$2,40 \$99 \$46 \$69 \$16 \$ \$62 \$46 \$562 \$462 \$562 \$463 \$563 \$563 \$563 \$563 \$563 \$563 \$563 \$5	0.00 3.41 0.00 0.00 0.00 0.00 0.00 0.28 2.50 1.99 6.80 0.70 9.57 2.98 7.42 0.00 5.00 0.00 0.00 8.58	\$7,500.00 \$9,000.00 \$5,000.00 \$275.00 \$0.00 \$440.00 \$2,000.00 \$2,500.00 \$3,000.00 \$5,000.00 \$2,000.00 \$2,000.00 \$2,000.00 \$2,000.00 \$2,000.00 \$2,000.00 \$2,000.00 \$2,000.00 \$2,000.00 \$2,000.00 \$2,000.00 \$2,000.00 \$2,000.00 \$2,000.00 \$2,000.00	\$7,500.00 \$7,916.59 \$5,000.00 \$275.00 \$0.00 \$400.00 \$1,239.72 (\$762.50) \$19,458.01 \$593.20 \$4,009.30 \$46,680.43 \$1,307.02 \$1,832.58 \$500.00 \$1,375.00 \$228.00 \$1,000.00 \$151.42	0.00% 12.04% 0.00% 0.00% 0.00% 0.00% 38.01% 130.50% 17.20% 80.23% 19.81% 1.00% 34.65% 8.37% 0.00% 31.25% 0.00% 0.00% 39.43%





FISCAL YEAR 2024 | 2nd QUARTER

	TOTAL	\$27,114.99	\$191,594.00	\$164,479.01	14.15%
577121 - Office furniture		\$730.00	\$2,121.00	\$1,391.00	34.42%
577100 - Computer equipment		\$9,800.94	\$11,670.00	\$1,869.06	83.98%
554498 - Election ballots		\$300.00	\$15,000.00	\$14,700.00	2.00%
554490 - Misc supplies		\$0.00	\$500.00	\$500.00	0.00%
554475 - Election supplies		\$1,593.64	\$40,000.00	\$38,406.36	3.98%
554445 - Uniforms		\$0.00	\$500.00	\$500.00	0.00%

CORONER	YTD EXPENDED	BUDGET	BALANCE	% EXPENDED
001 CORONER				
521120 - Misc professional services	\$12,150.00	\$30,000.00	\$17,850.00	40.50%
521148 - Autopsy services	\$0.00	\$5,000.00	\$5,000.00	0.00%
533310 - Copiers contract	\$223.05	\$1,000.00	\$776.95	22.31%
542203 - Cellular phone	\$1,124.91	\$4,000.00	\$2,875.09	28.12%
543305 - Postage	\$21.02	\$75.00	\$53.98	28.03%
544401 - Printing	\$0.00	\$200.00	\$200.00	0.00%
546610 - Education and training	\$375.00	\$5,000.00	\$4,625.00	7.50%
546620 - Association dues	\$850.00	\$500.00	(\$350.00)	170.00%
546635 - Subscriptions	\$307.19	\$275.99	(\$31.20)	111.30%
548903 - Coroner conference	\$0.00	\$390.00	\$390.00	0.00%
551010 - Office supplies	\$438.48	\$1,500.00	\$1,061.52	29.23%
554445 - Uniforms	\$47.69	\$1,000.00	\$952.31	4.77%
554490 - Misc supplies	\$0.00	\$3,000.00	\$3,000.00	0.00%
554495 - Morgue supplies	\$2,777.25	\$5,000.00	\$2,222.75	55.55%
577100 - Computer equipment	\$1,476.80	\$1,550.00	\$73.20	95.28%
TOTA	L \$19,791.39	\$58,490.99	\$38,699.60	33.84%

PROSECUTING ATTORNEY	YTD EXPENDED	BUDGET	BALANCE	% EXPENDED
001 PROSECUTING ATTORNEY				
521120 - Misc professional services	\$0.00	\$545,460.00	\$545,460.00	0.00%
521132 - Expert Witness: Witness fee	\$6,566.25	\$20,000.00	\$13,433.75	32.83%
521133 - Expert Witness: airfare	\$0.00	\$10,000.00	\$10,000.00	0.00%
521134 - Expert Witness: hotel	\$0.00	\$2,500.00	\$2,500.00	0.00%
521135 - Expert Witness: Mileage	\$106.12	\$1,500.00	\$1,393.88	7.07%
521136 - Expert Witness: Meals	\$0.00	\$1,000.00	\$1,000.00	0.00%
521175 - Pre-Prosecution Diversion	\$4,604.81	\$0.00	(\$4,604.81)	0.00%
521220 - State v. Dalrymple	\$60,002.14	\$250,000.00	\$189,997.86	24.00%
522212 - Drug screens	\$0.00	\$250.00	\$250.00	0.00%
522301 - Document shredding	\$347.00	\$1,596.00	\$1,249.00	21.74%
533310 - Copiers contract	\$3,428.11	\$7,500.00	\$4,071.89	45.71%
542201 - Telephone	\$266.76	\$1,000.00	\$733.24	26.68%
542203 - Cellular phone	\$13,020.21	\$25,000.00	\$11,979.79	52.08%
543301 - Advertising	\$163.23	\$500.00	\$336.77	32.65%
543305 - Postage	\$4,083.88	\$8,796.00	\$4,712.12	46.43%
545501 - Meals	\$684.10	\$5,000.00	\$4,315.90	13.68%
545503 - Taxi	\$160.21	\$504.00	\$343.79	31.79%





FISCAL YEAR 2024 | 2nd QUARTER

545504 - Parking		\$696.95	\$500.00	(\$196.95)	139.39%
545505 - Hotel		\$1,610.96	\$10,000.00	\$8,389.04	16.11%
545507 - Air fare		\$999.40	\$10,000.00	\$9,000.60	9.99%
546610 - Education and training		\$1,685.00	\$20,000.00	\$18,315.00	8.43%
546620 - Association dues		\$30,877.00	\$38,700.00	\$7,823.00	79.79%
546622 - Bar dues		\$17,550.00	\$20,000.00	\$2,450.00	87.75%
546635 - Subscriptions		\$307.19	\$500.00	\$192.81	61.44%
548011 - Witness fees		\$0.00	\$5,244.00	\$5,244.00	0.00%
548012 - Interpreter fees		\$0.00	\$5,000.00	\$5,000.00	0.00%
548013 - Transcript fees		\$1,019.25	\$5,000.00	\$3,980.75	20.39%
548016 - Lay Witness: Witness fee		\$24.00	\$250.00	\$226.00	9.60%
548017 - Lay Witness: Airfare		\$1,623.54	\$10,000.00	\$8,376.46	16.24%
548018 - Lay Witness: Hotel		\$107.00	\$3,000.00	\$2,893.00	3.57%
548019 - Lay Witness: Mileage		\$442.49	\$3,000.00	\$2,557.51	14.75%
548020 - Lay Witness: Meals		\$351.78	\$3,000.00	\$2,648.22	11.73%
548023 - Priors		\$331.54	\$1,000.00	\$668.46	33.15%
548115 - Investigation fees		\$512.96	\$4,500.00	\$3,987.04	11.40%
548318 - Youth court		\$20,000.00	\$20,000.00	\$0.00	100.00%
548401 - Employee appreciation		\$136.50	\$500.00	\$363.50	27.30%
548407 - Prosecution miscellaneous		\$0.00	\$1,500.00	\$1,500.00	0.00%
548470 - Pa's asset forfeiture account		\$396.75	\$30,000.00	\$29,603.25	1.32%
548475 - Sequential Intercept Model		\$0.00	\$4,350.00	\$4,350.00	0.00%
548501 - Medical records		\$1,218.29	\$10,000.00	\$8,781.71	12.18%
548504 - Bank records		\$0.00	\$250.00	\$250.00	0.00%
548512 - Legal research fees		\$17,890.75	\$57,204.00	\$39,313.25	31.28%
551010 - Office supplies		\$2,418.02	\$5,700.00	\$3,281.98	42.42%
552210 - Idaho code		\$1,372.11	\$5,000.00	\$3,627.89	27.44%
554100 - COVID-19		\$322.72	\$0.00	(\$322.72)	0.00%
554403 - Repair and maint supplies		\$0.00	\$4,000.00	\$4,000.00	0.00%
554443 - Badges		\$2,141.56	\$1,000.00	(\$1,141.56)	214.16%
554445 - Uniforms		\$230.95	\$1,000.00	\$769.05	23.10%
577100 - Computer equipment		\$27,104.52	\$75,000.00	\$47,895.48	36.14%
577110 - Software		\$0.00	\$75,000.00	\$75,000.00	0.00%
577120 - Small office equipment		\$0.00	\$7,500.00	\$7,500.00	0.00%
577121 - Office furniture		\$740.86	\$15,000.00	\$14,259.14	4.94%
	TOTAL	\$225,544.91	\$1,333,304.00	\$1,107,759.09	16.92%
001 NAMPA PROSECUTOR					
542203 - Cellular phone	_	\$1,475.00	\$0.00	(\$1,475.00)	0.00%
	TOTAL	\$1,475.00	\$0.00	(\$1,475.00)	0.00%

SHERIFF	YTD EXPENDED	BUDGET	BALANCE %	EXPENDED
001 EMERGENCY MANAGEMENT		,		_
521120 - Misc professional services	\$50,000.00	\$0.00	(\$50,000.00)	0.00%
542203 - Cellular phone	\$188.66	\$1,500.00	\$1,311.34	12.58%
542220 - Radio equipment	\$163.74	\$21,200.00	\$21,036.26	0.77%
545501 - Meals	\$0.00	\$800.00	\$800.00	0.00%





FISCAL YEAR 2024 | 2nd QUARTER

Report Run Date: 4/25/2024	7:12:12 AM
----------------------------	------------

545505 - Hotel		\$0.00	\$500.00	\$500.00	0.00%
545507 - Air fare		\$0.00	\$500.00	\$500.00	0.00%
546610 - Education and training		\$300.00	\$1,500.00	\$1,200.00	20.00%
546620 - Association dues		\$275.00	\$500.00	\$225.00	55.00%
554490 - Misc supplies		\$18,319.18	\$15,000.00	(\$3,319.18)	122.13%
577100 - Computer equipment		\$0.00	\$56,916.00	\$56,916.00	0.00%
	TOTAL	\$69,246.58	\$98,416.00	\$29,169.42	70.36%
001 JUVENILE CENTER					
521120 - Misc professional services		\$1,790.54	\$5,000.00	\$3,209.46	35.81%
521140 - Hospital services		\$0.00	\$500.00	\$500.00	0.00%
521170 - Inmate Medical Services		\$80,914.80	\$161,700.00	\$80,785.20	50.04%
522301 - Document shredding		\$192.00	\$300.00	\$108.00	64.00%
533301 - Service contracts		\$10,652.00	\$14,000.00	\$3,348.00	76.09%
533307 - Misc maintenance services		\$0.00	\$2,000.00	\$2,000.00	0.00%
533310 - Copiers contract		\$701.03	\$3,000.00	\$2,298.97	23.37%
542203 - Cellular phone		\$3,300.00	\$6,600.00	\$3,300.00	50.00%
542220 - Radio equipment		\$7,802.37	\$8,582.00	\$779.63	90.92%
543305 - Postage		\$283.82	\$500.00	\$216.18	56.76%
543308 - Freight charges		\$91.16	\$0.00	(\$91.16)	0.00%
545501 - Meals		\$3,294.50	\$4,000.00	\$705.50	82.36%
545503 - Taxi		\$0.00	\$500.00	\$500.00	0.00%
545504 - Parking		\$0.00	\$100.00	\$100.00	0.00%
545505 - Hotel		\$0.00	\$5,000.00	\$5,000.00	0.00%
545507 - Air fare		\$3,077.28	\$5,000.00	\$1,922.72	61.55%
545508 - Car rental		\$0.00	\$500.00	\$500.00	0.00%
546610 - Education and training		\$5,479.71	\$6,000.00	\$520.29	91.33%
546620 - Association dues		\$1,180.00	\$2,000.00	\$820.00	59.00%
548400 - Miscellaneous		\$952.55	\$2,500.00	\$1,547.45	38.10%
548401 - Employee appreciation		\$0.00	\$800.00	\$800.00	0.00%
548411 - Risk assessments		\$284.00	\$0.00	(\$284.00)	0.00%
548465 - Cigarette tax		\$6,965.40	\$15,000.00	\$8,034.60	46.44%
551010 - Office supplies		\$569.47	\$2,500.00	\$1,930.53	22.78%
553301 - Food		\$50,242.96	\$95,000.00	\$44,757.04	52.89%
553302 - Non-food items		\$0.00	\$500.00	\$500.00	0.00%
553303 - Inmate supplies		\$5,059.50	\$12,000.00	\$6,940.50	42.16%
553304 - Medical supplies		\$0.00	\$2,500.00	\$2,500.00	0.00%
553305 - Uniforms		\$0.00	\$3,700.00	\$3,700.00	0.00%
554403 - Repair and maint supplies		\$0.00	\$1,000.00	\$1,000.00	0.00%
554410 - Janitorial supplies		\$5,237.59	\$13,000.00	\$7,762.41	40.29%
554490 - Misc supplies		\$284.34	\$1,500.00	\$1,215.66	18.96%
577100 - Computer equipment		\$2,681.91	\$27,204.00	\$24,522.09	9.86%
577120 - Small office equipment		\$0.00	\$1,000.00	\$1,000.00	0.00%
577120 Small office equipment	TOTAL	\$191,036.93	\$403,486.00	\$212,449.07	47.35%
115 MOTOR BOAT LICENSE	TOTAL	¥131,030.33	7 7 03, 7 00.00	7212,773.07	77.33/0
533307 - Misc maintenance services		\$0.00	\$1,500.00	\$1,500.00	0.00%
333307 IVII30 IIIUIIICCIIUIICC 3CI VICC3		70.00	71,300.00	71,300.00	0.007




FISCAL YEAR 2024 | 2nd QUARTER

Report Run Date: 4/25/2024 7:12:12 AM

\$0.00

\$700.00



545505 - Hotel		\$1,917.15	\$1,200.00	(\$717.15)	159.76%
545506 - Gasoline and oil		\$0.00	\$0.00	\$0.00	0.00%
545507 - Air fare		\$0.00	\$0.00	\$0.00	0.00%
546610 - Education and training		\$0.00	\$1,000.00	\$1,000.00	0.00%
551010 - Office supplies		\$0.00	\$200.00	\$200.00	0.00%
554403 - Repair and maint supplies		\$237.24	\$1,000.00	\$762.76	23.72%
554440 - Small tools		\$0.00	\$500.00	\$500.00	0.00%
554445 - Uniforms		\$129.25	\$1,000.00	\$870.75	12.93%
554460 - Training supplies		\$0.00	\$501.00	\$501.00	0.00%
554489 - Boat repair supplies		\$0.00	\$1,000.00	\$1,000.00	0.00%
577100 - Computer equipment		\$0.00	\$2,500.00	\$2,500.00	0.00%
684376 - Misc equipment		\$0.00	\$118,000.00	\$118,000.00	0.00%
	TOTAL	\$2,283.64	\$130,101.00	\$127,817.36	1.76%
116 JUSTICE					
521102 - UA's		\$199.96	\$1,200.00	\$1,000.04	16.66%
521103 - Doctor's		\$74,657.83	\$160,000.00	\$85,342.17	46.66%
521111 - Incentives		\$0.00	\$1,000.00	\$1,000.00	0.00%
521113 - Dui evaluations		\$100.00	\$1,000.00	\$900.00	10.00%
521114 - Psycho/sexual evaluations		\$16,475.00	\$32,000.00	\$15,525.00	51.48%
521116 - Domestic battery evaluations		\$0.00	\$2,000.00	\$2,000.00	0.00%
521120 - Misc professional services		\$6,619.95	\$33,000.00	\$26,380.05	20.06%
521124 - Inmate out of county housing		\$14,911.21	\$50,000.00	\$35,088.79	29.82%
521128 - Conflict counsel		\$228,354.50	\$600,000.00	\$371,645.50	38.06%
521130 - Misc personal services		\$0.00	\$500.00	\$500.00	0.00%
521132 - Expert Witness: Witness fee		\$16,076.59	\$15,000.00	(\$1,076.59)	107.18%
521140 - Hospital services		\$253.66	\$9,996.00	\$9,742.34	2.54%
521170 - Inmate Medical Services		\$1,199,822.22	\$2,420,000.00	\$1,220,177.78	49.58%
521301 - Contract workers comp		\$2,588.03	\$8,894.00	\$6,305.97	29.10%
522212 - Drug screens		\$0.00	\$600.00	\$600.00	0.00%
522301 - Document shredding		\$1,131.00	\$3,520.00	\$2,389.00	32.13%
533301 - Service contracts		\$221,229.61	\$320,326.10	\$99,096.49	69.06%
533307 - Misc maintenance services		\$0.00	\$700.00	\$700.00	0.00%
533310 - Copiers contract		\$15,765.31	\$24,748.00	\$8,982.69	63.70%
534402 - Property rental		\$27,000.00	\$54,000.00	\$27,000.00	50.00%
535501 - Construction contracts		\$0.00	\$16,200.00	\$16,200.00	0.00%
542201 - Telephone		\$4,319.56	\$10,000.00	\$5,680.44	43.20%
542203 - Cellular phone		\$29,993.20	\$76,000.00	\$46,006.80	39.46%
542220 - Radio equipment		\$0.00	\$3,996.00	\$3,996.00	0.00%
543301 - Advertising		\$1,330.20	\$5,204.00	\$3,873.80	25.56%
543305 - Postage		\$11,535.25	\$22,800.00	\$11,264.75	50.59%
543308 - Freight charges		\$201.97	\$3,700.00	\$3,498.03	5.46%
544401 - Printing		\$0.00	\$504.00	\$504.00	0.00%
FAFFO1 Moole				442 204 64	41 700/
545501 - Meals		\$8,797.36	\$21,099.00	\$12,301.64	41.70%
545502 - Mileage		\$8,797.36 \$0.00	\$21,099.00 \$0.00	\$12,301.64 \$0.00	0.00%



The District Court

FISCAL YEAR 2024 | 2nd QUARTER

\smile				
545504 - Parking	\$908.25	\$1,000.00	\$91.75	90.83%
545505 - Hotel	\$17,594.90	\$39,500.00	\$21,905.10	44.54%
545506 - Gasoline and oil	\$263.34	\$0.00	(\$263.34)4	51,532,775,140, 011.00%
545507 - Air fare	\$3,728.75	\$20,000.00	\$16,271.25	18.64%
545508 - Car rental	\$1,291.52	\$2,700.00	\$1,408.48	47.83%
546610 - Education and training	\$25,241.47	\$71,504.00	\$46,262.53	35.30%
546616 - Tuition-swat	\$4,219.00	\$5,004.00	\$785.00	84.31%
546617 - Tuition-cert	\$995.00	\$1,500.00	\$505.00	66.33%
546619 - Tuition-k9	\$0.00	\$3,000.00	\$3,000.00	0.00%
546620 - Association dues	\$9,934.00	\$9,932.00	(\$2.00)	100.02%
546622 - Bar dues	\$13,420.00	\$16,500.00	\$3,080.00	81.33%
546627 - Capital crimes defense	\$100,529.28	\$101,000.00	\$470.72	99.53%
546635 - Subscriptions	\$517.59	\$1,500.00	\$982.41	34.51%
548011 - Witness fees	\$0.00	\$500.00	\$500.00	0.00%
548012 - Interpreter fees	\$3,465.00	\$3,000.00	(\$465.00)	115.50%
548013 - Transcript fees	\$27,835.75	\$60,000.00	\$32,164.25	46.39%
548115 - Investigation fees	\$8,976.38	\$13,996.00	\$5,019.62	64.14%
548116 - Narcotics enforcement	\$4,400.00	\$38,000.00	\$33,600.00	11.58%
548119 - Towing/impound fees	\$677.50	\$2,700.00	\$2,022.50	25.09%
548120 - Extradition	\$31,647.64	\$95,000.00	\$63,352.36	33.31%
548121 - Bomb disposal training & supp	\$0.00	\$2,500.00	\$2,500.00	0.00%
548340 - Banking charges	\$0.00	\$200.00	\$200.00	0.00%
548400 - Miscellaneous	\$516.00	\$2,700.00	\$2,184.00	19.11%
548401 - Employee appreciation	\$1,099.17	\$6,120.00	\$5,020.83	17.96%
548411 - Risk assessments	\$47.00	\$0.00	(\$47.00)	0.00%
548430 - Youth at risk	\$0.00	\$5,000.00	\$5,000.00	0.00%
548501 - Medical records	\$23.94	\$500.00	\$476.06	4.79%
548504 - Bank records	\$0.00	\$500.00	\$500.00	0.00%
548512 - Legal research fees	\$14,316.72	\$43,000.00	\$28,683.28	33.29%
548515 - Indigent defense advancement and		\$0.00	(\$10,627.56)	0.00%
551010 - Office supplies	\$6,305.14	\$23,800.00	\$17,494.86	26.49%
551110 - Copy machine supplies	\$0.00	\$500.00	\$500.00	0.00%
551115 - Risk assessment tools	\$1,038.64	\$4,000.00	\$2,961.36	25.97%
551130 - Computer supplies	\$675.35	\$2,000.00	\$1,324.65	33.77%
552210 - Idaho code	\$0.00	\$500.00	\$500.00	0.00%
552220 - Other law books	\$0.00	\$500.00	\$500.00	0.00%
553301 - Food	\$379,552.67	\$840,000.00	\$460,447.33	45.18%
553302 - Non-food items	\$74.20	\$2,000.00	\$1,925.80	3.71%
553303 - Inmate supplies	\$11,322.15	\$40,500.00	\$29,177.85	27.96%
553304 - Medical supplies	\$940.59	\$2,004.00	\$1,063.41	46.94%
553305 - Uniforms	\$7,106.15	\$24,600.00	\$17,493.85	28.89%
553306 - Bedding	\$21,120.72	\$25,300.00	\$4,179.28	83.48%
553314 - Indigent commissary	\$30,572.41	\$35,004.00	\$4,431.59	87.34%
553323 - Scaap grant correctional expen	\$2,972.00	\$15,000.00	\$12,028.00	19.81%
554110 - Byrne Jag	\$25,620.65	\$16,000.00	(\$9,620.65)	160.13%



Tullior and Records

FISCAL YEAR 2024 | 2nd QUARTER Report Run Date: 4/25/2024 7:12:12 AM

554403 - Repair and maint supplies		\$0.00	\$2,000.00	\$2,000.00	0.00%
554410 - Janitorial supplies		\$32,736.10	\$65,504.00	\$32,767.90	49.98%
554438 - Batteries		\$0.00	\$1,500.00	\$1,500.00	0.00%
554441 - Safety gear		\$1,019.70	\$1,700.00	\$680.30	59.98%
554442 - Surveilance equip supplies		\$1,295.00	\$6,500.00	\$5,205.00	19.92%
554445 - Uniforms		\$35,275.67	\$74,296.00	\$39,020.33	47.48%
554446 - Protective gear		\$9,415.70	\$90,504.00	\$81,088.30	10.40%
554447 - Patrol accessories		\$3,877.47	\$23,500.00	\$19,622.53	16.50%
554448 - Cert supplies		\$897.71	\$3,000.00	\$2,102.29	29.92%
554449 - SWAT supplies		\$1,105.56	\$3,900.00	\$2,794.44	28.35%
554450 - Chemical supplies		\$0.00	\$996.00	\$996.00	0.00%
554452 - Animal control accessories		\$0.00	\$500.00	\$500.00	0.00%
554458 - K-9 supplies		\$5,831.56	\$8,000.00	\$2,168.44	72.89%
554460 - Training supplies		\$38,363.63	\$45,200.00	\$6,836.37	84.88%
554461 - SWAT gun supplies		\$728.39	\$2,000.00	\$1,271.61	36.42%
554465 - Ammunition		\$33,258.37	\$56,004.00	\$22,745.63	59.39%
554466 - SWAT/CERT ammunition		\$6,437.70	\$8,500.00	\$2,062.30	75.74%
554478 - Evidence supplies		\$1,395.85	\$11,000.00	\$9,604.15	12.69%
554479 - Crime lab supplies		\$1,631.79	\$12,000.00	\$10,368.21	13.60%
554480 - Photo supplies		\$0.00	\$1,000.00	\$1,000.00	0.00%
554481 - State issued id's		\$2,619.15	\$9,000.00	\$6,380.85	29.10%
554488 - SILD supplies		\$1,093.60	\$3,000.00	\$1,906.40	36.45%
554490 - Misc supplies		\$684.85	\$7,300.00	\$6,615.15	9.38%
554492 - Less lethal weapons		\$315.93	\$21,800.00	\$21,484.07	1.45%
577100 - Computer equipment		\$54,383.23	\$252,800.00	\$198,416.77	21.51%
577110 - Software		\$45,265.50	\$53,000.00	\$7,734.50	85.41%
577120 - Small office equipment		\$3,251.46	\$15,254.00	\$12,002.54	21.32%
577121 - Office furniture		\$2,757.64	\$4,000.00	\$1,242.36	68.94%
577127 - Guns and rifles		\$4,265.62	\$14,004.00	\$9,738.38	30.46%
577129 - Small kitchen equipment		\$0.00	\$5,000.00	\$5,000.00	0.00%
577135 - Police dogs		\$0.00	\$5,000.00	\$5,000.00	0.00%
577138 - Communications equipment		\$2,339.57	\$28,000.00	\$25,660.43	8.36%
680340 - Other improvements		\$0.00	\$1,500.00	\$1,500.00	0.00%
680413 - Police dogs		\$0.00	\$13,000.00	\$13,000.00	0.00%
680421 - Computer/networks/software		\$0.00	\$14,000.00	\$14,000.00	0.00%
682270 - Capital construction contracts		\$43,915.00	\$40,000.00	(\$3,915.00)	109.79%
684220 - Office equipment		\$0.00	\$15,750.00	\$15,750.00	0.00%
684221 - Computer/networks/software		\$123,577.37	\$210,000.00	\$86,422.63	58.85%
684250 - Communications equipment		\$41,703.51	\$24,957.00	(\$16,746.51)	167.10%
	TOTAL	\$3,150,575.52	\$6,632,020.10	\$3,481,444.58	47.51%
118 EMERGENCY COMMUNICATIONS					
521120 - Misc professional services		\$6,261.37	\$25,000.00	\$18,738.63	25.05%
533301 - Service contracts		\$459,007.70	\$639,996.00	\$180,988.30	71.72%
533307 - Misc maintenance services		\$4,801.81	\$12,500.00	\$7,698.19	38.41%
542201 - Telephone		\$57,310.73	\$160,000.00	\$102,689.27	35.82%
542203 - Cellular phone		\$28,077.74	\$80,000.00	\$51,922.26	35.10%

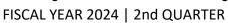




FISCAL YEAR 2024 | 2nd QUARTER

	Report Ruil Date. 4/	23/2024 /.12.12 AIVI			
543308 - Freight charges		\$0.00	\$200.00	\$200.00	0.00%
545501 - Meals		\$0.00	\$1,000.00	\$1,000.00	0.00%
545503 - Taxi		\$0.00	\$250.00	\$250.00	0.00%
545504 - Parking		\$0.00	\$250.00	\$250.00	0.00%
545505 - Hotel		\$0.00	\$1,200.00	\$1,200.00	0.00%
545506 - Gasoline and oil		\$0.00	\$500.00	\$500.00	0.00%
545507 - Air fare		\$0.00	\$1,000.00	\$1,000.00	0.00%
545508 - Car rental		\$0.00	\$500.00	\$500.00	0.00%
546610 - Education and training		\$17,493.00	\$21,624.00	\$4,131.00	80.90%
551010 - Office supplies		\$138.61	\$500.00	\$361.39	27.72%
554490 - Misc supplies		\$6.97	\$500.00	\$493.03	1.39%
577100 - Computer equipment		\$0.00	\$5,000.00	\$5,000.00	0.00%
577110 - Software		\$0.00	\$5,000.00	\$5,000.00	0.00%
577120 - Small office equipment		\$429.29	\$2,000.00	\$1,570.71	21.46%
577121 - Office furniture		\$0.00	\$500.00	\$500.00	0.00%
577138 - Communications equipment		\$2,451.55	\$15,000.00	\$12,548.45	16.34%
684240 - Computer equipment		\$77,449.38	\$68,292.00	(\$9,157.38)	113.41%
	TOTAL	\$653,428.15	\$1,040,812.00	\$387,383.85	62.78%
125 CANYON COUNTY DISPATCH					
542201 - Telephone		\$5,894.49	\$13,500.00	\$7,605.51	43.66%
542203 - Cellular phone		\$549.86	\$2,000.00	\$1,450.14	27.49%
545501 - Meals		\$0.00	\$1,000.00	\$1,000.00	0.00%
545503 - Taxi		\$0.00	\$500.00	\$500.00	0.00%
545505 - Hotel		\$0.00	\$2,000.00	\$2,000.00	0.00%
545507 - Air fare		\$3,240.42	\$4,000.00	\$759.58	81.01%
546610 - Education and training		\$1,988.40	\$10,000.00	\$8,011.60	19.88%
546620 - Association dues		\$375.00	\$500.00	\$125.00	75.00%
551010 - Office supplies		\$65.90	\$1,000.00	\$934.10	6.59%
554485 - Communication supplies		\$0.00	\$3,000.00	\$3,000.00	0.00%
577110 - Software		\$0.00	\$0.00	\$0.00	0.00%
	TOTAL	\$12,114.07	\$37,500.00	\$25,385.93	32.30%
TREASURER		YTD EXPENDED	BUDGET	RALANCE	% EXPENDED
001 TREASURER		TID EXILINDED	DODGET	DALAITEL	70 EXT ENDED
521120 - Misc professional services		\$84,151.32	\$100,000.00	\$15,848.68	84.15%
521139 - Tax deed expenditures		\$264.43	\$45,000.00	\$44,735.57	0.59%
522301 - Document shredding		\$24.00	\$204.00	\$180.00	11.76%
533301 - Service contracts		\$0.00	\$51,000.00	\$51,000.00	0.00%
533310 - Copiers contract		\$504.61	\$1,000.00	\$495.39	50.46%
543301 - Advertising		\$0.00	\$500.00	\$500.00	0.00%
543305 - Postage		\$1,283.52	\$3,500.00	\$2,216.48	36.67%
545501 - Meals		\$102.00	\$804.00	\$702.00	12.69%
545503 - Taxi		\$0.00	\$100.00	\$100.00	0.00%
545504 - Parking		\$66.00	\$200.00	\$134.00	33.00%
545505 - Hotel		\$477.00	\$3,000.00	\$2,523.00	15.90%
545507 - Air fare		\$0.00	\$3,000.00	\$3,000.00	0.00%
		•	• •	. ,	·







	TOTAL	\$100,525.02	\$259,412.00	\$158,886.98	38.75%
577120 - Small office equipment		\$0.00	\$2,004.00	\$2,004.00	0.00%
577100 - Computer equipment		\$0.00	\$8,900.00	\$8,900.00	0.00%
551010 - Office supplies		\$375.50	\$3,500.00	\$3,124.50	10.73%
548902 - Public Administrator		\$0.00	\$2,000.00	\$2,000.00	0.00%
548340 - Banking charges		\$2,779.50	\$5,000.00	\$2,220.50	55.59%
548330 - Armored car		\$9,088.96	\$24,000.00	\$14,911.04	37.87%
548012 - Interpreter fees		\$0.00	\$300.00	\$300.00	0.00%
546635 - Subscriptions		\$748.18	\$1,200.00	\$451.82	62.35%
546620 - Association dues		\$250.00	\$700.00	\$450.00	35.71%
546610 - Education and training		\$410.00	\$3,500.00	\$3,090.00	11.71%